

THE SOUTH AUSTRALIAN

GOVERNMENT GAZETTE

www.governmentgazette.sa.gov.au

PUBLISHED BY AUTHORITY

ALL PUBLIC ACTS appearing in this GAZETTE are to be considered official, and obeyed as such

ADELAIDE, THURSDAY, 4 JUNE 2009

	Page
Acts Assented To	2266
Appointments, Resignations, Etc.	
Aquaculture (Zones—Lower Eyre Peninsula No. 2)	
Amendment Notice 2009	2365
Authorised Betting Operations Act 2000-Notice	2266
Building Work Contractors Act 1995-Notice	
Consumer and Business Affairs, Office of-Notice	
Corporations and District Councils-Notices	2377
Crown Lands Act 1929—Notices	
Disability SA—Notice	
Dog Fence Act 1946—Notice	2268
Environment Protection Act 1993-Notices	2269
ETSA Utilities—Notice	2273
Fisheries Management Act 2007-Notices	2282
Geographical Names Act 1991—CORRIGENDUM	2283
Health Care Act 2008—Notices	2284
Housing Improvement Act 1940-Notices	2331
Libraries Board of South Australia-Notice	2332
Liquor Licensing Act 1997—Notices	2338
National Electricity Law—Notice	

CONTENTS

	Page
Offshore Petroleum and Greenhouse Gas Storage	
Act 2006—Notice	2340
Passenger Transport Act 1994—Notice	
Petroleum Act 2000—Notices	
Police Service Fees and Charges-Notice	2347
Proclamations	
Public Trustee Office-Administration of Estates	2379
Rail Safety Act 2007-Notice	2349
•	
REGULATIONS	
Mental Health Act 1993 (No. 71 of 2009)	2371
Dental Practice Act 2001 (No. 72 of 2009)	2373
Residential Tenancies Act 1995-Notice	
Retention of Titles	2266
Roads (Opening and Closing) Act 1991-Notice	2349
Sewerage Act 1929—Notices	2349
Transport, Department of-Notice to Mariners	2352
Waterworks Act 1932-Notices	
Workers Rehabilitation and Compensation Act 1986-	
Notice	2357

GOVERNMENT GAZETTE NOTICES

ALL poundkeepers' and private advertisements forwarded for publication in the South Australian Government Gazette must be PAID FOR PRIOR TO INSERTION; and all notices, from whatever source, should be legibly written on one side of the paper only and sent to Government Publishing SA so as to be received no later than 4 p.m. on the Tuesday preceding the day of publication. Phone 8207 1045 or Fax 8207 1040. E-mail: governmentgazette@dpc.sa.gov.au. Send as attachments in Word format and please confirm your transmission with a faxed copy of your document, including the date the notice is to be published and to whom the notice will be charged. The Government Gazette is available online at: www.governmentgazette.sa.gov.au

Department of the Premier and Cabinet Adelaide, 4 June 2009

HIS Excellency the Governor directs it to be notified for general information that he has in the name and on behalf of Her Majesty The Queen, this day assented to the undermentioned Acts passed by the Legislative Council and House of Assembly in Parliament assembled, viz .:

No. 19 of 2009-Statutes Amendment (Energy Efficiency Shortfalls) Act 2009. An Act to amend the Electricity Act 1996 and the Gas Act 1997.

No. 20 of 2009-Crown Land Management Act 2009. An Act to make provision for the disposal, management and conservation of Crown land; to make related amendments to certain other Acts; to repeal the Crown Lands Act 1929, the Discharged Soldiers Settlement Act 1934, the Irrigation (Land Tenure) Act 1930, the Marginal Lands Act 1940, the Monarto Legislation Repeal Act 1980, the Port Pirie Laboratory Site Act 1922 and the War Service Land Settlement Agreement Act 1945; and for other purposes.

No. 21 of 2009—Maritime Services (Access) (Miscellaneous) Amendment Act 2009. An Act to amend the Maritime Services (Access) Act 2000.

No. 22 of 2009-Payroll Tax Act 2009. An Act to re-enact and modernise the law relating to payroll tax, to harmonise payroll tax law with other States, to repeal the Pay-roll Tax Act 1971 and for other purposes.

No. 23 of 2009-Petroleum Products Subsidy Act Repeal Act 2009. An Act to repeal the Petroleum Products Subsidy Act 1965.

No. 24 of 2009-Stamp Duties (Tax Reform) Amendment Act 2009. An Act to amend the Stamp Duties Act 1923 and to make related amendments to the Statutes Amendment (Budget 2005) Act 2005.

No. 25 of 2009-Supply Act 2009. An Act for the appropriation of money from the Consolidated Account for the financial year ending on 30 June 2010.

By command.

MICHAEL O'BRIEN, for Premier

Department of the Premier and Cabinet Adelaide, 4 June 2009

HIS Excellency the Governor in Executive Council has been pleased to appoint the undermentioned to the Dental Board of South Australia, pursuant to the provisions of the Dental Practice Act 2001:

Member: (from 4 June 2009 until 3 June 2012) Josephine Bradley

Deputy Member: (from 4 June 2009 until 3 June 2012)

Rachel Lesley Arnott (Deputy to Bradley)

By command,

MICHAEL O'BRIEN, for Premier

HEAC-2009-00013

MAFF09/017CS

DPC06/0875

Department of the Premier and Cabinet Adelaide, 4 June 2009

HIS Excellency the Governor in Executive Council has been pleased to appoint the Honourable Jay Wilson Weatherill, MP, Minister for Environment and Conservation, Minister for Early Childhood Development, Minister for Aboriginal Affairs and Reconciliation and Minister Assisting the Premier in Cabinet Business and Public Sector Management to be also Acting Minister for Agriculture, Food and Fisheries, Acting Minister for Industrial Relations, Acting Minister for Forests and Acting Minister for Regional Development for the period from 6 July 2009 to 12 July 2009 inclusive, during the absence of the Honourable Paul Caica, MP.

By command,

MICHAEL O'BRIEN, for Premier

Department of the Premier and Cabinet Adelaide, 4 June 2009

HIS Excellency the Governor in Executive Council has been pleased to appoint the people listed as Justices of the Peace for South Australia for a period of ten years commencing from 4 June 2009 and expiring on 3 June 2019, pursuant to Section 4 of the Justices of the Peace Act 2005:

Hugh Wavne Beil Marilyn Kay Burnett Rachel Jane Chilcott Royce Christopher Davey Patricia Ann Dow Susan Marian Downing Nick Kalaitzis Barbara Joy Keller Christopher James Knott Lynette Ellen McArthur Helen Mary Martin Carmel Mercedes Parsons Julie Irene Read Helen Lauren Rhae James Barry Smith Jeffrey Francis Trahair Yilma Abebe Woldgabreal

By command,

MICHAEL O'BRIEN, for Premier

09/031CS

Department of the Premier and Cabinet Adelaide, 4 June 2009

HIS Excellency the Governor in Executive Council has been pleased to appoint the undermentioned to the South Australian Multicultural and Ethnic Affairs Commission, pursuant to the provisions of the South Australian Multicultural and Ethnic Affairs Commission Act 1980:

Member: (from 4 June 2009 until 3 June 2011) Swee Ming Dieu

By command,

MICHAEL O'BRIEN, for Premier

AG00082/07CS

Department of the Premier and Cabinet Adelaide, 27 May 2009

HIS Excellency the Governor directs it to be notified that he has been pleased to approve retention of the title Honourable by:

The Honourable Sandra Kanck.

By command,

MIKE RANN, Premier

Department of the Premier and Cabinet Adelaide, 27 May 2009

HIS Excellency the Governor directs it to be notified that he has been pleased to approve retention of the title Honourable by:

The Honourable Rory McEwen MP.

By command,

MIKE RANN, Premier

AUTHORISED BETTING OPERATIONS ACT 2000

Section 4(1)(b)

Notice of Approval of Contingencies

NO. 2 OF 2009

INDEPENDENT GAMBLING AUTHORITY, by this notice, approves contingencies relating to sporting or other events within Australia:

1. Citation

This notice may be cited as the Approved Contingencies (Marree Picnic Races-Galloping) Notice 2009.

2. Approval

- The contingencies listed in the table are approved in respect of fixed odds betting by licensed bookmakers.
- (2) This approval is subject to the provisions of the Authorised Betting Operations Act 2000, the Bookmakers Licensing Rules 2000, any other rules made under section 62 of the Act, and the conditions to which a licence or permit are subject.
- (3) This approval of contingencies may be amended or revoked by further notice.

3. Definitions

In this Notice-

'Event'-

- (a) means a race on the flat for horses where each animal is ridden by a person;
- (b) includes, in relation to an event mentioned in paragraph (a) for which there were more accepters than places, a division of that event offering the same prize as the event;
- 'place' means the contingency that a specified Entrant will place either first or second (or, if applicable, third or fourth) in a specified Event (including where different odds are offered by a bookmaker for first place *vis-a-vis* any of second or, if applicable, third or fourth place);

'race', with respect to horses, includes-

- (a) a race conducted by a licensed racing club; and
- (b) a race at a picnic race meeting or a gymkhana;

'win' means the contingency that a specified Entrant will place first in, or win, a specified Event.

TABLE

Picnic race meeting conducted by or on behalf of the Marree Picnic Race Club at the Marree racecourse on 6 June 2009 and such later date to which the meeting may be adjourned

No.	Description of Event	Prizes	Approved Contingencies				
1.	Open sprint over 400 metres for horses	First—\$600 Second—\$300 Third—\$100	Win, place or derivative				
2.	District bred race over 400 metres for horses— open only for horses bred in the district	First—\$400 and plate Second—\$250 Third—\$100	Win, place or derivative				
3.	Open race over 800 metres race for horses	First—\$600 Second—\$300 Third—\$100	Win, place or derivative				
4.	Open race over 1 600 metres for horses	First—\$1 600 and cup Second—\$900 Third—\$500	Win, place or derivative				
5.	Open race over 1 000 metres for horses	First—\$1 000 and bracelet Second—\$300 Third—\$100	Win, place or derivative				
6.	District bred race over 600 metres for horses— open only for horses bred in the district	First—\$400 and cup Second—\$250 Third—\$100	Win, place or derivative				
Date	Dated 1 June 2009.						

R. C. J. CHAPPELL, Secretary to the Independent Gambling Authority

BUILDING WORK CONTRACTORS ACT 1995

Exemption

TAKE notice that pursuant to section 45 of the Building Work Contractors Act 1995, I, Anne Gale, Commissioner for Consumer Affairs, do hereby exempt the licensee named in Schedule 1 from the application of Division 3 of Part 5 of the above Act in relation to domestic building work described in Schedule 2 and subject to the conditions specified in Schedule 3.

SCHEDULE 1

Tony Walcroft (BLD 39713).

SCHEDULE 2

Renovation of the licensee's existing residential home including additions and alterations to the house and existing pergolas, on land situated at 17 Brooke Street, Broadview, S.A. 5081 (certificate of title volume 5241, folio 122, Allotment 45 in Filed Plan 111253 in the area named Broadview, Hundred of Yatala).

SCHEDULE 3

1. This exemption is limited to the domestic building work personally performed by the licensee for the renovation of the licensee's existing residential home including additions and alterations to the house and existing pergolas on land situated at 17 Brooke Street, Broadview, S.A. 5081 (certificate of title volume 5241, folio 122, Allotment 45 in Filed Plan 111253 in the area named Broadview, Hundred of Yatala).

2. This exemption does not apply to any domestic building work the licensee sub-contracts to another building work contractor, for which that contractor is required by law to hold building indemnity insurance.

3. That the licensee does not transfer its interest in the land prior to five years from the date of completion of the building work the subject of this exemption, without the prior authorisation of the Commissioner for Consumer Affairs. Before giving such authorisation, the Commissioner for Consumer Affairs may require the licensee to take any reasonable steps to protect the future purchaser(s) of the property, including but not limited to:

- providing evidence that an adequate policy of building indemnity insurance is in force to cover the balance of the five-year period from the date of completion of the building work the subject of this exemption;
- providing evidence of an independent expert inspection of the building work the subject of this exemption;
- making an independent expert report available to prospective purchasers of the property; and
- giving prospective purchasers of the property notice of the absence of a policy of building indemnity insurance.

Dated 29 May 2009.

A. GALE, Commissioner for Consumer Affairs, Office of Consumer and Business Affairs, delegate of the Minister for Consumer Affairs

Ref.: 610/09-00030

CROWN LANDS ACT 1929: SECTION 5

TAKE NOTICE that pursuant to the Crown Lands Act 1929, I, JAY WEATHERILL, Minister for Environment and Conservation, Minister of the Crown to whom the administration of the Crown Lands Act 1929 is committed DO HEREBY dedicate the Crown Land defined in The Schedule as a Reserve for Tourist Railway and Water Management Purposes and declare that such land shall be under the care, control and management of the District Council of Peterborough.

The Schedule

Section 486, Hundred of Yongala, County of Dalhousie, exclusive of all necessary roads, being the whole of the land comprised in Crown Record Volume 5388 Folio 642.

Dated 4 June 2009

JAY WEATHERILL, Minister for Environment and Conservation

DEH 13/1074

CROWN LANDS ACT 1929: SECTION 5

TAKE NOTICE that pursuant to the Crown Lands Act 1929, I, JAY WEATHERILL, Minister for Environment and Conservation, Minister of the Crown to whom the administration of the Crown Lands Act 1929 is committed DO HEREBY:

1. Resume the land defined in The First Schedule.

- 2. Dedicate the Crown Land defined in The Second Schedule as a Reserve for Community and Recreation Purposes and declare that such land shall be under the care, control and management of the Municipal Council of Roxby Downs.
- Dedicate the Crown Land defined in The Third Schedule as a Reserve for Police Station Purposes and declare that such land shall be under the care, control and management of the Minister for Police.

The First Schedule

Community and Recreation Reserve, Allotment 689, Town of Roxby Downs, Out of Hundreds (Andamooka), the notice of which was published in the *Government Gazette* of 19 December 2002 at page 4740, being the whole of the land comprised in Crown Record Volume 5751 Folio 13.

The Second Schedule

Allotment 1 in Deposited Plan 81198, Town of Roxby Downs, Out of Hundreds (Andamooka), exclusive of all necessary roads.

The Third Schedule

Allotment 2 in Deposited Plan 81198, Town of Roxby Downs, Out of Hundreds (Andamooka), exclusive of all necessary roads. Dated 4 June 2009.

> JAY WEATHERILL, Minister for Environment and Conservation

DEH 14/0457

DISABILITY SA

NOTICE BY THE MINISTER FOR DISABILITY

Fees Payable for Services Provided by Disability SA

THE fees set out in the table below will be charged by Disability SA for services specified in the table where the services are provided to a patient:

- (a) who is a compensable patient; or
- (b) who is not a Medicare patient.

The Chief Executive of the department may waive payment of, or remit, the whole or any part of a fee payable under this notice.

Table of Fees

- 4. In addition, where transportation is provided or arranged by Disability SA, an additional fee equal to the cost of providing, or arranging for the provision of that transportation is payable.

In this notice:

- Department means the Department for Families and Communities;
- *Disability SA* means the division of the department known as *Disability SA*;
- *Compensable patient* means a patient receiving services who is, or may be, entitled to payment, or has received payment, by way of compensation in respect of the injury, illness or disease for which the patient is receiving those services;
- Day means 24 hours (whether a continuous period or in aggregate);
- Medicare patient means a patient who is an eligible person for the purposes of receiving medical benefits under the Health Insurance Act 1973 of the Commonwealth; and
- Patient means a person to whom treatment or care is provided.

This notice will come into operation on 1 July 2009.

JENNIFER RANKINE, Minister for Disability

DOG FENCE ACT 1946

Declaration of Rate

PURSUANT to the provision of section 25 of the Dog Fence Act 1946, the Dog Fence Board, with the approval of the Minister for Environment and Conservation, hereby declares that for the financial year ending 30 June 2010, the dog fence rate shall be 108 cents per km² and the minimum amount payable \$76 for all separate holdings of more than 10 km² of land situated inside the dog fence.

Excluding:

1. For all the land in:

- (a) The whole of the counties of Musgrave, Flinders, Jervois, Frome, Victoria, Daly, Stanley, Gawler, Fergusson, Light, Eyre, Albert, Alfred, Adelaide, Sturt, Hindmarsh, Russell, Buccleuch, Chandos, Cardwell, Buckingham, MacDonnell, Robe, Grey and Carnarvon.
- (b) The whole of the Hundreds of Finlayson, Tarlton, Cungena, Kaldoonera, Scott, Murray, Chandada, Karcultaby, Condada, Pildappa, Ripon, Forrest, Campbell, Inkster, Moorkitabie, Carina, Minnipa, Pinbong, Wrenfordsley, Rounsevell, Witera, Addison, Travers, Yaninee, Pygery, Wudinna, Hill, Peella, Pordia, Palabie, Wannamanna, Mamblin, Kongawa, Pinkawillinie, Cortlinye, Moseley, Wright, Downer, Wallis, Cocata, Kappakoola, Warramboo, Cootra, Caralue, Solomon, Kelly, Barna, Yalanda, Panitya, Coomooroo, Walloway, Pekina, Black Rock Plain, Tarcowie, Mannanarie, Yongala, Terowie, Hallett, Kingston, Mongolata, Kooringa, Baldina, Apoinga and Bright.

Where this contribution from holdings in 1 (*a*) and 1 (*b*) is paid via the Sheep Advisory Group.

2. Lake Torrens National Park and Lake Gairdner National Park, which are exempted from dog fence rates.

3. All the islands along the seacoast.

Dated 6 May 2009.

\$

JAY WEATHERILL, Minister for Environment and Conservation

ENVIRONMENT PROTECTION ACT 1993

Revocation of Approval of Category B Containers

I, ANDREA KAYE WOODS, Delegate of the Environment Protection Authority ('the Authority'), pursuant to section 68 of the Environment Protection Act 1993 (SA) ('the Act') hereby revoke the approvals of the classes of Category B Containers sold in South Australia as identified by reference to the following matters, which are described in the first 4 columns of Schedule 1 of this Notice:

- (a) the product which each class of containers shall contain;
- (b) the size of the containers;
- (c) the type of containers;
- (d) the name of the holders of these approvals.

These approvals are revoked as the Authority is satisfied that the waste management arrangement between the approval holder and the party named in Column 5 of Schedule 1 of this Notice has been cancelled.

SCHEDULE I	SCHEDULE	1
------------	----------	---

Column 1	Column 2	Column 3	Column 4	Column 5
Product Name	Container Size (mL)	Container Type	Approval Holder	Collection Arrangements
EFES Pilsener	330	Glass	Australian Beer Distributors Pty Ltd	Statewide Recycling
Bali Hai Draft Beer	330	Glass	Bali Hai Australia Pty Ltd	Flagcan Distributors
Bali Hai Premium Lager	330	Glass	Bali Hai Australia Pty Ltd	Flagcan Distributors
Chi	1 250	Plastic	Banana Food Bites	Statewide Recycling
Chi	375	Plastic	Banana Food Bites	Statewide Recycling
Coolspring Cola	1 250	Plastic	Banana Food Bites	Statewide Recycling
Coolspring Cola	500	Plastic	Banana Food Bites	Statewide Recycling
Coolspring Lemon Crush	1 250	Plastic	Banana Food Bites	Statewide Recycling
Coolspring Lemon Crush	500	Plastic	Banana Food Bites	Statewide Recycling
Coolspring Orange & Mango	1 250	Plastic	Banana Food Bites	Statewide Recycling
Coolspring Orange & Mango	500	Plastic	Banana Food Bites	Statewide Recycling
Coolspring Pineapple	1 250	Plastic	Banana Food Bites	Statewide Recycling
Coolspring Pineapple	500	Plastic	Banana Food Bites	Statewide Recycling
Coolspring Raspberry	1 250	Plastic	Banana Food Bites	Statewide Recycling
Coolspring Raspberry	500	Plastic	Banana Food Bites	Statewide Recycling
Vitra	375	Plastic	Banana Food Bites	Statewide Recycling
Body Health Lemon & Lime Springwater	350	Plastic	Body Health Australia	Statewide Recycling
Body Health Mandarin & Orange Springwater	350	Plastic	Body Health Australia	Statewide Recycling
Devondale Organic Sparkling Apple Juice	750	Glass	Bulmer Australia Ltd	Statewide Recycling
Devondale Sparkling Apple Juice	750	Glass	Bulmer Australia Ltd	Statewide Recycling
Strongbow Alcoholic Cider Original	375	Glass	Bulmer Australia Ltd	Statewide Recycling
Strongbow Alcoholic Cider Original	750	Glass	Bulmer Australia Ltd	Statewide Recycling
Strongbow Classic Dry	375	Glass	Bulmer Australia Ltd	Statewide Recycling
Strongbow Classic Dry	750	Glass	Bulmer Australia Ltd	Statewide Recycling
Strongbow Draught	330	Plastic	Bulmer Australia Ltd	Statewide Recycling
Strongbow Medium Sweet	375	Glass	Bulmer Australia Ltd	Statewide Recycling
Strongbow Medium Sweet	750	Glass	Bulmer Australia Ltd	Statewide Recycling
Strongbow Premium Draught	375	Glass	Bulmer Australia Ltd	Statewide Recycling
Strongbow Premium Draught	750	Glass	Bulmer Australia Ltd	Statewide Recycling
Strongbow White Ice Lemon	330	Glass	Bulmer Australia Ltd	Statewide Recycling
Strongbow White Ice Original	330	Glass	Bulmer Australia Ltd	Statewide Recycling
Australia Choice Diet Cola	375	Can	KMart	Statewide Recycling
Australias Choice Cola	1 250	Plastic	KMart	Statewide Recycling
Australias Choice Cola	2 000	Plastic	KMart	Statewide Recycling
Australias Choice Cola	375	Can	KMart	Statewide Recycling
Australias Choice Cola	1 250	Plastic	KMart	Statewide Recycling
Australias Choice Diet Cola	2 000	Plastic	KMart	Statewide Recycling
Ausuanas Choice Dict Cola	2 000	1 lasue	ixivialt	Statewide Recycling

ENVIRONMENT PROTECTION ACT 1993

Approval of Category B Containers

I, ANDREA KAYE WOODS, Team Leader, Container Deposit Legislation and Delegate of the Environment Protection Authority ('the Authority'), pursuant to section 68 of the Environment Protection Act 1993 (SA) ('the Act') hereby:

Approval of Category B Containers:

Approve as Category B Containers, subject to the conditions in subclauses 1, 2, 3 and 4 below, each of the classes of containers identified by reference to the following matters described in the first 4 columns of Schedule 1 of this Notice which are sold in South Australia:

- (a) the product which each class of containers shall contain;
- (*b*) the size of the containers;
- (c) the type of containers; and
- (d) the name of the holders of these approvals.
- (1) That containers of the class to which the approval relates must bear the refund marking specified by the Authority for containers of that class.
- (2) The holder of the approval must have in place an effective and appropriate waste management arrangement in relation to containers of that class. For the purpose of this approval notice the company named in Column 5 of Schedule 1 of this Notice is the nominated super collector.
- (3) In the case of an approval in relation to Category B containers that the waste management arrangement must require the holder of the approval to provide specified super collectors with a declaration in the form determined by the Authority in relation to each sale of such containers by the holder of the approval as soon as practicable after the sale.
- (4) The holder of these approvals must ensure that if a sticker bearing the refund marking has been approved, and is applied to the container, then the sticker must not be placed on any portion of the opening mechanism or in any other place that would require complete or partial removal of the sticker before the contents may be consumed.

SCHEDULE 1

Column 1	Column 2	Column 3	Column 4	Column 5
Product name	Container size	Container type	Approval holder	Collection arrangements
Canada Green Tea	355	Can—Aluminium	AVO Trading Pty Ltd	Statewide Recycling
Dr Pepper Diet	355	Can—Aluminium	AVO Trading Pty Ltd	Statewide Recycling
Pepsi Wild Cherry	355	Can—Aluminium	AVO Trading Pty Ltd	Statewide Recycling
Fruto Apple	300	Glass	Alnigma Enterprises Pty Ltd	Marine Stores Ltd
Fruto Exotic	300	Glass	Alnigma Enterprises Pty Ltd	Marine Stores Ltd
Fruto Guava	300	Glass	Alnigma Enterprises Pty Ltd	Marine Stores Ltd
Fruto Mango	300	Glass	Alnigma Enterprises Pty Ltd	Marine Stores Ltd
Fruto Orange	300	Glass	Alnigma Enterprises Pty Ltd	Marine Stores Ltd
Fruto Orange & Carrot	300	Glass	Alnigma Enterprises Pty Ltd	Marine Stores Ltd
Fruto Pineapple	300	Glass	Alnigma Enterprises Pty Ltd	Marine Stores Ltd
Fruto Strawberry	300	Glass	Alnigma Enterprises Pty Ltd	Marine Stores Ltd
Foodland Creamy Soda	1.25	PET	Australian Pure Fruits Pty Ltd	Flagcan Distributors
Foodland Lemon Lime & Soda	1.25	PET	Australian Pure Fruits Pty Ltd	Flagcan Distributors
Tiro Splitrock Lemon Lime & Bitters	330	Glass	Australian Pure Waters Pty Ltd	Statewide Recycling
Vivar Nanowater	1 500	PET	BH Fine Foods Pty Ltd	Marine Stores Ltd
Vivar Nanowater	1 000	PET	BH Fine Foods Pty Ltd	Marine Stores Ltd
Vivar Nanowater	750	PET	BH Fine Foods Pty Ltd	Marine Stores Ltd
Vivar Nanowater	500	PET	BH Fine Foods Pty Ltd	Marine Stores Ltd
Vivar Nanowater	300	PET	BH Fine Foods Pty Ltd	Marine Stores Ltd
Charlies Honest Quencher Old Fashioned Feijoa Lemonade	500	PET	Charlies Group Australia Pty Ltd	Statewide Recycling
Charlies Honest Quencher Old Fashioned Feijoa Lemonade	1 500	PET	Charlies Group Australia Pty Ltd	Statewide Recycling
7 Up Cherry	355	Can—Aluminium	Chile Mojo	Marine Stores Ltd
A&W Creaming Soda	355	Can—Aluminium	Chile Mojo	Marine Stores Ltd
A&W Root Beer	355	Can—Aluminium	Chile Mojo	Marine Stores Ltd
Canada Dry	355	Can—Aluminium	Chile Mojo	Marine Stores Ltd
Canada Dry Sparkling Green Tea	355	Can—Aluminium	Chile Mojo	Marine Stores Ltd
Coke Cherry	355	Can—Aluminium	Chile Mojo	Marine Stores Ltd
Coke Classic	355	Can—Aluminium	Chile Mojo	Marine Stores Ltd
Dr Pepper Original	355	Can—Aluminium	Chile Mojo	Marine Stores Ltd
Coca Cola	330	Can—Aluminium	Coca Cola Amatil (Aust) Pty Ltd	Statewide Recycling
Coca Cola	450	PET	Coca Cola Amatil (Aust) Pty Ltd	Statewide Recycling
Coca Cola Vanilla	450	PET	Coca Cola Amatil (Aust) Pty Ltd	Statewide Recycling
Coca Cola Zero	330	Can—Aluminium	Coca Cola Amatil (Aust) Pty Ltd	Statewide Recycling
Coca Cola Zero	450	PET	Coca Cola Amatil (Aust) Pty Ltd	Statewide Recycling
Diet Coca Cola	330	Can—Aluminium	Coca Cola Amatil (Aust) Pty Ltd	Statewide Recycling
Diet Coca Cola	450	PET	Coca Cola Amatil (Aust) Pty Ltd	Statewide Recycling

4 June 2009]

THE SOUTH AUSTRALIAN GOVERNMENT GAZETTE

Column 1	Column 2	Column 3	Column 4	Column 5
Product name	Container size	Container type	Approval holder	Collection arrangements
Lift Sparkling Lemon	450	PET	Coca Cola Amatil (Aust) Pty	Statewide Recycling
Mother	355	Glass	Ltd Coca Cola Amatil (Aust) Pty	Statewide Recycling
Mother Surge	500	Can—Aluminium	Ltd Coca Cola Amatil (Aust) Pty	Statewide Recycling
Mount Franklin Lightly Sparkling	450	PET	Ltd Coca Cola Amatil (Aust) Pty	Statewide Recycling
Mount Franklin Lightly Sparkling	1 250	PET	Ltd Coca Cola Amatil (Aust) Pty	Statewide Recycling
Sprite	450	PET	Ltd Coca Cola Amatil (Aust) Pty	Statewide Recycling
Sprite Zero	450	PET	Ltd Coca Cola Amatil (Aust) Pty	Statewide Recycling
EPSA Cherry	232	Glass	Ltd Dandy Soft Drinks (Aust) P/L trading as Agora	Statewide Recycling
EPSA Lemon Cola	232	Glass	Merchandising Group Dandy Soft Drinks (Aust) P/L trading as Agora	Statewide Recycling
EPSA Sparkling Lemon Soda	232	Glass	Merchandising Group Dandy Soft Drinks (Aust) P/L trading as Agora	Statewide Recycling
EPSA Sparkling Lemonade	232	Glass	Merchandising Group Dandy Soft Drinks (Aust) P/L trading as Agora Merchandising Group	Statewide Recycling
EPSA Sparkling Orange	232	Glass	Dandy Soft Drinks (Aust) P/L trading as Agora Merchandising Group	Statewide Recycling
Loux Gazoza	250	Glass	Dandy Soft Drinks (Aust) P/L trading as Agora Merchandising Group	Statewide Recycling
Loux Lemon Juice Drink	250	Glass	Dandy Soft Drinks (Aust) P/L trading as Agora Merchandising Group	Statewide Recycling
Loux Mix Mandarin	250	Glass	Dandy Soft Drinks (Aust) P/L trading as Agora Merchandising Group	Statewide Recycling
Loux Orange Juice Drink	250	Glass	Dandy Soft Drinks (Aust) P/L trading as Agora Merchandising Group	Statewide Recycling
Loux Sour Cherry Drink	250	Glass	Dandy Soft Drinks (Aust) P/L trading as Agora Merchandising Group	Statewide Recycling
South Australia The Defence State Natural Spring Water	600	PET	Defence SA	Statewide Recycling
Tao Ti Mango Green Tea	500	PET	EKO (Aust) Pty Ltd	Marine Stores Ltd
Tao Ti Passionfruit Green Tea	500	PET	EKO (Aust) Pty Ltd	Marine Stores Ltd
Tao Ti Plum Green Tea	500	PET	EKO (Aust) Pty Ltd	Marine Stores Ltd
Matilda Bay Barking Flamingo Framboise	750	Glass	Fosters Australia	Marine Stores Ltd
Matilda Bay Barking Flamingo Framboise H2go Boysenberry Flavoured Spring Water	345 600	Glass PET	Fosters Australia Frucor Beverages Australia	Marine Stores Ltd Statewide Recycling
H2go Lemon Lime Flavoured Spring Water	600	PET	Pty Ltd Frucor Beverages Australia Pty Ltd	Statewide Recycling
Coca Cola Cherry Coke	2 000	PET	Funworks	Flagcan Distributors
Dr Pepper	2 000	PET	Funworks	Flagcan Distributors
Just Delicious Apple & Blackcurrant Juice	500	PET	Just Squeezed Fruit Juices Pty Ltd	Marine Stores Ltd
Just Delicious Apple & Guava Juice	500	PET	Just Squeezed Fruit Juices Pty Ltd	Marine Stores Ltd
Just Delicious Apple Juice	500	PET	Just Squeezed Fruit Juices Pty Ltd	Marine Stores Ltd
Just Delicious Apple Juice	250	Glass	Just Squeezed Fruit Juices Pty Ltd	Marine Stores Ltd
Just Delicious Apple Juice	300	PET	Just Squeezed Fruit Juices Pty Ltd	Marine Stores Ltd
lust Delicious Apple Mango & Banana Juice	500	PET	Just Squeezed Fruit Juices Pty Ltd	Marine Stores Ltd
Just Delicious Crushed Lemonade	500	PET	Just Squeezed Fruit Juices Pty Ltd	Marine Stores Ltd
Just Delicious Crushed Lemonade	300	PET	Just Squeezed Fruit Juices Pty Ltd	Marine Stores Ltd
Just Delicious Orange Apple & Mango Juice	500	PET	Just Squeezed Fruit Juices Pty Ltd	Marine Stores Ltd
Just Delicious Orange Apple & Mango Juice	300	PET	Just Squeezed Fruit Juices Pty Ltd	Marine Stores Ltd

[4 June 2009

Column 1	Column 2	Column 3	Column 4	Column 5
Product name	Container size	Container type	Approval holder	Collection arrangements
Just Delicious Orange Apple & Passionfruit	500	PET	Just Squeezed Fruit Juices Pty	Marine Stores Ltd
Juice Just Delicious Orange Juice	500	PET	Ltd Just Squeezed Fruit Juices Pty Ltd	Marine Stores Ltd
Just Delicious Orange Juice	300	PET	Just Squeezed Fruit Juices Pty Ltd	Marine Stores Ltd
Just Delicious Orange Juice	250	Glass	Just Squeezed Fruit Juices Pty Ltd	Marine Stores Ltd
Just Delicious Pineapple Juice	300	PET	Just Squeezed Fruit Juices Pty Ltd	Marine Stores Ltd
Just Delicious Pineapple Juice	250	Glass	Just Squeezed Fruit Juices Pty Ltd	Marine Stores Ltd
Just Delicious Tomato Juice	250	Glass	Just Squeezed Fruit Juices Pty Ltd	Marine Stores Ltd
Just Delicious Tropical Fruit Juice Blend	300	PET	Just Squeezed Fruit Juices Pty Ltd	Marine Stores Ltd
Just Deliciuous Apple & Blackcurrant Juice	300	PET	Just Squeezed Fruit Juices Pty Ltd	Marine Stores Ltd
The Little Bottle of Juice Apples Bananas Guava & Passionfruits	300	PET	Just Squeezed Fruit Juices Pty Ltd	Marine Stores Ltd
The Little Bottle of Juice Apples Lemons & Limes	300	PET	Just Squeezed Fruit Juices Pty Ltd	Marine Stores Ltd
The Little Bottle of Juice Apples Pineapples Limes & Mint	300	PET	Just Squeezed Fruit Juices Pty Ltd	Marine Stores Ltd
The Little Bottle of Juice Apples Pineapples Mangoes & Ginger	300	PET	Just Squeezed Fruit Juices Pty Ltd	Marine Stores Ltd
The Little Bottle of Juice Apples Pink Grapefruits & Raspberries	300	PET	Just Squeezed Fruit Juices Pty Ltd	Marine Stores Ltd
Oak Light Chocolate	300	HDPE	National Foods Milk Limited	Statewide Recycling
Oak Light Strawberry	300	HDPE	National Foods Milk Limited	Statewide Recycling
Grolsch Premium Lager	450	Glass	Pacific Beverages	Statewide Recycling
Grolsch Premium Lager	330	Glass	Pacific Beverages	Statewide Recycling
Grolsch Premium Lager	250	Glass	Pacific Beverages	Statewide Recycling
Agrum Collection Blood Orange Flavour	300	Glass	Schweppes Pty Ltd	Statewide Recycling
Agrum Collection Blood Orange Flavour	1 250	PET	Schweppes Pty Ltd	Statewide Recycling
Agrum Collection Citrus Blend Flavour	300	Glass	Schweppes Pty Ltd	Statewide Recycling
Agrum Collection Citrus Blend Flavour	1 250	PET	Schweppes Pty Ltd	Statewide Recycling
Agrum Collection Citrus Blend Sugar Free	1 250	PET	Schweppes Pty Ltd	Statewide Recycling
Agrum Collection White Grape & Passionfruit	300	Glass	Schweppes Pty Ltd	Statewide Recycling
Agrum Collection White Grape & Passionfruit	1 250	PET	Schweppes Pty Ltd	Statewide Recycling
Agrum Collection White Grape & Passionfruit Flavour	300	Glass	Schweppes Pty Ltd	Statewide Recycling
Agrum Collection White Grape & Passionfruit Flavour	1 250	PET	Schweppes Pty Ltd	Statewide Recycling
Bretts All Natural Sparkling Apple	330	Glass	Thorburn Group Pty Ltd	Marine Stores Ltd
Houghton Black Apple Cider & Stout Ale	330	Glass	Thorburn Group Pty Ltd	Marine Stores Ltd
Houghton Premium Apple Cider	330	Glass	Thorburn Group Pty Ltd	Marine Stores Ltd
Houghton Premium Honey Apple Cider	330	Glass	Thorburn Group Pty Ltd	Marine Stores Ltd
Houghton Premium Perry Cider	330	Glass	Thorburn Group Pty Ltd	Marine Stores Ltd

r

ETSA UTILITIES

Notice of Change to ETSA Utilities' Distribution Tariffs from 1 July 2009

PURSUANT to clause 1.9.2 of the Essential Services Commission of South Australia Electricity Distribution Price Determination Part B as varied on 9 June 2005, notice is hereby given that the following changes to ETSA Utilities' tariffs have been approved. The altered distribution tariffs are set out in the table below and are to be applied from the year 1 July 2009 to 30 June 2010.

ETSA UTILITIES NETWORK TARIFFS-APPLIES TO USAGE FROM 1 JULY 2009

Customer Cate	egory	Units	Min Qty.	Total incl GST
Low Voltage Re	esidential - Single Rate		的机制制和控制和分配体	
	Supply Rate	\$/day		0.288917
	Block 1 Usage Rate	\$/kWh	First 333.3 kWh/mth	0.073954
	Block 2 Usage Rate	\$/kWh	Next 500 kWh/mth	0.108475
	Block 3 Usage Rate	\$/kWh	Next 833.3 kWh/mth	0.112164
	Block 4 Usage Rate	\$/kWh	Balance Usage	0.112164
Low Voltage Re	esidential - Single Rate with Control			
	Supply Rate	\$/day		0.288917
	Block 1 Usage Rate	\$/kWh	First 333.3 kWh/mth	0.073954
	Block 2 Usage Rate	\$/kWh	Next 500 kWh/mth	0.108475
	Block 3 Usage Rate	\$/kWh	Next 833.3 kWh/mth	0.112164
	Block 4 Usage Rate	\$/kWh	Balance Usage	0.112164
	Controlled Load Block 1 Usage			
	Rate	\$/kWh	First 666.7 kWh/mth	0.027957
	Controlled Load Block 2 Usage	.		
	Rate	\$/kWh	Balance Usage	0.036445
Low Voltage Bu	usiness - Single Rate			0.000017
	Supply Rate	\$/day	First 000 0 Lively (mode	0.288917
	Block 1 Usage Rate	\$/kWh	First 833.3 kWh/mth	0.094655
	Block 2 Usage Rate	\$/kWh	Next 7,500 kWh/mth	0.100347
	Pieck 2 Llagge Date	\$/kWh	Next 8,333.3	0.101447
	Block 3 Usage Rate	\$/kWh	kWh/mth Balance Usage	0.101447
Howayouroop	Block 4 Usage Rate usiness - Single Rate with Controlled		Balance Usage	0.101447
TOW VOILUGE DU	Supply Rate	\$/day		0.288917
	Block 1 Usage Rate	\$/kWh	First 833.3 kWh/mth	0.094655
	Block 2 Usage Rate	\$/kWh	Next 7,500 kWh/mth	0.100347
	block z usuge kule	ψ/κντι	Next 8,333.3	0.100047
	Block 3 Usage Rate	\$/kWh	kWh/mth	0.101447
	Block 4 Usage Rate	\$/kWh	Balance Usage	0.101447
	Controlled Load Block 1 Usage	ψ/κιτι	balance stage	0.101447
	Rate	\$/kWh	First 666.7 kWh/mth	0.027957
	Controlled Load Block 2 Usage	1 ,		
	Rate	\$/kWh	Balance Usage	0.036445
Low Voltage Bu	usiness - 2 Rate			
	Supply Rate	\$/day		0.330078
	Peak Block 1 Usage Rate	\$/kWh	First 1,666.7 kWh/mth Next 6,666.7	0.120986
	Peak Block 2 Usage Rate	\$/kWh	kWh/mth Next 8,333.3	0.106036
	Peak Block 3 Usage Rate	\$/kWh	kWh/mth	0.111536
	Peak Block 4 Usage Rate	\$/kWh	Balance Usage	0.111536
	Off-Peak Usage Rate	\$/kWh		0.037173

Customer C	Category	Units	Min Qty.	Total incl GST
High Voltag	ge Business - 2 Rate			
	Supply Rate	\$/day		0.330078
	Peak Block 1 Usage Rate	\$/kWh	First 1,666.7 kWh/mth Next 6,666.7	0.120986
	Peak Block 2 Usage Rate	\$/kWh	kWh/mth Next 8,333.3	0.106036
	Peak Block 3 Usage Rate	\$/kWh	kWh/mth	0.111536
	Peak Block 4 Usage Rate	\$/kWh	Balance Usage	0.111536
	Off-Peak Usage Rate	\$/kWh	١	0.037173
Low Voltag	e Unmetered Usage (Overnight Usage			
	Anytime Usage Rate	\$/kWh		0.049403
Low Voltag	e Unmetered Usage (24 Hour Usage)			
	Anytime Usage Rate	\$/kWh		0.059273
Other Unm	etered Usage			0.1/45/0
	Supply Rate	\$/day		0.164560
1	Peak Usage Rate	\$/kWh		0.120986
	Off-Peak Usage Rate	\$/kWh		0.037173
Low Voltag	e Stepped Demand (KVA)			
	Surgely Darks	t (day)	min 80 KVA	
	Supply Rate Annual Block 1 Demand Rate	\$/day \$/kVA/mth	First 100 KVA	11.678954
	Annual Block 2 Demand Rate	\$/kVA/mth	Next 150 KVA	6.531642
	Annual Block 3 Demand Rate	\$/kVA/mth	Next 750 KVA	5.217800
	Annual Block 4 Demand Rate	\$/kVA/mth	Balance KVA	4.506606
	Additional Demand	\$/kVA/mth	bulunce KVA	1.446843
	Peak Usage Rate	\$/kWh		0.030080
	Off-Peak Usage Rate	\$/kWh		0.023380
High Voltag	ge Stepped Demand (KVA) <1,000kVA			
			min 80 KVA	
	Supply Rate	\$/day		
	Annual Block 1 Demand Rate	\$/kVA/mth	First 100 KVA	11.678954
	Annual Block 2 Demand Rate	\$/kVA/mth	Next 150 KVA	6.531642
	Annual Block 3 Demand Rate	\$/kVA/mth	Next 750 KVA	5.217800
	Annual Block 4 Demand Rate	\$/kVA/mth	Balance KVA	4.506606
	Additional Demand	\$/kVA/mth		1.446843
	Peak Usage Rate	\$/kWh		0.030080
	Off-Peak Usage Rate	\$/kWh		0.023380
High Voltag	ge Stepped Demand (KVA)		min 1,000 KVA	
	Supply Pato	\$/day	THIT I,000 KVA	
	Supply Rate Annual Block 1 Demand Rate	\$/kVA/mth	First 1,000 KVA	5.585647
	Annual Block 2 Demand Rate	\$/kVA/mth	Next 2,000 KVA	4.396249
	Annual Block 3 Demand Rate	\$/kVA/mth	Balance KVA	3.887549
	Additional Demand	\$/kVA/mth		1.174828
	Peak Usage Rate	\$/kWh		0.025454
	Off-Peak Usage Rate	\$/kWh		0.019157
Zone Sub-s	tation (KVA) (Load <10MW and Consu		pa)	
	Supply Rate	\$/day		
1	Annual Demand Rate	\$/kVA/mth	5,000 KVA	3.573420

Customer Cate	gory	Units	Min Qty.	Total incl GST
	Additional Demand	\$/kVA/mth		0.774129
	Peak Usage Rate	\$/kWh	25 GWh pa	0.016283
	Off-Peak Usage Rate	\$/kWh		0.012873
Zone Sub-statio	on (KVA) Locational - see below for r		Supply Charge	的形式的现在分词
	TUoS Supply Charge	\$/day		
	Supply Rate	\$/day		1.05/701
	Annual Demand Rate	\$/kVA/mth	5,000 KVA	1.054791
	Additional Demand	\$/kVA/mth	05.011	0.774129
	Peak Usage Rate	\$/kWh	25 GWh pa	0.008492
	Off-Peak Usage Rate	\$/kWh		0.005866
Subirdinsmissio	n (KVA) Locational - see below for re		upply charge	
	TUoS Supply Charge	\$/day \$/day		
	Supply Rate Annual Demand Rate	\$/kVA/mth	10,000 KVA	0.377588
	Additional Demand	\$/kVA/mth	10,000 K V A	0.279811
	Peak Usage Rate	\$/kWh		0.002708
	Off-Peak Usage Rate	\$/kWh		0.001751
		φ/κιτη		
	INDIVIDUAL LOCATIO	NAL TUOS CH	ARGES	
	APPLIES TO USAGE	FROM 1 JULY	2009	
NMI	Tariff			
2001000378	Subtranmsission (KVA) Locational	\$/day		1,896.849546
2001000608	Zone Substation (KVA) Locational	\$/day		687.036857
2002112609	Subtranmsission (KVA) Locational	\$/day		9,509.218180
2002133131	Zone Substation (KVA) Locational	\$/day		1,378.234618
SAAAAAA018	Subtranmsission (KVA) Locational	\$/day		5,462.766226
SAAAAAA019	Zone Substation (KVA) Locational	\$/day		867.109883
SAAAAAA021	Zone Substation (KVA) Locational	\$/day		3,613.676847
SAAAAAA022	Zone Substation (KVA) Locational	\$/day		1,628.822730
SAAAAAA024	Zone Substation (KVA) Locational	\$/day \$/day		2,332.000372
SAAAAAA026	Zone Substation (KVA) Locational	\$/day \$/day		1,030.839814 1,531.619434
SAAAAAA029	Zone Substation (KVA) Locational	\$/day \$/day		1,577.518684
SAAAAAA035 SAAAAAA084	Zone Substation (KVA) Locational Subtranmsission (KVA) Locational	\$/day \$/day		3,104.818729
SAAAAAAA004 SAAAAAAA438	Zone Substation (KVA) Locational	\$/day \$/day		1,445.046589
SAAAAAB557	Subtranmsission (KVA) Locational	\$/day		2,018.754606
		\$700y		2,010.734000
OBSOLETE TARI Medium Low V	oltage Demand (KW)			
	Supply Rate	\$/day		3.122894
	Annual Demand Rate	\$/kW/mth	100 KW	9.669699
	Additional Demand	\$/kW/mth		3.558857
	Peak Usage Rate	\$/kWh		0.059910
	Off-Peak Usage Rate	\$/kWh		0.042501
Low Voltage D		¢/day		4 14750
	Supply Rate Annual Demand Rate	\$/day \$/kW/mth	300 KW	6.167504 7.821368
		φ/κττ/ΠΠΠ	500 KW	7,021300

Customer	r Category	Units	Min Qty.	Total incl GST
	Additional Demand	\$/kW/mth		2.770893
	Peak Usage Rate	\$/kWh		0.044656
	Off-Peak Usage Rate	\$/kWh		0.032673
Large Low	v Voltage Demand (KW)			
	Supply Rate	\$/day		6.167504
	Annual Demand Rate	\$/kW/mth	1,000 KW	7.103104
	Additional Demand	\$/kW/mth		2.456290
	Peak Usage Rate	\$/kWh		0.039358
	Off-Peak Usage Rate	\$/kWh		0.028912
High Volto	age (KW)			
	Supply Rate	\$/day		5.967856
	Annual Demand Rate	\$/kW/mth	1,000 KW	6.035261
	Additional Demand	\$/kW/mth		2.048850
	Peak Usage Rate	\$/kWh		0.032191
	Off-Peak Usage Rate	\$/kWh		0.024421
Lone Sub	-station (KW) (Load <10MW and Con		(DC	21,000700
	Supply Rate	\$/day	5 000 KUK	24.833730
	Annual Demand Rate	\$/kW/mth	5,000 KW	4.375829
	Additional Demand	\$/kW/mth	05 011	1.268887
	Peak Usage Rate	\$/kWh	25 GWh pa	0.019168
	Off-Peak Usage Rate -station (KW) Locational - see above	\$/kWh		0.014756
2016 200	TUOS Supply Charge	\$/day	upply charge	
	Supply Rate	\$/day		24.833730
	Annual Demand Rate	\$/kW/mth	5,000 KW	1.412801
	Additional Demand	\$/kW/mth	3,000 KM	1.268887
	Peak Usage Rate	\$/kWh	25 GWh pa	0.011377
	Off-Peak Usage Rate	\$/kWh	25 6 11 pu	0.007749
Subtransn	nission (KW) Locational - see above		ipply Charae	0.007747
a an	TUoS Supply Charge	\$/day		
	Supply Rate	\$/day		33.541928
	Annual Demand Rate	\$/kW/mth	10,000 KW	0.628767
	Additional Demand	\$/kW/mth		0.498532
	Peak Usage Rate	\$/kWh		0.005568
	Off-Peak Usage Rate	\$/kWh		0.003403
ligh Volto	age Obsolete (KVA)			
	Supply Rate	\$/day		0.000000
	Annual Demand Rate	\$/kVA/mth	100 KVA	5.585647
	Additional Demand	\$/kVA/mth		1.174828
	Peak Usage Rate	\$/kWh		0.025454
	Off-Peak Usage Rate	\$/kWh		0.019157
ligh Volto	age Obsolete (KW)			
	Supply Rate	\$/day		5.967856
	Annual Demand Rate	\$/kW/mth	250 KW	6.035261
	Additional Demand	\$/kW/mth		2.048850
	Peak Usage Rate	\$/kWh		0.032191
	Off-Peak Usage Rate	\$/kWh		0.024421

Customer Category	Units	Min Qty.	Total incl GST
Low Voltage Business - 2 Rate with Controlled Load			
Supply Rate	\$/day		0.330078
Peak Block 1 Usage Rate	\$/kWh	First 1,666.7 kWh/mth Next 6,666.7	0.120986
Peak Block 2 Usage Rate	\$/kWh	kWh/mth Next 8,333.3	0.106036
Peak Block 3 Usage Rate	\$/kWh	kWh/mth	0.111536
Peak Block 4 Usage Rate	\$/kWh	Balance Usage	0.111536
Off-Peak Usage Rate Controlled Load Block 1 Usage	\$/kWh	-	0.037173
Rate Controlled Load Block 2 Usage	\$/kWh	First 666.7 kWh/mth	0.027957
Rate	\$/kWh	Balance Usage	0.036445
Low Voltage Demand (KW) with Controlled Load			
Supply Rate	\$/day		6.167504
Annual Demand Rate	\$/kW/mth	300 KW	7.821368
Additional Demand	\$/kW/mth		2.770893
Peak Usage Rate	\$/kWh		0.044656
Off-Peak Usage Rate Controlled Load Block 1 Usage	\$/kWh		0.032673
Rate Controlled Load Block 2 Usage	\$/kWh	First 666.7 kWh/mth	0.027957
Rate	\$/kWh	Balance Usage	0.036445
Low Voltage Controlled Load			
Controlled Load Block 1 Usage Rate	\$/kWh	First 666.7 kWh/mth	0.027957
Controlled Load Block 2 Usage Rate	\$/kWh	Balance Usage	0.036445

Notes accompanying 2009-2010 Tariffs

1. Distribution tariffs are determined on a GST exclusive basis. GST is added to the distribution tariffs.

2. ETSA Utilities must assign each Distribution Network User to a distribution tariff in respect of each of its connection points in accordance with the following principles.

- (a) A Distribution Network User that has an agreed maximum demand of 250kVA or more in respect of a connection point, must be assigned to a distribution tariff that includes a demand component in respect of that connection point.
- (b) A Sub-Transmission (kVA) Network User is a Distribution Network User taking supply at 66kV, or at 33kV outside of the Adelaide Metropolitan area. A minimum annual demand of 10 MVA applies. A NEM compliant type 1-4 interval meter is required with the ability to measure both active and reactive power. These tariffs are invoiced monthly.
- (c) A Zone Substation (kVA) customer is a Distribution Network User taking supply generally at 11kV from the low voltage transformer terminals. Supply may also be taken at lower voltages that exceed 1kV. A minimum annual demand of 5 MVA and a minimum annual usage of 25GWh apply. A NEM compliant type 1-4 interval meter is required with the ability to measure both active and reactive power. These tariffs are invoiced monthly.
- (d) A High Voltage Stepped Demand (kVA) customer is a Distribution Network User taking supply generally at 11kV. Supply may also be taken at lower voltages that exceed 1kV or at 33kV in metropolitan Adelaide. A minimum annual demand of 1 MVA applies. The steps to be applied to the annual demand are detailed in the Tariff Schedule. A NEM compliant type 1-4 interval meter is required with the ability to measure both active and reactive power. These tariffs are invoiced monthly.
- (e) A High Voltage Stepped Demand (kVA) <1,000 kVA customer is a Distribution Network User taking supply generally at 11kV with a kVA demand generally less than 1,000 kVA. Supply may also be taken at lower voltages that exceed 1kV or at 33kV in metropolitan Adelaide. A minimum annual demand of 80kVA applies. The steps to be applied to the annual demand are detailed in the Tariff Schedule. A NEM compliant type 1-4 interval meter is required with the ability to measure both active and reactive power. These tariffs are invoiced monthly.</p>
- (f)A High Voltage (kVA) (Obsolete) customer is a Distribution Network User taking supply generally at 11kV. This tariff is available only to Distribution Network Users that were taking supply under the High Voltage Demand (kW) (Obsolete) tariff as at 11 October 1999. Supply may also be taken at lower voltages that exceed 1kV or at 33kV in metropolitan Adelaide. A minimum annual demand of 100kVA applies. A NEM compliant type 1-5 interval meter is required with the ability to measure both active and reactive power. An excluded charge applies for the monthly reading of Type 5 meters. These tariffs are invoiced monthly.

- (g) A High Voltage Business 2 rate customer is a Distribution Network User taking supply generally at 11kV. Supply may also be taken at lower voltages that exceed 1kV or at 33kV in metropolitan Adelaide. A NEM compliant type 1-5 interval meter is required with the ability to measure both active and reactive power. Peak consumption is charged at four blocks of consumption and is detailed in the Tariff Schedule. Off Peak consumption is charged at a flat rate. An excluded service charge applies where ETSA Utilities is required to read the type 1-4 meter (eg for tier one customers and for tier two customers < 160MWh pa). An excluded charge applies for the monthly reading of Type 5 meters. This tariff is invoiced monthly.</p>
- (h) A Low Voltage Stepped Demand (kVA) customer is a Distribution Network User generally taking supply at less than 1kV and generally from the low voltage distribution transformer terminals. A minimum agreed maximum demand of 80KVA applies. The steps to be applied to the annual demand are detailed in the Tariff Schedule. A NEM compliant type 1-5 interval meter is required with the ability to measure both active and reactive power. An excluded charge applies for the monthly reading of Type 5 meters. These tariffs are invoiced monthly.
- (i)A Low Voltage Business 2 rate customer is a Distribution Network User that is not a residential customer generally taking supply at less than 1kV and using peak and off-peak network charges. The User utilises a type 1-6 NEM compliant meter. Where a Type 1-5 meter is utilised, the meter must have the ability to measure both active and reactive power. Peak consumption is charged at four blocks of consumption and is detailed in the Tariff Schedule. Off Peak consumption is charged at a flat rate. An excluded service charge applies where ETSA Utilities is required to read the type 1-4 meter (eg for tier one customers and for tier two customers < 160MWh pa). An excluded charge also applies for the monthly reading of Type 5-6 meters. This tariff is invoiced monthly or quarterly.</p>
- (j)A Low Voltage Business single rate customer is a Distribution Network User that is not a residential customer generally taking supply at less than 1kV and using peak and off-peak network charges. The User utilises a type 1-6 NEM compliant meter. Where a Type 1-5 meter is utilised, the meter must have the ability to measure both active and reactive power. Consumption is charged at four blocks of consumption and is detailed in the Tariff Schedule. An excluded service charge applies where ETSA Utilities is required to read the type 1-4 meter (eg for tier one customers and for tier two customers < 160MWh pa). An excluded charge also applies for the monthly reading of Type 5-6 meters. This tariff is invoiced monthly or quarterly.</p>
- (k) A Low Voltage Residential single rate customer is a Distribution Network User that is a residential customer taking supply at less than 1kV. Consumption is charged at four blocks of consumption and is detailed in the Tariff Schedule. The User utilises a type 1-6 NEM compliant meter. Where a Type 1-5 meter is utilised, the meter must have the ability to measure both active and reactive power. Consumption is charged at four blocks of consumption and is detailed in the Tariff Schedule. An excluded service charge applies where ETSA Utilities is required to read the type 1-4 meter (eg for tier one customers and for tier two customers < 160MWh pa). An excluded charge also applies for the monthly reading of Type 5-6 meters. This tariff is invoiced monthly or quarterly.
- (1)A Low Voltage Controlled Load is used by a Distribution Network User for permanently installed storage water heaters with a rated delivery of not less than 125 litres, storage space heaters and other approved applications involving a time switch and separate metering where the timing has been set in accordance with ETSA Utilities' requirements regarding the timing of loads. Consumption is charged at two rates, one rate for consumption up to and including 666.7 kWh/mth# and another rate for the balance of consumption. This tariff is available only to Distribution Network Users that were taking supply under the Controlled Load tariff as at 30 June 2003, or are utilising a business single or residential tariff at the NMI in conjunction with the controlled load. This tariff is invoiced at the same frequency as other tariffs used by the Distribution Network User at that NMI.
- (*m*) Unmetered Overnight Usage supply is defined as overnight use by a Distribution Network User for public lighting. These tariffs are generally invoiced monthly, unless otherwise agreed by ETSA Utilities.
- (*n*) Unmetered 24 Hour Usage supply is defined as constant 24 hour per day use by a Distribution Network User, typically public phones, traffic lights and telecommunications installations. These tariffs are generally invoiced monthly, unless otherwise agreed by ETSA Utilities.
- (*o*) Other Unmetered Supply is defined as unmetered use by Distribution Network Users other than public lighting or continuous use. These tariffs are generally invoiced monthly, unless otherwise agreed by ETSA Utilities.
- (p) A Sub-Transmission Network (kW) User is a Distribution Network User taking supply at 66kV, or at 33kV outside of the Adelaide metropolitan area. A minimum annual demand of 10MW applies. A NEM compliant type 1-4 interval meter is required with the ability to measure both active and reactive power. This tariff is available only to Distribution Network Users that were taking supply under this tariff as at 30 June 2001. These tariffs are invoiced monthly.
- (q) A Zone Substation (kW) customer is a Distribution Network User taking supply generally at 11kV from the low voltage transformer terminals. Supply may also be taken at lower voltages that exceed 1kV. A minimum annual demand of 5MW and a minimum annual usage of 25GWh apply. A NEM compliant type 1-4 interval meter is required with the ability to measure both active and reactive power. This tariff is available only to Distribution Network Users that were taking supply under this tariff as at 30 June 2001. These tariffs are invoiced monthly.
- (r) A High Voltage Demand (kW) customer is a Distribution Network User taking supply generally at 11kV. Supply may also be taken at lower voltages that exceed 1kV or at 33kV in metropolitan Adelaide. A minimum annual demand of 1MW applies. A NEM compliant type 1-4 interval meter is required with the ability to measure both active and reactive power. This tariff is available only to Distribution Network Users that were taking supply under this tariff as at 30 June 2001. These tariffs are invoiced monthly.
- (s) The High Voltage Demand (kW) (Obsolete) tariff is available only to Distribution Network Users that were taking supply under this tariff as at 11 October 1999. Conditions applicable at that date apply. These tariffs are invoiced monthly.
- (*t*)A Large Low Voltage Demand (kW) customer is a Distribution Network User taking supply at less than 1kV and generally from the low voltage distribution transformer terminals. A minimum annual demand of 1MW applies. A NEM compliant type 1-4 interval meter is required with the ability to measure both active and reactive power. This tariff is available only to Distribution Network Users that were taking supply under this tariff as at 30 June 2001. These tariffs are invoiced monthly.
- (u) A Low Voltage Demand (kW) customer is a Distribution Network User taking supply at less than 1kV and generally from the low voltage distribution transformer terminals. A minimum annual demand of300kW applies. A NEM compliant type 1-4 interval meter is required with the ability to measure both active and reactive power. This tariff is available only to Distribution Network Users that were taking supply under this tariff as at 30 June 2001. These tariffs are invoiced monthly.

- (v) A Medium Low Voltage Demand (kW) customer is a Distribution Network User that is not a residential customer taking supply at less than 1kV and using demand, peak and off-peak network charges. A minimum annual demand of 100kW applies. A NEM compliant type 1-4 interval meter is required with the ability to measure both active and reactive power. This tariff is available only to Distribution Network Users that were taking supply under this tariff as at 30 June 2001. These tariffs are invoiced monthly.
- 3. The supply and demand charges are levied and billed to Distribution Network Users periodically on a pro-rata basis.

4. Demand charges are determined on the basis of:

- (a) Agreed maximum demand (Annual Demand); and
- (b) Agreed additional maximum demand (Additional Demand),

determined in accordance with Schedule 2 of Part B of the 2005-2010 Electricity Distribution Price Determination.

5. Peak energy is energy consumed on business days between the hours of 0700 and 2100 (Central Standard Time). For Distribution Network Users with metering that does not recognise specific days, peak energy is energy consumed on each day between the hours of 0700 and 2100 (Central Standard Time).

6. Off-peak energy is energy consumed other than peak energy.

7. —

- (a) 333.3 kWh/mth approximates 4 000 kWh per annum;
- (b) 500 kWh/mth approximates 6 000 kWh per annum;
- (c) 666.7 kWh/mth approximates 8 000 kWh per annum;
- (d) 833.3 kWh/mth approximates 10 000 kWh per annum;
- (e) 6 666.7 kWh/mth approximates 80 000 kWh per annum;
- (f)7 500 kWh/mth approximates 90 000 kWh per annum; and
- (g) 8 333.3 kWh/mth approximates 100 000 kWh per annum.

8. The Pass Through column on the Tariff Schedule equates to an average increase of 1.5% on the combined DUoS and TUoS charges for each tariff yield category. The Pass Through column relates to three individual pass through events:

- (a) 66kV Undergrounding Pass Through Event August 2007–0.2%;
- (b) Distribution Licence Pass Through Event August 2007-0.1%; and
- (c) PV Rebate Pass Through Event September 2008—1.2%.

GOVERNMENT GAZETTE ADVERTISEMENT RATES

To apply from 1 July 2008

ሐ

	φ
Agents, Ceasing to Act as	41.00
Associations:	
Incorporation	20.80
Intention of Incorporation	51.50
Transfer of Properties	51.50
Attorney, Appointment of	41.00
Bailiff's Sale	51.50
Cemetery Curator Appointed	30.50
Companies:	
Alteration to Constitution	41.00
Capital, Increase or Decrease of	51.50
Ceasing to Carry on Business	30.50
Declaration of Dividend	30.50
Incorporation Lost Share Certificates:	41.00
First Name	30.50
Each Subsequent Name	10.50
Meeting Final	34.25
Meeting Final Regarding Liquidator's Report on	
Conduct of Winding Up (equivalent to 'Final	
Meeting')	
First Name	41.00
Each Subsequent Name	10.50
Notices:	
Call	51.50
Change of Name	20.80
Creditors	41.00
Creditors Compromise of Arrangement	41.00
Creditors (extraordinary resolution that 'the Com-	
pany be wound up voluntarily and that a liquidator	
be appointed')	51.50
Release of Liquidator—Application—Large Ad —Release Granted	81.50
—Release Granted	51.50
Receiver and Manager Appointed	47.50
Receiver and Manager Ceasing to Act	41.00
Restored Name	38.50
Petition to Supreme Court for Winding Up	71.50
Summons in Action	61.00
Order of Supreme Court for Winding Up Action	41.00
Register of Interests—Section 84 (1) Exempt	92.00
Removal of Office	20.80
Proof of Debts	41.00
Sales of Shares and Forfeiture	41.00
Estates:	
Assigned	30.50
Deceased Persons—Notice to Creditors, etc	51.50
Each Subsequent Name	10.50
Deceased Persons—Closed Estates	30.50
Each Subsequent Estate	1.35
Drobote Solling of	41.00
Probate, Selling of Public Trustee, each Estate	10.50
r uone musice, each estate	10.50

	\$
Firms: Ceasing to Carry on Business (each insertion) Discontinuance Place of Business	27.25 27.25
Land—Real Property Act: Intention to Sell, Notice of Lost Certificate of Title Notices Cancellation, Notice of (Strata Plan)	51.50
Mortgages: Caveat Lodgement Discharge of Foreclosures Transfer of Sublet	20.80 20.80 10.50
Leases—Application for Transfer (2 insertions) each	10.50
Lost Treasury Receipts (3 insertions) each Licensing	
Municipal or District Councils: Annual Financial Statement—Forms 1 and 2 Electricity Supply—Forms 19 and 20 Default in Payment of Rates: First Name Each Subsequent Name	408.00 81.50
Noxious Trade	30.50
Partnership, Dissolution of	
Petitions (small)	
Registered Building Societies (from Registrar- General)	
Register of Unclaimed Moneys—First Name Each Subsequent Name	30.50 10.50
Registers of Members—Three pages and over: Rate per page (in 8pt) Rate per page (in 6pt)	261.00 345.00
Sale of Land by Public Auction	52.00
Advertisements ¼ page advertisement ½ page advertisement Full page advertisement	122.00 244.00
Advertisements, other than those listed are charged at \$2 column line, tabular one-third extra.	2.90 per
Notices by Colleges, Universities, Corporations and Councils to be charged at \$2.90 per line.	District

Where the notice inserted varies significantly in length from that which is usually published a charge of \$2.90 per column line will be applied in lieu of advertisement rates listed.

South Australian Government publications are sold on the condition that they will not be reproduced without prior permission from the Government Printer.

All the above prices include GST

GOVERNMENT GAZETTE NOTICES

ALL private advertisements forwarded for publication in the *South Australian Government Gazette* must be PAID FOR PRIOR TO INSERTION; and all notices, from whatever source, should be legibly written on one side of the paper only and sent to **Government Publishing SA** so as to be *received no later than 4 p.m. Tuesday preceding the day of publication. Phone 8207 1045 or Fax 8207 1040. E-mail:* governmentgazette@dpc.sa.gov.au. Send as attachments in Word format. Please include date the notice is to be published and to whom the notice will be charged. The Government Gazette is available online at: www.governmentgazette.sa.gov.au.

MISCELLANEOUS LEGISLATION AND GOVERNMENT PUBLICATIONS PRICES AS FROM 1 JULY 2008

Pages	Main	Amends	Pages	Main	Amends
1-16	2.50	1.15	497-512	34.75	33.75
17-32	3.35	2.10	513-528	35.75	34.50
33-48	4.35	3.10	529-544	37.00	35.75
49-64	5.50	4.20	545-560	38.00	37.00
65-80	6.45	5.35	561-576	38.75	38.00
81-96	7.50	6.20	577-592	40.00	38.50
97-112	8.55	7.30	593-608	41.25	39.75
113-128	9.55	8.40	609-624	42.00	41.00
129-144	10.70	9.45	625-640	43.25	41.50
145-160	11.70	10.50	641-656	44.25	43.25
161-176	12.80	11.50	657-672	44.75	43.75
177-192	13.90	12.60	673-688	46.75	44.75
193-208	15.00	13.80	689-704	47.50	45.70
209-224	15.80	14.60	705-720	48.25	47.00
225-240	16.90	15.60	721-736	50.00	48.00
241-257	18.10	16.50	737-752	50.50	49.00
258-272	19.10	17.60			
			753-768	51.50	50.00
273-288	20.20	18.90	769-784	52.50	51.50
289-304	21.00	19.80	785-800	53.50	52.50
305-320	22.30	20.90	801-816	54.50	53.00
321-336	23.20	21.90	817-832	55.50	54.50
337-352	24.40	23.10	833-848	56.50	55.50
353-368	25.25	24.20	849-864	57.50	56.00
369-384	26.50	25.25	865-880	59.00	57.50
385-400	27.50	26.25	881-896	59.50	58.00
401-416	28.50	27.00	897-912	61.00	59.50
417-432	29.75	28.25	913-928	61.50	61.00
433-448	30.75	29.50	929-944	62.50	61.50
449-464	31.50	30.25	945-960	63.50	62.00
465-480	32.00	31.25	961-976	65.50	63.00
481-496	33.75	32.00	977-992	66.50	63.50
gislation—Acts, Re Subscriptions:					:
Acts					
All Bills as Laid					
Rules and Regulati	ons				
Parliamentary Pap	ers				
Bound Acts					
Index wernment Gazette					
Index vernment Gazette					
Index vernment Gazette Copy					
Index vernment Gazette Copy Subscription					
Index wernment Gazette Copy Subscription unsard Copy					
Index vernment Gazette Copy Subscription nsard Copy					
Index vernment Gazette Copy Subscription nsard Copy Subscription—per se Cloth bound—per vo	ssion (issued weekly) lume				
Index vernment Gazette Copy Subscription nsard Copy Subscription—per se Cloth bound—per vo	ssion (issued weekly) lume				
Index vernment Gazette Copy Subscription msard Copy Subscription—per se Cloth bound—per vo Subscription—per se	ssion (issued weekly) lume				
Index wernment Gazette Copy Subscription Subscription—per se Cloth bound—per vo Subscription—per se gislation on Disk	ssion (issued weekly) lume ssion (issued daily)				
Index	ssion (issued weekly) lume ssion (issued daily)				
Index vernment Gazette Copy Subscription Subscription—per se Cloth bound—per vo Subscription—per se gislation on Disk Whole Database Annual Subscriptio	ssion (issued weekly) lume ssion (issued daily) on for fortnightly upda	ites			28 1 44 19 44 44 44 44 44 19 10 10
Index wernment Gazette Copy Subscription Subscription—per se Cloth bound—per vo Subscription—per se gislation on Disk Whole Database Annual Subscriptio	ssion (issued weekly) lume ssion (issued daily) on for fortnightly upda	ites			28 1 44 19 44 44 44 44 44 19 10 10
Index wernment Gazette Copy Subscription Subscription—per se Cloth bound—per vo Subscription—per se gislation on Disk Whole Database Annual Subscriptio Individual Act(s) in	ssion (issued weekly) lume ssion (issued daily) on for fortnightly upda	ites			28 1 44 19 44 44 44 44 44 19 10 10
Index wernment Gazette CopySubscription Subscription—per se Cloth bound—per vo Subscription—per se gislation on Disk Whole Database Annual Subscriptio Individual Act(s) in mpendium Subscriptions:	ssion (issued weekly) lume ssion (issued daily) on for fortnightly upda ncluding updates	ites			28 1 44 19 44 3 30 1 01 1
Index wernment Gazette CopySubscription Subscription—per se Cloth bound—per vo Subscription—per se gislation on Disk Whole Database Annual Subscription Individual Act(s) in mpendium Subscriptions: Subscriptions	ssion (issued weekly) lume ssion (issued daily) on for fortnightly upda ncluding updates	ites			28 1 44 19 44 3 30 1 01 1 95
Index	ssion (issued weekly) lume ssion (issued daily) on for fortnightly upda ncluding updates	ites			28 1 44 19 44 3 30 1 01 1 95

(Counter Sales	Government Legislation ⁺ Outlet
6	and Mail Orders:	Service SA Customer Service Centre,
		Ground Floor—EDS Centre, 108 North Terrace, Adelaide, S.A. 5000
		Phone: 13 23 24 (local call cost), Fax: (08) 8204 1909
		Postal: G.P.O. Box 1707, Adelaide, S.A. 5001
(Online Shop:	www.shop.service.sa.gov.au
5	Subscriptions and	Government Publishing SA
5	Standing Orders:	Box 9, Plaza Level, Riverside Centre, North Terrace, Adelaide, S.A. 5000
	0	Phone: (08) 8207 1043, (08) 8207 0910, Fax: (08) 8207 1040

FISHERIES MANAGEMENT ACT 2007: SECTION 79

TAKE note that the notice made under section 79 of the Fisheries Management Act 2007, dated 26 May 2009, referring to the Gulf St Vincent Prawn Fishery, is hereby revoked.

Take note that the notice made under section 79 of the Fisheries Management Act 2007, dated 23 December 2008, and published in the *South Australian Government Gazette* on page 2, dated 8 January 2009, being the fourth notice on that page, referring to the Gulf St Vincent Prawn Fishery, is hereby varied such that it will not be unlawful for a person fishing pursuant to a Gulf St Vincent Prawn Fishery Licence to use prawn trawl nets in the area specified in Schedule 1 during the period specified in Schedule 2.

SCHEDULE 1

The waters of the Gulf St Vincent Prawn Fishery, within the following co-ordinates: Commencing at position latitude 35°21.00'S, longitude 138°08.00'E, then to position latitude 35°23.50'S, longitude 138°14.00'E, then to position latitude 35°28.00'S, longitude 138°11.00'E, then to position latitude 35°26.50'S, longitude 138°05.00'E, then returning to position latitude 35°21.00'S, longitude 138°05.00'E.

SCHEDULE 2

From 1830 hours on 27 May 2009 to 0630 hours on 30 May 2009.

Dated 27 May 2009.

K. CROSTHWAITE, General Manager, Fisheries Policy and Programs

FISHERIES MANAGEMENT ACT 2007: SECTION 115

TAKE notice that, pursuant to section 115 of the Fisheries Management Act 2007, Phillip Beasley, 14 Buffalo Crescent, Thurgoona, N.S.W. 2640 (the 'exemption holder'), or a person acting as his agent, is exempt from the notice issued on 23 December 2008 under section 79 of the Fisheries Management Act 2007, but only insofar as the exemption holder shall not be guilty of an offence when targeting Murray Cod (*Maccullochella peelii*) from the waters of the River Murray using a rod and line or a hand line (the 'exempted activity'), subject to the conditions specified in Schedule 1, from 1 June 2009 until 20 June 2009, unless varied or revoked earlier.

SCHEDULE 1

1. All Murray Cod collected pursuant to this notice may only be used for documentary filming purposes only.

2. No Murray Cod or other protected species may be retained by the exemption holder or his agents.

3. All non-native fish must be destroyed and disposed of appropriately.

4. The exemption holder and his agents must take all reasonable steps to minimise any impact on Murray Cod and maximise their survival. Any Murray Cod caught must not be taken out of the water and released as soon as possible to reduce stress on any fish caught.

5. The exemption holder or a person acting as an agent must notify PIRSA Fisheries on 1800 065 522 at least two hours prior to conducting the exempted activity and answer a series of questions about the exempted activity. The exemption holder will need to have a copy of the exemption notice at the time of making the call and be able to provide information about the area and time of the exempted activity, the vehicles and boats involved, the number of agents undertaking the exempted activity and other related questions. Exemption No. 9902239.

6. The exemption holder must provide a written report to the Director of Fisheries, (G.P.O. Box 1625, Adelaide, S.A. 5001) within 14 days of the expiry of this exemption, providing the following details:

- Location of collection.
- Date and time of the collection.
- Number of fish collected.
- Size of fish collected.

• Any mortalities in relation to the exempted activity.

7. The exemption holder should provide to the Director of Fisheries (G.P.O. Box 1625, Adelaide, S.A. 5001) a copy of the documentary upon its completion.

8. While engaged in the exempted activity the exemption holder or agent must be in possession of a copy of this notice and such a notice must be produced to a PIRSA Fisheries Compliance Officer if requested.

9. The exemption holder must not contravene or fail to comply with the Fisheries Management Act 2007 or any regulations made under that Act, except where specifically exempted by this notice. Dated 29 May 2009.

W. ZACHARIN, Director of Fisheries

FISHERIES MANAGEMENT ACT 2007: SECTION 79

TAKE note that the notice made under section 79 of the Fisheries Management Act 2007, dated 26 May 2009, referring to the Spencer Gulf Prawn Fishery, is hereby revoked.

Take note that the notice made under section 79 of the Fisheries Management Act 2007, dated 29 October 2008, published in the *South Australian Government Gazette*, referring to the Spencer Gulf Prawn Fishery, is hereby varied such that it will be unlawful for a person fishing pursuant to a Spencer Gulf Prawn Fishery Licence to use prawn trawl nets in the areas specified in Schedule 1, during the period specified in Schedule 2.

SCHEDULE 1

The waters of the Spencer Gulf Prawn Fishery that are:

1. North of the following co-ordinates: Commencing at position latitude $33^{\circ}37.30'$ S, longitude $137^{\circ}13.00'$ E, then to position latitude $33^{\circ}43.30'$ S, longitude $137^{\circ}24.10'$ E, then to position latitude $33^{\circ}34.20'$ S, longitude $137^{\circ}29.20'$ E, then to position latitude $33^{\circ}34.20'$ S, longitude $137^{\circ}34.00'$ E, then to position latitude $33^{\circ}38.30'$ S, longitude $137^{\circ}34.00'$ E, then to position latitude $33^{\circ}46.30'$ S, longitude $137^{\circ}44.00'$ E, then to position latitude $33^{\circ}46.30'$ S, longitude $137^{\circ}44.00'$ E.

2. South of the following co-ordinates: Commencing at position latitude $33^{\circ}41.00'$ S, longitude $137^{\circ}06.30'$ E, then to position latitude $33^{\circ}51.90'$ S, longitude $137^{\circ}15.30'$ E, then to position latitude $33^{\circ}52.90'$ S, longitude $137^{\circ}12.20'$ E, then to position latitude $34^{\circ}22.00'$ S, longitude $137^{\circ}15.20'$ E, then to position latitude $34^{\circ}22.00'$ S, longitude $136^{\circ}58.00'$ E, then to position latitude $34^{\circ}22.00'$ S, longitude $136^{\circ}58.00'$ E, then to position latitude $34^{\circ}22.00'$ S, longitude $136^{\circ}44.00'$ E, then to position latitude $34^{\circ}17.00'$ S, longitude $136^{\circ}44.00'$ E, then to position latitude $34^{\circ}06.00'$ S, longitude $136^{\circ}50.00'$ E, then to position latitude $33^{\circ}53.00'$ S, longitude $136^{\circ}36.00'$ E, then to position latitude $33^{\circ}53.00'$ S, longitude $136^{\circ}36.00'$ E, then to position latitude $33^{\circ}53.00'$ S, longitude $136^{\circ}36.00'$ E, then to position latitude $33^{\circ}53.00'$ S, longitude $136^{\circ}36.00'$ E, then to position latitude $33^{\circ}53.00'$ S, longitude $136^{\circ}36.00'$ E, then to position latitude $33^{\circ}53.00'$ S, longitude $136^{\circ}36.00'$ E, then to position latitude $33^{\circ}53.00'$ S, longitude $136^{\circ}36.00'$ E, then to position latitude $33^{\circ}53.00'$ S, longitude $136^{\circ}36.00'$ E.

3. Within the following co-ordinates: Commencing at position latitude 33°46.20'S, longitude 137°30.50'E, then to position latitude 33°48.00'S, longitude 137°33.30'E, then to position latitude 33°53.80'S, longitude 137°27.50'E, then to position latitude 33°51.70'S, longitude 137°24.30'E, then returning to position latitude 33°46.20'S, longitude 137°30.50 E

SCHEDULE 2

From 1830 hours on 29 May 2009 to 0600 hours on 30 May 2009.

Dated 29 May 2009.

K. CROSTHWAITE, General Manager, Fisheries Policy and Programs

FISHERIES MANAGEMENT ACT 2007: SECTION 79

TAKE NOTE that the notice made under Section 79 of the Fisheries Management Act 2007, dated 29 October 2008, published in the *South Australian Government Gazette*, referring to the Spencer Gulf Prawn Fishery, is hereby varied such that it will be unlawful for a person fishing pursuant to a Spencer Gulf Prawn Fishery Licence to use prawn trawl nets in the areas specified in Schedule 1, during the period specified in Schedule 2.

SCHEDULE 1

The waters of the Spencer Gulf Prawn Fishery that are:

1. North of the following co-ordinates: Commencing at position latitude $33^{\circ}37.30'$ S, longitude $137^{\circ}13.00'$ E, then to position latitude $33^{\circ}43.30'$ S, longitude $137^{\circ}24.10'$ E, then to position latitude $33^{\circ}34.20'$ S, longitude $137^{\circ}29.20'$ E, then to position latitude $33^{\circ}34.20'$ S, longitude $137^{\circ}34.00'$ E, then to position latitude $33^{\circ}38.30'$ S, longitude $137^{\circ}34.00'$ E, then to position latitude $33^{\circ}46.30'$ S, longitude $137^{\circ}44.00'$ E, then to

2. South of the following co-ordinates: Commencing at position latitude 33°41.00'S, longitude 137°06.30'E, then to position latitude 33°51.90'S, longitude 137°15.30'E, then to position latitude 33°52.90'S, longitude 137°12.20'E, then to position latitude 33°57.90'S, longitude 137°15.20'E, then to longitude 136°58.00'E, position latitude 34°13.00'S, then to position latitude 34°30.00'S, longitude 136°58.00'E, then to position latitude 34°30.00'S, longitude 136°37.00'E, then to position latitude 34°13.00'S, longitude 136°37.00'E, then to position latitude 34°06.00'S, longitude 136°50.00'E, then to position latitude 33°53.00'S, longitude 136°36.00 E.

3. Within the following co-ordinates: Commencing at position latitude 33°46.20'S, longitude 137°30.50'E, then to position latitude 33°48.00'S, longitude 137°33.30'E, then to position latitude 33°53.80'S, longitude 137°27.50'E, then to position latitude 33°51.70'S, longitude 137°24.30'E, then returning to position latitude 33°46.20'S, longitude 137°30.50 E.

SCHEDULE 2

From 1830 hours on 30 May 2009 to 0600 hours on 31 May 2009.

Dated 30 May 2009.

K. CROSTHWAITE, General Manager, Fisheries Policy and Programs

FISHERIES MANAGEMENT ACT 2007: SECTION 115

TAKE notice that pursuant to section 115 of the Fisheries Management Act 2007, Brian Thompson, 3/50 Main Street, Normanville, S.A. 5204, (the 'exemption holder'), or a person acting as his agent, is exempt from section 70 of the Fisheries Management Act 2007, but only insofar as the exemption holder may survey inland native fish species from waters listed in Schedule 1 (the 'exempted activity'), using the gear specified in Schedule 2, subject to the conditions specified in Schedule 3, from 1 June 2009 until 31 May 2010, unless varied or revoked earlier.

SCHEDULE 1

Inland waters and tributaries of the Fleurieu Peninsula, excluding waters and tributaries of the River Murray Protected Area under the River Murray Act 2003.

SCHEDULE 2

- Bait Traps
- Dip Nets

Torches

SCHEDULE 3

1. All native fish species (including trout) must be released to the water as soon as possible after data collection.

2. All non-native fish species must not be returned to the water and must be disposed of appropriately.

3. The exemption holder must provide a report in writing detailing the outcomes of the research and the collection of organisms pursuant to this notice to the Director of Fisheries, (G.P.O. Box 1625, Adelaide, S.A. 5001) within 14 days of the expiry of this notice, giving the following details:

- the date and location of collection;
- the gear used during collection
- the description of all species collected (fish, invertebrates, turtles);
- the number of each species collected; and
- any other information regarding size, breeding or anything deemed relevant or of interest that is able to be volunteered.

4. Before conducting the exempted activity, the exemption holder must contact the PIRSA Fisheries Compliance Unit on 1800 065 522 and answer a series of questions about the exempted activity. You will need to have a copy of your exemption with you at the time of making the call, and be able to provide information about the area and time of the exempted activity, the vehicles and/or boats involved, the number of agents undertaking the exempted activity and other related issues. Exemption No. 9902243.

5. While engaged in the exempted activity, the exemption holder must be in possession of a copy of this notice. Such notice must be produced to a PIRSA Fisheries Compliance Officer if requested.

6. The exemption holder must not contravene or fail to comply with the Fisheries Management Act 2007 or any regulations made under that Act, except where specifically exempted by this notice. Dated 31 May 2009.

W. ZACHARIN, Director of Fisheries

FISHERIES MANAGEMENT ACT 2007: SECTION 79

TAKE notice that pursuant to section 79 of the Fisheries Management Act 2007, it is hereby declared that it shall be unlawful for any persons to engage in the act of, or an act preparatory to or involved in, taking of species of the family cephalopoda (squid, cuttlefish and octopus) from those waters specified in Schedule 1, during the period specified in schedule 2.

SCHEDULE 1

All waters of Spencer Gulf within an area bounded by a line commencing at Point Lowly lighthouse, then following the geodesic between that point and the southern end of the Port Bonython jetty, then following the geodesic between that point and the eastern most point of the BHP jetty near Whyalla, position latitude 33°02.3'S, longitude 137°35.95'E, then following the jetty to the high water mark at the base of the jetty, then following the high water mark along the shoreline in a generally easterly direction back to the point of commencement.

SCHEDULE 2

From 29 May 2009 to 28 May 2010.

Dated 31 May 2009.

W. ZACHARIN, Director of Fisheries

GEOGRAPHICAL NAMES ACT 1991 Corrigendum

CORRIGENDUM

Notice of Declaration of Names of Places

IN the *Government Gazette* of 27 March 2003, page 1184, fourth notice appearing, the list of declared locality names for Mid Murray Council *should* have included **JULANKA HOLDINGS**.

Dated 26 May 2009.

P. M. KENTISH, Surveyor-General

DTEI.22-413/07/0032

2283

HEALTH CARE ACT 2008

Fees and Charges

I, JANE LOMAX-SMITH, Acting Minister for Health, hereby give notice pursuant to section 44 of the Health Care Act 2008, of the fees in the list attached to apply to a Medicare patient who is not a compensable patient:

These charges will operate from 1 July 2009 to 30 June 2010.

Dated 27 May 2009.

JANE LOMAX-SMITH, Acting Minister for Health

1—Interpretation

(1) unless the contrary intention appears—

admitted patient means a patient of a public hospital site who has undergone the formal admission process of the public hospital site;

Commonwealth benefit, in relation to a patient, means the aggregate of the following amounts:

- (a) the maximum amount (expressed on a daily basis) payable as an age pension under the Social Security Act 1991 of the Commonwealth to a person who is not a member of a couple within the meaning of that Act, excluding the amount of any pharmaceutical allowance payable under that Act; and
- (b) —
- (i) if the patient receives rent assistance under that Act—the amount (expressed on a daily basis) received; or
- (ii) if the patient is not entitled to an age pension or disability support pension under that Act—the maximum amount (expressed on a daily basis) payable as rent assistance under that Act;

hospital in the home service, in relation to a public hospital site, means treatment or care provided by the public hospital site to a patient at a location outside of the public hospital site's premises (being treatment or care provided as a direct substitute for treatment or care that would normally be provided as an inpatient service on the public hospital site's premises);

incorporated hospital means a hospital incorporated under the *Health Care Act 2008;*

long stay patient means a patient who has been an admitted patient in a public hospital site for a continuous period exceeding 35 days;

Medicare patient means a patient who is an eligible person for the purpose of receiving medical benefits under the *Health Insurance Act* 1973 of the Commonwealth;

overnight stay patient means an admitted patient of a public hospital site who remains an admitted patient of the public hospital site until a day subsequent to the day of his or her admission;

patient means a person to whom a public hospital site provides medical or diagnostic services or other treatment or care and includes a person to whom a public hospital site provides outreach services;

private, in relation to a patient, connotes that the patient receives medical or diagnostic services from a medical practitioner selected by the patient;

public, in relation to a patient, connotes that the patient receives medical or diagnostic services from a medical practitioner selected by the public hospital site;

public hospital site means a hospital facility which is operated by and is part of an incorporated hospital and which can have buildings and facilities at more than one location in the State;

same day patient means an admitted patient of a public hospital site who, on the same day, is both admitted to and leaves the care of the public hospital site (whether on formal discharge by the public hospital site or voluntary discharge by the patient);

single room, in relation to the accommodation of a patient, means the accommodation of the patient in a room in which he or she is the only patient.

- (2) a patient will be regarded as being acutely ill during a particular period if a medical practitioner has certified that the patient will require extensive medical treatment and supervision during that period.
- (3) A certificate referred to in subsection (2) remains in force for the period specified in the certificate (not exceeding 30 days) or, if no period is specified, for a period of 30 days.

1—Fees for services provided to Medicare patients

- (1) The fee to be charged by a public hospital site for a service of a kind set out in the Schedule provided to a Medicare patient who is not a compensable patient is as set out in the Schedule.
- (2) A person who is—
 - (a) a resident of a State or Territory of the Commonwealth other than South Australia; or
 - (b) a member of the armed forces of the Commonwealth; or
 - (c) entitled to a benefit under the *Veterans' Entitlements Act 1986* of the Commonwealth,

may, with the approval of the Minister, be released from liability to pay the fees contained in the schedule.

(3) A public hospital site may remit the whole or part of a fee payable to it in order to alleviate financial hardship.

Schedule—Fees for services provided to Medicare patients by incorporated hospitals and public hospital sites

			Fee (per day)
1		e accommodation, maintenance, care and treatment at c hospital site of a public overnight stay patient	no fee
2		e accommodation, maintenance and care at a public Il site of a private overnight stay patient—	
	(a)	where the patient requests and subsequently receives single room accommodation	\$506.00
	(b)	in any other case	\$294.00
3		e accommodation, maintenance, care and treatment at c hospital site of a public patient who is a same day	no fee
4		e accommodation, maintenance and care at a public Il site of a private patient who is a same day patient—	
	(a)	for gastro-intestinal endoscopy or other minor surgical and non-surgical procedures that do not normally require an anaesthetic (Band 1)	\$213.00
	(b)	for procedures (other than Band 1 procedures) carried out under local anaesthetic with no sedation given where the actual time in the theatre is less than one hour (Band 2)	\$243.00
	(c)	for procedures (other than Band 1 procedures) carried out under general or regional anaesthesia or intravenous sedation where the actual time in the theatre is less than one hour (Band 3)	\$268.00
	(d)	for any procedures carried out under general or regional anaesthesia or intravenous sedation where the actual time in the theatre is one hour or more (Band 4)	\$294.00
5		e accommodation, maintenance, care and treatment at c hospital site of a public long stay patient who is r ill	No fee
6		e accommodation, maintenance, care and treatment at c hospital site of a public long stay patient who is not ill	87.5 per cent of the Commonwealth benefit
7		accommodation, maintenance and care at a public I site of a private long stay patient who is not acutely ill	\$100.00 plus 87.5 per cent of the Commonwealth benefit

Fee (per day) For hospital in the home services provided by a public hospital 8 site to a private patient

\$180.00 (maximum fee per day)

RELEVANT ACT: Health Care Act 2008 Fees for Private Patients in Public Hospitals

					Current Year Budget		Current Ye	Current Year Revised	Next Year B on 3.1% it	Next Year Budget (based on 3.1% indexation)		Next Yea	Next Year Revised			
Section of Act/ Regulation	Description of Fee or Charge	GST Status (1)	Date Last Changed	Current Fee (2) 2008-09 \$	Activity 2008-09	Revenue 2008-09 \$	Activity 2008-09	Revenue 2008-09 \$	Activity 2009-10	Revenue 2009-10 \$	Proposed Fee (2) 2009-10 S	Activity 2009-10	Revenue 2009-10 \$	Fee Increase \$	rease %	
Schedule 1 - Fees for services provided to Medicare patients by recognised hospitals 2 (a).	For the accommodation, maintencance and care at a renginised hospital of a private overnight stay patient - where the patient requests and momenomination	GST Free	1/07/2007	494	°	0	0	0	0	0	506.00	°	0	12.00	2.43%	
Schedule 1 - Fees for services provided to Medicare patients by recognised hospitals 2 (b).		GST Free	1/07/2007	287	99,452	32,660,037	112,900	37,076,360	99,452	33,672,498	294.00	121,900	41,007,160	7.00	2.44%	
Schedule 1 - Fees for services provided to Medicare patients by recognised hospitals 4.			1/07/2007		13,209	3,529,652	13,100	3,500,526	13,209	3,639,071	0.00	14,100	3,776,728	0.00	9600.0	
Schedule 1 4 (a)	Band 1	GST Free	1/07/2007	208	See Above	See Above	0	0	0	0	213.00	0	0	5.00	2.40%	
Schedule 1 4 (b)	Band 2	GST Free	1/07/2007	237	See Above	See Above	0	0	0	0	243.00	0	0	6.00	2.53%	
Schedule 1 4 (Band 3	GST Free	1/07/2007	261	See Above	See Above	0	0	0	0	268.00	0	0	7.00	2.68%	
Schedule 1 4	Band 4	GST Free	1/07/2007	287	See Above	See Above	0	0	0	0	294.00	0	0	7.00	2.44%	
Schedule 1 - Fees for services provided to Medicare patients by recognised hospitals 7.	For the accommodation, maintenance and care at a recognised hospital of a private long stay patient who is not acutely ill	GST Free	1/07/2007	97.5	30,552	2,978,820	35,000	3,412,500	30,552	3,071,163	100.00	37,800	3,693,737	2.50	2.56%	
Schedule 1-Fees for services For inospital in the home provided to Medicare patients services provided by a by recognised hospitalis 8. patient (maximum fee p 8.	For hospital in the home services provided by a recognised hospital to a private patient (maximum fee per day)	GST Free	1/07/2006	173	0	0	0	ö	0	0	180.00	0	0	7.00	4.05%	This fee is not indexed by the 2.5% CPI rate. The Hospital in the Home fee is determined through negotiations between SA Health and private health insurance funds.
TOTAL FOR ACT						39,168,509		43,989,386		40,382,733			48,477,624			

Attachment A

Notes:

Record GST Status: GST exempt or subject to GST.
 All fees quoted should be exclusive of GST.

ш
F
4
5
H
S
ADJUSTMENT OF REVENUE FORWARD ESTIMATE:
R
◄
>
2
5
0
щ
ш
5
₹
Π
5
ш
2
5
0
F
z
ш
⋝
F
S
5
5
4

S

	es
	Entiti
	Icalth
	Other H
	and
alth	Regions
LIO: Healt	Health 1
DRTFOLI	VCY:]
PORT	AGEN

Regulated fees and charges collected under the: <i>Health Care Act 2008</i>	2007-08 \$000s	2008-09 S000s	2009-10 \$000s	2010-11 \$000s	2011-12 \$000s	2012-13 S000s	
A. Actual result for 2007-08	N/A						
B. Total estimated revenue from fees and charges under the act as per 2008-09 Fees and Charges Submission		39,198.00	40,387.00	41,614.00	42,904.43	44,234.46	
C. Adjustments to revenue estimates during 2008-09 ⁽¹⁾		8,200.00	8,405.00	8,615.00	8,831.00	9,104.76	9,104.76 DOHR1583, d_2793
D. Current estimated revenue from fees and charges under the act $(B + C)$		47,398.00	48,792.00	50,229.00	51,735.43	53,339.23	
<i>E.</i> Proposed adjustment to revenue estimates due to increase in fees and charges "price" by 2.5% , incremental to existing forward estimate assumption of 3.1% ⁽²⁾ .			-283.95	-292.31	-301.08	-310.41	-310.41 (price journal)
F. Proposed adjustment to revenue forward estimates due to expected changes in volume of fee and charge transactions		1		1	I]	(volume journal)
G. Proposed Revenue Forward Estimates $(D + E + F)$		47,398.00	48,508.05	49,936.69	51,434.35	53,028.82	
H. Net budget improvement/(deterioration)(G - D = E + F)		1	-283.95	-292.31	-301.08	-310.41	

Revisions for price increases approved by Cabinet during 2008-09 or Mid-Year Budget Review volume adjustments, prior to 2.5% price increase in 2009-10.
 E divided by D = 0.9% - refer to section 4.5.2 for further explanation.

Attachment B

HEALTH CARE ACT 2008

Fees and Charges

I, JOHN HILL, Minister for Health, hereby give notice pursuant to section 59 of the Health Care Act 2008, of the following fees to apply for ambulance services:

These charges will operate from 1 July 2009 to 30 June 2010

Emergency 1 call out fee	742.00
Emergency 2 call out fee	535.00
Non Emergency Fee	165.00
Per Kilometre Charge	4.30

These charges will be Goods and Services Tax (GST) free where the service is in the course of treatment of a patient who pays for the supply of the ambulance service. GST may be charged in addition to the above amounts in circumstances where the Commissioner of Taxation has ruled that the services are not GST-free, for example, for services contracted by a hospital.

Dated 13 May 2009.

JOHN HILL, Minister for Health

\$

HEALTH CARE ACT 2008

Fees and Charges

I, JOHN HILL, Minister for Health, hereby give notice pursuant to the Health Care Act 2008, of the following fees to apply for the purpose of private hospital licensing:

These charges will operate from 1 July 2009 to 30 June 2010.

	\$
Licence application fee (section 80 (2))	188.00
Fee for grant of licence (section 81 (3))	188.00
Annual licence fee (section 84 (2))	188.00
Application fee for transfer of licence (section 85 (2))	26.75

Dated 13 May 2009.

JOHN HILL, Minister for Health

HEALTH CARE ACT 2008

Fees and Charges

I, JOHN HILL, Minister for Health, hereby give notice pursuant to section 58 of the Health Care Act 2008, of the following fee to apply for the application of a non emergency ambulance licence:

These charges will operate from 1 July 2009 to 30 June 2010.

Application fee for licence—\$141.00

Dated 13 May 2009.

JOHN HILL, Minister for Health

HEALTH CARE ACT 2008

Fees and Charges

I, JOHN HILL, Minister for Health, hereby give notice pursuant to section 44 of the Health Care Act 2008, of the fees in the list attached to apply to a compensable patient:

These charges will operate from 1 July 2009 to 30 June 2010.

Dated 13 May 2009.

JOHN HILL, Minister for Health

Interpretation

(1) unless the contrary intention appears-

Act means the Health Care Act 2008;

admission means the formal administrative process of a public hospital site by which a patient commences a period of treatment, care and accommodation in the public hospital site;

admitted, in relation to a patient, means a patient who has undergone the formal admission process of a public hospital site;

compensable patient means a patient receiving services from a public hospital site who is, or may be, entitled to payment, or has received payment, by way of compensation in respect of the injury, illness or disease for which the patient is receiving those services;

day means 24 hours (whether a continuous period or in aggregate);

discharge means the formal administrative process of a public hospital site by which a patient ceases a period of treatment, care and accommodation in that public hospital site;

discharged, in relation to a patient, means a patient who has undergone the formal discharge process of a public hospital site;

health professional includes a person employed to provide training or instruction to patients or their carers in relation to patient treatment and care;

incorporated hospital means a hospital incorporated under the *Health Care Act* 2008.

Medicare patient means a patient who is an eligible person for the purposes of receiving medical benefits under the *Health Insurance Act 1973* of the Commonwealth;

non-admitted, in relation to a patient, means a patient who is not an admitted patient;

outreach service, in relation to a public hospital site, means treatment or care provided by the public hospital site to a non-admitted patient at a location outside the public hospital site premises (being treatment or care provided as a direct substitute for treatment or care that would normally be provided on the public hospital site premises);

patient means a person to whom a public hospital site provides treatment or care (including outreach services or domiciliary maintenance and care);

private, in relation to a patient, connotes that the patient receives medical or diagnostic services from a medical practitioner selected by the patient;

public, in relation to a patient, connotes that the patient receives medical or diagnostic services from a medical practitioner selected by the public hospital site of which he or she is a patient;

[4 June 2009

public hospital site means a hospital facility which is operated by and is part of an incorporated hospital and which can have buildings and facilities at more than one location in the State;

retrieval team means a team of health professionals, at least one of whom is a medical practitioner, with specialist expertise in the treatment and care of seriously ill or seriously injured patients during transportation;

salaried medical officer, in relation to a public hospital site, means a medical practitioner who is employed by the employing authority under the *Health Care Act 2008*.

Determination of fees

Fees

- (1) Subject to subsection (3) and (4), the fee to be charged by a public hospital site for services of a kind set out in Schedule 1 provided to an admitted patient—
 - (a) who is a compensable patient; or
 - (b) who is not a Medicare patient,

is the fee set out in, or determined in accordance with, that Schedule.

- (2) Subject to subsection (3) and (4), the fee (or, where specified, the maximum fee) to be charged by a public hospital site for services of a kind set out in Schedule 2 provided to a non-admitted patient—
 - (a) who is a compensable patient; or
 - (b) who is not a Medicare patient,

is the fee set out in, or determined in accordance with, that Schedule.

- (3) Subject to subsection (4), the fee (or, where specified, the maximum fee) to be charged by a public hospital site for services of a kind set out in Schedule 3 provided to a patient—
 - (a) who is a compensable patient; or
 - (b) who is not a Medicare patient,

is the fee set out in, or determined in accordance with, that Schedule.

- (4) The fee to be charged by a public hospital site for services of a kind set out in Schedule 3A provided to a public patient—
 - (a) who is not a compensable patient; and
 - (b) who is not a Medicare patient,

is the fee set out in, or determined in accordance with, that Schedule.

Waiver or remission of fees

A public hospital site may waive payment of, or remit, the whole or any part of a fee payable to it.

Schedule 1— Incorporated hospitals and public hospital sites: fees for admitted patients

1—Interpretation

(1) In this Schedule, unless the contrary intention appears—

AR-DRG means Australian Refined Diagnosis Related Group;

leave hour means an hour for which an admitted patient of a public hospital site is on leave from the public hospital site without being discharged from the public hospital site;

maintenance care (formerly Nursing Home Type care) means treatment and care of an admitted patient in which the treatment goal is to prevent deterioration in the patient's health or ability to function and where care over an indefinite period, but not further complex assessment or stabilisation, is required;

Manual means the *Australian Refined Diagnosis Related Groups, Version 5.0, Definitions Manual*, published in 2002 by the Commonwealth Department of Health and Ageing;

non-teaching, in relation to a public hospital site, means a public hospital site listed in the first column of the table in Schedule 4 whose classification in relation to the provision of services to admitted patients is specified in the fourth column of the table as Non-teaching;

rehabilitation, or *rehabilitation care*, means the treatment and care of a patient with an impairment, disability or handicap in which the treatment goal is to improve the ability of the patient to function;

rounded to the nearest hour, in relation to the determination of a number of hours, means that where a number of hours includes a fraction of an hour, the number is to be rounded up to the nearest whole hour if the fraction consists of 30 minutes or more and rounded down to the nearest whole hour (or, where necessary, to zero) if the fraction consists of less than 30 minutes;

teaching, in relation to a public hospital site, means a public hospital site listed in the first column of the table in Schedule 4 whose classification in relation to the provision of services to admitted patients is specified in the fourth column of the table as Teaching.

- (2) For the purposes of this Schedule—
 - (a) AR-DRG reference numbers or descriptions are as set out in the Manual; and
 - (b) terms and abbreviations used in AR-DRG descriptions have the meanings given by the Manual.
- (3) A reference in this Schedule to a Table of a specified number in this Schedule is a reference to the Table of that number in clause 9.

[4 June 2009

2—Determination of applicable AR-DRG

For the purposes of this Schedule, the AR-DRG applicable to a patient must be determined in accordance with the guidelines contained in *South Australian Morbidity Coding Standards and Guidelines (Inpatients),* effective 1 July 2006, *published by the Department of Health.*

3—Standard fee for admitted patients

Subject to this Schedule, the fee to be charged by a public hospital site for a period of treatment, care and accommodation of an admitted patient to whom an AR-DRG specified in the first and second columns of Table 3 in this Schedule is applicable must be calculated as follows:

 $Fee = Price \times Cost Weight$

where----

- (a) the *Price* is the price specified in the second column of Table 1 in this Schedule according to the public hospital site classification (teaching or non-teaching) specified in the first column of the Table; and
- (b) the Cost Weight is the cost weight specified in the third, fourth, fifth or sixth column of Table 3 in this Schedule according to the public hospital site classification (teaching or non-teaching) and patient classification (public or private) specified in those columns for the AR-DRG applicable to the patient.

5—Fee for rehabilitation or maintenance care

Despite clause 3, the fee to be charged by a public hospital site for a period of treatment, care and accommodation of an admitted patient where the treatment and care consists of rehabilitation or maintenance care must be calculated as follows:

Fee = Price \times LOS

where----

- (a) the *Price* is the price specified in the third or fourth column of Table 2 in this Schedule according to the public hospital site classification (teaching or non-teaching) specified in those columns, the patient classification (public or private) specified in the first column and the type of treatment or care specified in the second column, of the Table; and
- (b) the *LOS* (length of stay) means the number of hours (rounded to the nearest hour) between—
 - the admission of the patient to the public hospital site or, where the patient receives maintenance care, the commencement of maintenance care, whichever is the later; and

(ii) the discharge of the patient from the public hospital site,

excluding any leave hours (rounded to the nearest hour) for the patient during that period, expressed as a figure in days (including parts of days) and rounded up to the nearest whole day.

6—Medical or diagnostic services not included in fees for private patients

In the case of a private patient, a fee determined in accordance with this Schedule does not include a fee for the cost of medical or diagnostic services provided by a medical practitioner selected by the patient.

7—Retrieval fee (admitted patients)

Where a retrieval team provided by a public hospital site monitors and treats a seriously ill or seriously injured admitted patient of that or any other public hospital site during the transportation of the patient to the public hospital site or to another facility of the public hospital site, the fee to be charged by the public hospital site providing the retrieval team is as follows:

Provision of retrieval team—\$1 952

8—Transportation fee

- (1) Where, in addition to providing a service referred to in this Schedule, a public hospital site transports, or arranges for the transportation of, a patient to or from (or between different facilities of) the public hospital site, the public hospital site may charge an additional fee equal to the cost to the public hospital site of providing, or arranging for the provision of, that transportation.
- (2) Subclause (1) does not apply to the transportation of a patient with a retrieval team provided by the public hospital site.

9—Other fees

(1) Pharmaceutical Reform arrangements

For public hospital sites participating in the pharmaceutical reform arrangements under the agreement between the South Australian and the Australian Government the following fees apply for pharmaceuticals provided to admitted patients on discharge:

(i) the community co-payment rate for pharmaceuticals as set under the Commonwealth *National Health Act 1953* each year on 1 January will apply for the supply of prescription items (per item).

Note: for Compensable patients only the community general patient co-payment rate applies.

- (ii) Compensable patients will be charged an amount for non-Pharmaceutical Benefit Scheme items supplied that equates to the actual cost of the item
- (iii) Non-Medicare patients will be charged an amount for non-Pharmaceutical Benefit Scheme and Pharmaceutical Benefit Scheme items supplied that equates to the actual cost of the items

10 —Tables

Table 1: Prices				
Public Hospital Site Classification	Price			
Teaching Hospital	\$5 341			
Non-teaching Hospital	\$3 652			

Table 2: Rehabilitation and Maintenance Care Fees

Dublic on		Price (per day)			
Public or Private Patient	Type of Treatment	Teaching Hospital	Non- teaching Hospital		
Public	Maintenance care	\$260	\$260		
Private	Maintenance care	\$256	\$256		
Public	Rehabilitation—Spinal	\$1 429	\$1 312		
Private	Rehabilitation—Spinal	\$1 322	\$1 215		
Public	Rehabilitation—Stroke, Acquired Brain Injury, Amputee	\$834	\$766		
Private	Rehabilitation—Stroke, Acquired Brain Injury, Amputee	\$771	\$709		
Public	Rehabilitation—Other	\$597	\$549		
Private	Rehabilitation—Other	\$553	\$507		

Table 3:Cost Weight Table for All Incorporated Hospitals and
Public Hospital Sites

		Cost Weight			
		Teaching Hospitals Non-Teaching Hospitals			ing Hospitals
AR-DRG	AR-DRG Description	Public Patient	Private Patient	Public Patient	Private Patient
A01Z	Liver Transplant	26.7447	17.9685	28.0231	17.9706
A03Z	Lung Or Heart/Lung Transplant	26.1112	18.1300	31.6783	22.2710
A05Z	Heart Transplant	38.4142	24.9378	54.6844	36.7734
A06Z	Tracheostomy Or Ventilation>95				
A07Z	Allog Bone Marrow Transplant	21.8617	16.7272	24.7503	18.7291
A08A	Auto Bone Marrow Transplatt	17.4102	14.0706	0.0000	0.0000
A08B	Auto Bone Marrow Transpint-Occ	9.8480	7.7753	12.5327	10.2696
A09A	Renal Transplant+Pancreas/+Ccc	3.4584	2.8517	5.3546	4.4262
A09B	Renal Transplant -Pancreas-Ccc	11.4382	8.3723	13.5734	9.7882
A40Z	-	6.7374	4.9213	7.9698	5.8116
A402 A41A	Ecmo - Cardiac Surgery	40.0843	27.0218	0.0000	0.0000
A41A A41B	Intubation Age<16+Cc	6.1822	4.5985	2.4826	1.7787
	Intubation Age<16-Cc	2.5330	1.9484	1.4808	1.0389
B01Z	Ventricular Shunt Revision	2.3466	1.5563	0.0000	0.0000
B02A	Craniotomy + Ccc	8.1805	5.7133	9.9889	6.6952
B02B	Craniotomy + Smcc	4.8856	3.2751	5.5330	3.4689
B02C	Craniotomy – Cc	3.7505	2.4447	4.4905	2.6719
B03A	Spinal Procedures + Cscc	5.5414	3.7738	6.7818	4.2676
B03B	Spinal Procedures - Cscc	2.8970	1.7846	3.2074	1.8203
B04A	Extracranial Vascular Pr +Cscc	3.4423	2.4302	4.0089	2.7149
B04B	Extracranial Vascular Pr -Cscc	1.9246	1.3048	2.3868	1.5281
B05Z	Carpal Tunnel Release	0.4661	0.3121	0.5667	0.3532
B06A	Cbl Psy,Mus Dysy,Npthy Pr+Cscc	4.4413	3.2107	6.0210	4.6133
B06B	Cbl Psy,Mus Dysy,Npihy Pr-Cscc	1.1693	0.7850	1.0841	0.6745
B07A	Prphl & Crani Nerv & Oth Pr+Cc	2.9750	2.0750	3.4687	2.3683
B07B	Prphl & Crani Nerv & Oth Pr-Cc	1.0635	0.7324	1.2359	0.7881
B40Z	Plasmapheresis + Neurolgcl Dis	0.7577	0.5952	0.6821	0.5468
B41Z	Telemetric Eeg Monitoring	1.1677	0.7928	0.0000	0.0000
B60A	Estab Para/Quad+/-Or Pr+Ccc	7.8764	6.1126	8.3577	6.3952
B60B	Estab Para/Quad+/-Or Pr-Ccc	2.3430	1.8174	2.2000	1.7108
B61A	Spinal Cord Cond+/-Or Pr +Cscc	7.6812	5.7754	6.1738	4.6397
B61B	Spinal Cord Cond+/-Or Pr -Cscc	2.3031	1.6150	1.6067	1.0604
B62Z	Admit For Apheresis	0.2654	0.1998	0.3970	0.3045
B63Z	Dmntia&Chrnic Disturb Crbrl Fn	2.3998	1.9559	3.3519	2.8008
B64A	Delirium+Ccc	2.7430	2.0808	3.2554	2.5078
B64B	Delirium-Ccc	1.1957	0.9030	1.5626	1.2216
B65Z	Cerebral Palsy	0,4985	0.3690	0.7420	0.5752
B66A	Nervous System Neoplasm+Cscc	2.2513	1.7831	2.8793	2.2826
B66B	Nervous System Neoplasm-Cscc	0.8857	0.6494	1.5633	1.2403
B67A	Degnity Nerv Sys Dis+Cscc	2.8845	2.2662	4.0585	3.1156
B67B	Degnity Nerv Sys Dis A>59-Cscc	1.1107	0.8405	1.4255	1.1544
B67C	Degnity Nerv Sys Dis A<60-Cscc	0.4352	0.3068	0.6751	0.5147
B68A	Mit Scirosis&Cerebel Ataxia+Cc	2.3396	1.7810	2.5743	
B68B	Mit Schosis&Cerebel Ataxia-Cc	0.3891	0.2798		2.0104
B69A	Tia & Precerebral Occlusn+Oscc			0.4618	0.3276
B69B	Tia & Precerebral Occlush-Oscc	1.3163	1.0030	1.5112	1.1652
870A	Stroke +Ccc	0.6019	0.4150	0.7087	0.5150
B70B	Stroke +Scc	4.1489	3.3272	5.2601	4.2230
B70C	Stroke Cscc	2.2686	1.7914	2.7013	2.1468
B70D		1.3642	0.9889	1.7568	1.3553
	Stroke Died/Transferred<5 Days	0.6483	0.4377	0.5786	0.3808
B71A	Cranial & Periphi Nerv Dsrd+Cc	1.7546	1.2966	2.0016	1.5324

		Cost Weight			
		Teaching H			ing Hospitals
		Public	Private	Public	Private
AR-DRG	AR-DRG Description	Patient	Patient	Patient	Patient
B71B	Cranial & Periphi Nerv Dsrd-Co	0.3499	0.2479	0.4558	0.3426
B72A	Nrvs Sys Inf Ex Vrl Mngts+Cscc	4.1059	3.0712	4.8428	3.6065
B72B	Nrvs Sys Inf Ex Vrl Mngts-Cscc	1.5905	1.1720	1.7309	1.3427
B73Z	Viral Meningitis	0.9700	0.6755	0.9532	0.6800
B74Z	Nontraumatic Stupor & Coma	0.9150	0.6762	0.7916	0.5598
B75Z	Febrile Convulsions	0.4287	0.3110	0.4810	0.3497
B76A	Seizure + Cscc	1.6875	1.2637	1.6868	1.2838
B76B	Seizure Cscc	0.5710	0.4035	0.5828	0.4204
877Z	Headache	0.4199	0.2739	0.4569	0.3087
B78A	Intracranial Injury+Cscc	2.8910	2.1719	3.2463	2.4862
B78B	Intracranial Injury-Cscc	1.2655	0.9153	1.1761	0.8013
B79Z	Skull Fractures	0.9702	0.6875	0.8801	0.5974
B80Z	Other Head Injury	0.3730	0.2349	0.3851	0.2586
B81A	Other Dsrd Of Nervous Sys+Cscc	2.0602	1.5832	2.7222	2.1448
B81B	Other Dard Of Nervous Sys-Cacc	0.7302	0.4967	0.9113	0.6747
C01Z	Proc For Penetratng Eye Injury	2.0478	1.2944	2.0821	1.3307
C02Z	Enucleations & Orbital Procs	1.6882	1.0613	1.5930	0.9939
C03Z	Retinal Procedures	1.0488	0.7087	1.0470	0.6661
C04Z	Major Corn, Scleral&Conjnct Pr	1.3069	0.8747	1.3590	0.8884
C05Z	Dacryocystorhinostomy	0.8855	0.5862	1.0096	0.5969
C10Z	Strabismus Procedures	0.5910	0.3893	0.7406	0.4717
C11Z	Eyelid Procedures	0.6651	0.4448	0.7231	0.4571
C12Z	Other Corn, Scleral&Conjnct Pr	0.6765	0.4499	0.7500	0.4831
C13Z	Lacrimal Procedures	0.3370	0.2211	0.5174	0.3375
C14Z	Other Eye Procedures	0.5513	0.3641	0.5034	0.3283
C15A	Glaucoma/Cx Cataract Procs	1.1462	0.7539	1.3989	0.9342
C15B	Glaucoma/Cx Cataract Procs,Sd	0.6198	0.3899	0.7420	0.4356
C16A	Lens Procedures	0.8956	0.5350	1.0204	0.6188
C16B	Lens Procedures.Sd	0.5604	0.3185	0.7308	0.3791
C60A	Ac & Mjr Eye Infectn A>54/Cscc	1.8762	1.3371	2.0482	1.6617
C60B	Ac & Mjr Eye Infectn A<55-Cscc	1.1195	0.7707	1.0753	
C61Z	Neurological & Vasch Eye Dsrd	0.6675	0.4410		0.8094
C62Z	Hyphema & Med Managd Eye Trauma	0.8875	0.3359	0.6006	0.4073
C63A	Other Disorders Of The Eye +Cc			0.6115	0.4368
C63B	Other Disorders Of The Eye -Cc	1.0073	0.7076	1.0274	0.7606
D01Z	Cochlear Implant	0.4233	0.2755	0.5027	0.3153
D02A	Head & Neck Pr +Cscc	4.7488	1.0542	0.0000	0.0000
D02B	Head & Neck Pr+Malignancy/+Mcc	5.3792	3.8083	5.6775	3.7943
D02C	~ •	2.6720	1.8816	2.9689	1.8962
D020	Head & Neck Pr - Malignancy -Cc	1.4591	0.9774	1.4944	0.9362
D032	Surgel Rpr Cleft Lip/Palate Dx	1.3987	1.0422	1.7424	1.1411
D04B	Maxillo Surgery + Cc	2.1004	1.3802	2.6145	1.5782
	Maxillo Surgery - Cc	1.3650	0.8772	1.7253	0.9672
D05Z	Parotid Gland Procedures	1.7761	1.2052	2.2262	1.4154
D06Z	Sinus, Mastd&Cmplx Mddl Ear Pr	1.3318	0.9114	1.3282	0.8189
D09Z	Misc Ear,Nose,Mouth&Throat Pr	0.8157	0.5562	0.9907	0.6206
D10Z	Nasal Procedures	0.7665	0.5366	0.8962	0.5732
D11Z	Tonsillectomy, Adenoidectomy	0.5882	0.4269	0.7787	0.5365
D12Z	Oth Ear,Nose,Mouth & Throat Pr	0.9225	0.6359	1.0571	0.6788
D13Z	Myringotomy +Tube Insertion	0.3116	0.2086	0.4453	0.2620
D14Z	Mouth & Salivary Gland Procs	0.7784	0,5323	0.8357	0.5308

	-	Cost Weight				
		Teaching Hospitals Non-Teaching Hospitals				
		Public	Private	Public	Private	
AR-DRG	AR-DRG Description	Patient	Patient	Patient	Patient	
D40Z	Dental Extract & Restorations	0.5902	0.4246	0.5499	0.3802	
D60A	Ear Nose Mouth&Throat Mal+Cscc	2.5729	2.0537	3.0832	2.3708	
D60B	Ear Nose Mouth&Throat Mal-Cscc	0.8303	0.6243	1.0291	0.7423	
D61Z	Dysequilibrium	0.4847	0.3419	0.5621	0.4217	
D62Z	Epistaxis	0.4168	0.2966	0.4708	0.3413	
D63A	Otitis Media & Uri + Cc	0.7598	0.5488	0.9155	0.7041	
D63B	Otitis Media & Uri - Cc	0.4142	0.2944	0.5013	0.3722	
D64Z	Laryngotracheitis&Epiglottitis	0.3458	0.2572	0.4107	0.2954	
D65Z	Nasal Trauma & Deformity	0.3751	0.2546	0.4527	0.2953	
D66A	Oth Ear,Nose,Mouth&Thrt Dx +Cc	0.9998	0.7371	1.0236	0.7577	
D66B	Oth Ear, Nose, Mouth&Thrt Dx -Cc	0.3313	0.2241	0.4331	0.2933	
D67A	Oral&Dntal Dis-Extrct&Restn	0.7587	0.5504	0.7888	0.5981	
D67B	Oral&Dntal Dis-Extrct&Restn,Sd	0.1926	0.1474	0.2805	0.1866	
E01A	Major Chest Procedure + Ccc	6.0801	4.1250	8.2304	5.1572	
E01B	Major Chest Procedure - Ccc	3.3296	2.2642	3.7517	2.4468	
E02A	Other Respiratry Sys Or Pr+Ccc	5.1150	3.5638	6.1133	4.1880	
E02B	Other Respiratry Sys Or Pr+Scc	2.2821	1.5784	2.9216	1.9885	
E02C	Other Respiraty Sys Or Pr-Cscc	0.8743	0.6130	1.0330	0.6798	
E40Z	Resp Sys Dx + Ventilator Suppt	5.1573	3.8969	6.0706	4.5499	
E41Z	Resp Sys Dx +Non-Invas Ventiln	4.2856	3.3293	5.0450	3.8828	
E60A	Cystic Fibrosis +Cscc	3.6782	2.9209	4.0715		
E60B	Cystic Fibrosis -Cscc	2.8508	2.3750	2.9332	3.2022 2.4151	
E61A	Pulmonary Embolism + Cscc	2.1605	1.5467	2.9332		
E61B	Pulmonary Embolism - Osco	1.1519	0.7582	2.4567	1.7944	
E62A	Respiratry Infectn/Inflamm+Ccc	2.3860			0.9609	
E62B	Respiratry Infectn/Inflam+Smcc		1.8101	2.8601	2.1970	
E62C	Respiratory Infectn/Inflamm-Cc	1.4423	1.0732	1.6161	1.2512	
E63Z	Sleep Apnoea	0.7763	0.5608	0.9364	0.7187	
E64Z	Pulmonry Oedema & Resp Failure	0.3442	0.2297	0.5072	0.3976	
E65A	Chrnic Obstrct Airway Dis+Cscc	1.5156	1.1643	1.5847	1.2262	
E65B	Chmic Obstrct Airway Dis-Oscc	1.6673	1.2590	1.9775	1.5422	
E66A	Major Chest Trauma A >69 + Cc	0.9785	0.7303	1.1981	0.9465	
		1.8959	1.3998	2.1608	1.6287	
E66B	Mir Chest Trma A>69/+Cc	1.0962	0.7509	1.3167	0.9984	
E66C	Major Chest Trauma A<70 - Cc	0.5809	0.3604	0.6339	0.4342	
E67A	Respiratry Signs & Symptm+Cscc	0.9946	0.6949	1.0837	0.7722	
E67B	Respirtry Signs & Sympton -Cscc	0.4560	0.2953	0.5135	0.3388	
E68Z	Pneumothorax	1.0633	0.7335	1.1607	0.8451	
E69A	Bronchitis & Asthma A>49 + Co	1.0705	0.7878	1.2625	0.9887	
E69B	Bmchts&Asthma A>49/+Cc	0.7678	0.5671	0.8927	0.6916	
E69C	Bronchitis & Asthma A<50 -Cc	0.4645	0.3442	0.5597	0.4242	
E70A	Whoopng Cgh &Acte Brnchio+Cc	1.4493	1.1394	1.6511	1.3329	
E70B	Whoopng Cgh &Acte Bmchio-Cc	0.7401	0.5700	0.8980	0.7116	
E71A	Respiratory Neoplasms +Ccc	2.4415	1.8375	2.8730	2.1565	
E71B	Respiratory Neoplasms +Smcc	1.2193	0.8924	1.5080	1.1409	
E71C	Respiratory Neoplasms -Cc	0.6555	0.4291	0.8154	0.5588	
E72Z	Resp Probs From Neonatl Period	1.8306	1.4507	3.2749	2.6781	
E73A	Pleural Effusion + Ccc	2.6079	1.8933	3.0178	2,2481	
E73B	Pleural Effusn + Scc	1.3987	0.9598	1.6693	1.1821	
E73C	Pleural Effusion - Cscc	0.7380	0.4656	0.8249	0.5406	
E74A	Interstital Lung Dis +Ccc	2.6409	1.8755	3.1329	2.3877	

[Cost Weight				
		Teaching Hospitals Non-Teaching Hosp				
		Public	Private	Public	Private	
AR-DRG	AR-DRG Description	Patient	Patient	Patient	Patient	
E74B	Interstitial Lung Dis +Scc	1.5566	1.1239	1.7732	1.3441	
E74C	Interstitial Lung Dis -Cscc	0.8383	0.5629	1.0785	0.7799	
E75A	Other Resp Sys Dx A>64+Cc	1.2393	0.9207	1.5672	1.2274	
E75B	Ot Resp Sys Dx A>64/+Cc	0.9832	0.7089	1.0449	0.7982	
E75C	Other Resp Sys Dx A<65 - Cc	0.5176	0.3682	0.6094	0.4548	
F01A	ImpIntn/Replomnt Aicd Ttl+Cscc	9.7749	2.8834	11.5704	3.4365	
F01B	ImpIntn/Replomnt Aicd Ttl-Cscc	6.9228	1.3135	8.5134	2.1242	
F02Z	Aicd Cmpnt ImpIntn/Replcmnt	5.1482	2.5494	4.9327	2.4322	
F03Z	Crdc Valv Pr+Pmp+Inv Inves	12.1099	7.8404	0.0000	0.0000	
F04A	Crd Viv Pr+Pmp-Inv Inves+Ccc	8.9511	5.3276	0.0000	0.0000	
F04B	Crd VIv Pr+Pmp-Inv Inves-Ccc	6.4072	3.6789	0.0000	0.0000	
F05A	Coronary Bypass+Inv Inves+Ccc	9.5126	6.6994	0.0000	0.0000	
F05B	Coronary Bypass+Inv Inves-Ccc	6.9007	5.0128	0.0000	0.0000	
F06A	Coronary Bypass-Inv Inves+Cscc	5.9816	3.9698	0.0000	0.0000	
F06B	Coronary Bypass-Inv Inves-Cscc	4.4919	3.1406	0.0000	0.0000	
F07A	Other Cardthor/Vasc Pr+Pmp+Cco	10.4408	6.7708	0.0000	0.0000	
F07B	Other Cardthor/Vasc Pr+Pmp-Ccc	4.9139	3.1800	6.0206	3.9211	
F08A	Mir Reconstrc Vasc Pr-Pump+Ccc	7.5625	5.1072	9.9305	6.7233	
F08B	Mjr Reconstrc Vasc Pr-Pump-Ccc	3.8773	2.3130	4.8106	2.8487	
F09A	Oth Cardiothor Pr-Pmp+Ccc	5.5036	3.7723	6.6258	4.4978	
F09B	Oth Cardiothor Pr-Pmp -Ccc	3.4270	2.3250	4.1257	2.8884	
F10Z	Perc Corony Intervent+Arni	2,4047	1.5323	3.2494	2.1702	
F11A	Amputn Circ Sys-Up Lmb&Toe+Ccc	8.5610	6.3507	10.8753	8.3304	
F11B	Amputn Circ Sys-Up Lmb&Toe-Ccc	4.5199	3.3907	5.1209	3.7866	
F12Z	Cardiac Pacemaker Implantation	2.9402	1.3186	3.6104	1.7429	
F13Z	Up Limb&Toe Amp Circ Dis	3.8164	2.8028	3.5975	2.6713	
F14A	Vasc Pr-Mjr Reconstrc-Pump+Ccc	4.3008	2.9263	5.2983	3.5363	
F14B	Vasc Pr-Mjr Reconstrc-Pump+Scc	1.9099	1.1748	2.2811	1.3394	
F14C	Vasc Pr-Mjr Reconstr-Pump-Cscc	1.3368	0.6924	1.4783	0.7239	
F15Z	Perc Crny Intervent-Ami+Stent	1.6618	0.9694	2.1968	1.3752	
F16Z	Perc Crny Intervent-Ami-Stent	1.2779	0.9053	1.8617	1.3496	
F17Z	Cardiac Pacemaker Replacement	1.8764	0.7191	2.5131	1.1198	
F18Z	Crdc Pcmkr Revsn -Dvc Rplcmnt	1.6742	1.1385	1.8120	1.1574	
F19Z	Oth Trns-Vsclr Perc Crdc Intrv	2.4718	1.0942	0.0000	0.0000	
F20Z	Vein Ligation & Stripping	0.8733	0.5914	1.1358	0.7240	
F21A	Oth Circ Sys Or Pr+Ccc	4.6974	3.3768	7.8421	5.6287	
F21B	Oth Circ Sys Or Pr -Ccc	1.6745	1.2081	2.1213	1.5274	
F40Z	Circ Sys Dx+Ventilator Support	5.2522	4.0203	5.7548	4.3134	
F41A	Crc Dsrd+Ami+Inva Inve Pr+Cscc	2.1209	1.5731	3.2421	2.3814	
F41B	Crc Dsrd+Ami+Inva Inve Pr-Cscc	1.2129	0.9201	2.0149	1.4993	
F42A	Crc Dsrd-Ami+Ic In Pr+Cmpdx/Pr	1.4290	1.0707	1.9852	1.4724	
F42B	Crc Dsrd-Ami+Ic In Pr-Cmpdx/Pr	0.8028	0.6338	1.1257	0.8649	
F60A	Crc Dsrd+Ami-Inva Inve Pr+Cscc	1.7984	1.3465	2.3413	1.7869	
F60B	Crc Dsrd+Ami-Inva Inve Pr-Cscc	0.8204	0.6041	1.1400	0.8622	
F60C	Crc Dsrd+Ami-Inva Inve Pr Died	1.1268	0.8166	1.3608	1.0039	
F61Z	Infective Endocarditis	4.9341	3.6301	4.2044	3.1914	
F62A	Heart Failure & Shock + Ccc	2.3269	1.7571	3.0073	2.3250	
F62B	Heart Failure & Shock - Ccc	1.0480	0.7786	1.2936	1.0074	
F63A	Venous Thrombosis + Cscc	1.7391	1.2563	2.1353	1.5600	
F63B	Venous Thrombosis - Cscc	0.7590	0.5153	1.0022	0.7318	

		Cost Weight				
					eaching Hospitals	
		Public	Private	Public	Private	
AR-DRG	AR-DRG Description	Patient	Patient	Patient	Patient	
F64Z	Skin Ulcers Circulatory Disord	2.1286	1.6200	2.3504	1.9324	
F65A	Peripheral Vascular Dsrd +Cscc	1.8585	1.3529	2.3140	1.7490	
F65B	Peripheral Vascular Dsrd -Cscc	0.5586	0.3288	0.7972	0.4972	
F66A	Coronary Atherosclerosis + Cc	0.7136	0.5185	0.8455	0.6392	
F66B	Coronary Atherosclerosis - Cc	0.3756	0.2597	0.4530	0.3309	
F67A	Hypertension + Cc	1.0166	0.7168	1.1981	0.9118	
F67B	Hypertension - Cc	0.5083	0.3374	0.5793	0.4318	
F68Z	Congenital Heart Disease	0.6343	0.4361	0.7028	0.4958	
F69A	Valvular Disorders + Cscc	1.4386	1.0798	1.7424	1.3220	
F69B	Valvular Disorders - Cscc	0.3813	0.2659	0.4380	0.3011	
F70A	Mjr Arrhythmia&Crdc Arrst+Cscc	1.4734	1.1086	1.5269	1.1273	
F70B	Mjr Arrhythmia&Crdc Arrst-Oscc	0.5335	0.3862	0.6891	0.5009	
F71A	N-Mjr Arythm&Condctn Dsrd+Cscc	1.2362	0.9152	1.6294	1.2290	
F71B	N-Mjr Arythm&Condctn Dsrd-Cscc	0.4868	0.3478	0.6283	0.4637	
F72A	Unstable Angina + Cscc	1.0664	0.7851	1.3639	1.0276	
F72B	Unstable Angina - Cscc	0.5319	0.3815	0.7283	0.5393	
F73A	Syncope & Collapse + Cscc	1.0682	0.7930	1.4160	1.0807	
F73B	Syncope & Collapse - Cscc	0.4184	0.2851	0.5142	0.3688	
F74Z	Chest Pain	0.3761	0.2493	0.4383	0.2955	
F75A	Other Circulatry System Dx+Ccc	3.0198	2.2467	3.3229	2.5291	
F75B	Other Circulatry System Dx+Scc	1.5509	1.1514	1.6322	1.2345	
F75C	Other Circulaty System Dx-Cscc	0.8616	0.6047	0.8819	0.6618	
G01A	Rectal Resection +Ccc	6.7081	4.7013	7.9061	5.5057	
G01B	Rectal Resection -Ccc	3.8257	2.6295	4,9299	3.3654	
G02A	Mjr Small & Large Bowel Pr+Ccc	6.6690	4.7576	7.7599	5.5317	
G02B	Mir Small & Large Bowel Pr-Ccc	3.0631	2.1438	3.7965	2.6298	
G03A	Stomch, Oeshpgl & Duodnl Pr+Mal	7.1024	5.0374	8.7250	6.0939	
G03B	Stmch,Oeshpgl&Ddnl Pr-Mal+Cscc	5.2431	3.8910	6.0017	4.2797	
G03C	Stmch,Oeshpgl&Ddnl Pr-Mai-Cscc	2.0942	1.5029	2.4424	1.6811	
G04A	Peritoneal Adhesolysis A>49+Cc	4.4502	3.1842	5.0530	3.5919	
G04B	Prtnl Adhly A>49/+Cc	2.7526	1.9470	2.8905	2.0210	
G04C	Peritoneal Adhesolysis A<50-Cc	1.5729	1.0921	1.7253	1.1379	
G05A	Mnr Small & Large Bowel Pr +Cc	2.7922	2.0245	3.6377	2.6305	
G05B	Mnr Small & Large Bowel Pr -Cc	1.4218	0.9915	1.9145	1.3265	
G06Z	Pyloromyotomy Procedure	1.4534	1.0510	1.8043	1.2549	
G07A	Appendicectomy + Oscc	2,4869	1.7456	2.8594	2.0043	
G07B	Appendicectomy - Cscc	1.2504	0.8701	1.4860	1.0046	
G08A	Abdom & Oth Hern Pr A>59/+Cscc	1.6558	1.1628	1.7410	1.1588	
G08B	Abdom & Oth Hrn Pr 0 <a<60-cscc< td=""><td>0.8253</td><td>0.5648</td><td>1.0585</td><td>0.6716</td></a<60-cscc<>	0.8253	0.5648	1.0585	0.6716	
G09Z	Inguinal&Femoral Hernia Pr A>0	0.7922	0.5358	1.0690	0.6776	
G10Z	Hernia Procedures A<1	0.7792	0.5665	1.0323	0.6484	
G11A	Anal & Stomal Procedures +Cscc	1.7007	1.2108	1.7753	1.2278	
G11B	Anal & Stomal Procedures -Cscc	0.6229	0.4361	0.7315	0.4832	
G12A	Oth Digest Sys Or Pr+Cscc	3.7791	2.7230	4.3051	2.9991	
G12B	Oth Digest Sys Or Pr-Cscc	1.4467	0.9922	1.5714	1.0607	
G42A	Oth Gastroscopy+Mjr Digest Dis	1.3593	0.9922			
G42B	Oth Gastroscopy+Mjr Dig Dis,Sd	0.2841		1.6427	1.1856	
G43Z	Complex Colonoscopy		0.1973	0.3187	0.1891	
G44A	Other Colonoscopy+Cscc	0.5311	0.3912	0.5936	0.3838	
G44B	Other Colonoscopy-Cscc	2.2062 1.0773	1.6027 0.7602	2.5057 1.0764	1.8139 0.7498	

		Cost Weight			
		Teaching Hospitals Non-Teaching H			
		Public	Private	Public	Private
AR-DRG	AR-DRG Description	Patient	Patient	Patient	Patient
G44C	Other Colonoscopy, Sameday	0.2984	0.2136	0.3823	0.2194
G45A	Other Gastrpy+N-Mjr Digest Dis	1.0892	0.7835	1.2870	0.9179
G45B	Other Gastrpy+N-Mjr Dig Dis,Sd	0.2766	0.1969	0.2875	0.1729
G46A	Complex Gastroscopy+Cscc	2.7044	1.9754	3.0913	2.2252
G46B	Complex Gastroscopy-Cscc	1.2673	0.9023	1.4384	0.9899
G46C	Complex Gastroscopy,Sd	0.3321	0.2314	0.4408	0.2421
G60A	Digestive Malignancy + Cscc	1.3977	1.0723	1.6672	1.3233
G60B	Digestive Malignancy - Cscc	0.6778	0.5043	0.8364	0.6524
G61A	Gi Haemorrhage A>64/+Cscc	0.7235	0.5219	0.8843	0.6678
G61B	Gi Haemorrhage A<65 - Cscc	0.3790	0.2640	0.4747	0.3376
G62Z	Complicated Peptic Ulcer	1.6678	1.1991	1.2387	0.8903
G63Z	Uncomplicated Peptic Ulcer	0.3403	0.2266	0.4093	0.2881
G64Z	Inflammatory Bowel Disease	0.8222	0.6617	0.9368	0.7203
G65A	Gi Obstruction + Cc	1.3839	0.9960	1.4825	1.1136
G65B	Gi Obstruction - Cc	0.6693	0.4584	0.7119	0.5199
G66A	Abdmnl Pain/Mesentrc Adents+Cc	0.6861	0.4651	0.7493	0.5290
G66B	Abdmnl Pain/Mesentrc Adents-Cc	0.3442	0.2226	0.4089	0.2732
G67A	Oesphs, Gastr&Mis Dig A>9+Oscc	1.1771	0.8732	1.4104	1.0831
G67B	Oesphs, Gastr&Mis Dig A>9-Cscc	0.4044	0.2791	0.4750	0.3452
G68A	Gastroenteritis A<10 + Cc	0.9549	0.7036	1.2761	1.0023
G68B	Gastroenteritis A<10 - Cc	0.4539	0.3231	0.5845	0.4471
G69Z	Oesphs & Misc Dig Sys Dis A<10	0.5817	0.4290	0.5719	0.4356
G70A	Other Digestive System Diag+Cc	1.1102	0.8061	1.2219	0.9097
G70B	Other Digestive System Diag-Cc	0.3442	0.2397	0.4173	0.2899
HO1A	Pancreas, Liver & Shunt Pr+Ccc	7.7839	5.4658	8.9279	6.0921
H01B	Pancreas, Liver & Shunt Pr-Ccc	3.2681	2.2358	4.2250	2.7965
H02A	Mjr Biliary Tract Pr+(Mal/Ccc)	5.9912	4.1899	7.4695	5.2128
H02B	Mjr Biliary Tract Pr-Mal+Smcc	2.8363	1.9060	3.6636	2.3809
H02C	Mjr Biliary Tract Pr-Mal-Cc	1.3811	0.9303	1.8802	1.2081
H05A	Hepatobiliary Diagntic Pr+Cscc	3.5678	2.4987	4.2716	2.8172
H05B	Hepatobiliary Diagntic Pr-Cscc	1.4884	0.9875	1.7788	1.1456
H06Z	Oth Heptobilry & Pancrs Or Pr	3.3436	2.2493	4.4111	2.8761
H07A	Open Cholecystectomy+Cde/+Ccc	5.2594	3.6763	5.7614	4.0641
H07B	Open Cholecystectomy-Cde-Ccc	2.3314	1.6395	2.5540	1.7631
H08A	Lap Cholecystectmy+Cde/+Cscc	2.4477	1.6747	2.7376	1.7797
H08B	Lap Cholecystectmy-Cde-Cscc	1.1797	0.7874	1.4370	0.9029
H40Z	Endospic Pr Bleed Oes Varices	2.4534	1.7995	2.8321	2.0343
H41A	Ercp Cx Theraputic Pr + Cscc	2.6823	1.8551	3.3799	2.2334
H41B	Ercp Cx Theraputic Pr - Oscc	1.0877	0.6867	1.4636	0.8659
H42A	Ercp Oth Theraputic Pr +Cscc	2.5574	1.7746	3.4082	2.2855
H42B	Ercp Oth Theraputic Pr +Mcc	1.2250	0.8282	1.6319	1.0408
H42C	Ercp Oth Theraputic Pr -Cc	0.7315	0.4901	0.9963	0.6064
H60A	Cirrhosis & Alc Hepatitis +Ccc	3.1344	2.2488	3.1305	2.1945
H60B	Cirrhosis & Alc Hepatitis+Scc	1.1050	0.7739	1.4521	1.0358
H60C	Cirrhosis & Alc Hepatitis-Cscc	0.5716	0.3846	0.7920	0.5493
H61A	Mal Hept Sys (A>69+Cscc)/+Ccc	1.9959	1.4648	2.4676	1.9234
H61B	Mai Hept Sys (A>69-Cscc)/-Ccc	0.8904	0.6223	0.9406	0.6758
H62A	Disorders Pancreas-Malig+Cscc	2.1862	1.5542	2.2864	1.6666
H62B	Disorders Pancreas-Malig-Osco	0.8629	0.6007	0.9868	0.7159
H63A	Dsrd Lvr-Mal, Cirr, Ale Hep+Cscc	2.1242	1.4859	2.2405	1.6306

		Cost Weight			
		Teaching Hospitals Non-Teaching H			ing Hospitals
		Public	Private	Public	Private
AR-DRG	AR-DRG Description	Patient	Patient	Patient	Patient
H63B	Dsrd Lvr-Mal, Cirr, Alc Hep-Cscc	0.6014	0.3680	0.7084	0.4650
H64A	Disorders Of Biliary Tract +Cc	1.2634	0.8812	1.3979	1.0249
H64B	Disorders Of Biliary Tract -Cc	0.4808	0.3272	0.5922	0.4299
1012	Bil/Miti Mjr Jt Pr Lwr Extrmty	8.5975	4.2712	10.5458	4.9712
102A	Mcrvas Tt/Skin Graft+Cscc-Hand	10.7399	7.5837	12.2445	8.5606
102B	Skin Graft -Cscc -Hand	3.8034	2.6778	4.0564	2.6942
103A	Hip Revision + Cscc	8.0205	4.4348	9.6695	5.1528
103B	Hip Replac+Cscc/Hip Revsn-Cscc	4.9784	2.9652	5.6750	3.1357
103C	Hip Replacement - Cscc	3.8698	1.9436	4.7270	2.2421
1042	Knee Replacemt & Reattach	4.4590	2.1288	5.5284	2.4672
105Z	Oth Mjr Jnt Replace&Limb Reatt	3.9045	1.9399	4.6200	2.0736
1062	Spinal Fusion + Deformity	8.6890	4.4787	0.0000	0.0000
1072	Amputation	6.1405	4.5332	7.3831	5.3325
108A	Other Hip & Femur Proc + Cscc	4.4709	3.0801	5.2881	3.5035
108B	Other Hip & Femur Pr -Cscc	2.7432	1.8163	3.3998	2.1228
109A	Spinal Fusion + Cscc	7.7554	4.1554	9.8598	5.1490
109B	Spinal Fusion - Cscc	4.3465	2.2548	5.2559	2.4176
110A	Other Back & Neck Procs + Cscc	3.9525	2.7697	4.4171	2.9238
110B	Other Back & Neck Procs - Cscc	2.0833	1.4350	2.4756	1.5755
l11Z	Limb Lengthening Procedures	3.8641	1.7898	3.5618	1.9806
112A	Infc/Infm Bone/Jnt+Misc Pr+Ccc	7.4606	5.2760	8.3784	5.9585
112B	Infc/Infm Bone/Jnt+Misc Pr+Scc	3.7985	2.7172	4.2716	3.1121
112C	Infc/Infm Bne/Jnt+Misc Pr-Cscc	1.9710	1.3656	2.2433	1.5153
113A	Humer, Tibia, Fibul, Ankl Pr+Oscc	4.4654	3.0529	4.7389	3.0249
I13B	Humer, Tib, Fib, Ank Pr A>59-Cscc	2.4752	1.6401	2.6708	1.6405
113C	Humer, Tib, Fib, Ank Pr A<60-Cscc	1.8160	1.1725	2.1440	1.2658
114Z	Stump Revision	2.6491	1.9143	2.3675	1.6665
115Z	Cranio-Facial Surgery	2.6865	1.7550	3.0213	1.7804
116Z	Other Shoulder Procedures	1.2691	0.8388	1.4692	0.9360
117Z	Maxillo-Facial Surgery	1.9806	1.3108	1.8414	1.1003
118Z	Other Knee Procedures	0.7984	0.5321	0.9144	0.5622
119Z	Other Elbow, Forearm Procs	1.4744	0.9028	1.7840	1.0028
120Z	Other Foot Procedures	1.2862	0.8676	1.3573	0.8638
121Z	Loc Ex, Rem Int Fix Dev Hp&Fmr	1.0568	0.7267	1.4111	0.9666
123Z	Loc Ex,Rem Int Fix-Hp&Fmr	0.6073	0.4117	0.7479	0.4627
124Z	Arthroscopy	0.6638	0.4436	0.8060	0.4912
125Z	Bone, Joint Dxtic Pr Inc Biopsy	2.5004	1.7489	2.5396	1.6864
127A	Soft Tissue Procedures +Cscc	3.3037	2.3645	3.9343	2.8629
127B	Soft Tissue Procedures -Cscc	1.0039	0.6888	1.1477	0.7559
128A	Other Connect Tissue Procs +Cc	3.5061	2.4521	3.7080	2.5332
128B	Other Connect Tissue Procs -Co	1.1369	0.7418	1.3524	0.8320
129Z	Knee Reconstruction/Revision	1.4516	0.8933	1.8498	1.1046
130Z	Hand Procedures	0.8448	0.5592	1.0103	0.6194
160Z	Femoral Shaft Fractures	3.4626	2.8127	3.1574	2.5715
161Z	Distal Femoral Fractures	1.6758	1.2730	1.5927	1.2316
163Z	Spr,Str&Dsloc Hip,Pelvis&Thigh	0.7543	0.5270	0.8668	0.6121
164A	Osteomyelitis +Cc	2.6346	1.8590	3.7010	2.8801
164B	Osteomyelitis -Cc	0.7538	0.5338	1.5388	1.1855
165A	Con Tis Mal,Inc Path Fx +Cscc	2.1953			
165B	Con Tis Mal,Inc Path Fx -Cscc	2.1953	1.7120 0.9051	2.7653 1.4237	2.1550 1.1643

		Cost Weight			
		Teaching H		Non-Teaching Hospitals	
AR-DRG	AR-DRG Description	Public Patient	Private Patient	Public Patient	Private
166A	Infim Musci Dsr +Cscc	3.0584	2.1673		Patient
166B	Infim Musculskti Dsr -Cscc			3.1469	2.2959
167A	Septic Arthritis + Cscc	0.5112	0.3755	0.7210	0.5352
167B	Septic Arthritis - Cscc	3.7127	2.7083	4.5392	3.4995
168A	Non-Surg Spinal Disorders +Cc	1.3712	0.9773	1.1638	0.8758
168B	Non-Surg Spinal Disorders -Cc	1.9239	1.4290	2.3381	1.8120
168C	Non-Surg Spinal Disorders, Sd	0.8733	0.6294	1.0316	0.8170
169A	Bne Dis&Spcfc Arthro A>74+Cscc	0.2704	0.1587	0.3043	0.1803
169B	Bne Dis&Sp Arth A>74/+Cscc	2.1271	1.5976	2.8436	2.2711
169C	Bne Dis&Spcfc Arthro A<75-Cscc	0.7146	0.5268	1.1505	0.9138
170Z		0.3906	0.2771	0.6003	0.4375
1702 171A	Non-Specific Arthropathies Oth Musctendin Disrd A>69 +Cc	0.8126	0.5486	0.9508	0.7011
		1.0674	0.7911	1.3839	1.0847
171B 171C	Oth Musclendin Disrd A>69/+Cc	0.5024	0.3507	0.7143	0.5333
	Oth Musctendin Disrd A<70 -Cc	0.3515	0.2239	0.4380	0.2939
172A	Spec Musctend Disrd A>79/+Cscc	1.4853	1.0920	1.6774	1.2786
172B	Spec Musctend Disrd A<80-Cscc	0.5379	0.3730	0.5300	0.3454
173A	Aftcare Muscsk Impl A>59+Cscc	2.0895	1.5528	2.8181	2.2872
173B	Aftcare Muscsk Impl A>59/+Cscc	0.8678	0.6218	1.1855	0.9201
173C	Aftcare Muscsk Impl A<60-Cscc	0.5329	0.3769	0.5775	0.4181
174A	Inj Frarm,Wr,Hnd,Foot A>74+Cc	1.3466	1.0201	1.6875	1.2976
174B	Inj Fram,Wr,Hnd,Foot A>74/+Cc	0.6501	0.4464	0.7154	0.5084
174C	Inj Frarm, Wr, Hand, Foot A<75-Cc	0.4388	0.2957	0.4936	0.3113
175A	Inj Sh,Am,Elb,Kn,Leg A>64+Cc	1.8319	1.3970	2.3994	1.8763
175B	inj Sh,Arm,Elb,Kn,Leg A>64/+Cc	0.8424	0.6131	0.9137	0.6929
175C	Inj Sh,Arm,Elb,Kn,Leg A<65-Cc	0.4601	0.3149	0.4691	0.3136
176A	Oth MusculoskeletI Dsr A>69+Cc	1.6665	1.2918	1.8792	1.4242
1768	Oth Musctl Dsr A>69/+Cc	0.6721	0.4758	0.8941	0.6445
176C	Oth Musculoskeleti Dsr A<70-Cc	0.3702	0.2419	0.4506	0.2927
177A	Fracture Of Pelvis+Cscc	2.7878	2.1545	3.8563	3.0887
177B	Fracture Of Pelvis -Cscc	1.2302	0.9148	1.6459	1.2833
178A	Fracture Neck Fernur+Cscc	1.8510	1.3873	2.1258	1.6707
178B	Fracture Of Neck Femur-Cscc	0.6986	0.4945	0.6811	0.4853
J01Z	Microvasc Tiss Transf Skn/Brst	5.3416	3.8485	6.7619	4.5104
J06A	Major Pr Malig Breast Condins	1.5065	0.9502	2.0485	1.2644
J06B	Major Pr Non-Malig Breast Cnds	1.2580	0.8412	1.6658	1.0170
J07A	Minor Pr Malig Breast Condns	0.7955	0.4977	1.0277	0.5903
J07B	Minor Pr Non-Malig Breast Cnds	0.5889	0.3640	0.7241	0.4109
J08A	Oth Skn Grf&/Dbrdmnt Pr+Cscc	2.8176	2.0415	3.0014	2.1349
J08B	Oth Skn Grf&/Dbrdmnt Pr-Cscc	0.9479	0.6623	1.0047	0.6600
J09Z	Perianal & Pilonidal Pr	0.7351	0.5046	0.9260	0.6018
J10Z	Skn,Subc Tis & Brst Plastic Pr	0.6701	0.4539	0.7808	0.4895
J11Z	Other Skin, Subc Tis & Brst Pr	0.4308	0.2802	0.5125	0.3286
J12A	L Lmb Pr +Ulcr/Cels+Ccc	8.1050	6.2622	9.9410	7.6178
J12B	L Lmb Pr+Ulcr/Cels-Ccc+Graft	4.2451	3.2122	4.8218	3.7672
J12C	L Lmb Pr+Ulcr/Cels-Ccc-Graft	2.4226	1.7896	2.9010	2.1744
J13A	L Lmb Pr-Ulcr/Cels+Graft+Cscc	3.0113	2.2316	3.4813	2.6580
J13B	L Lmb Pr-Ulcr/Cels-(Grft&Cscc)	1.3523	0.9759	1.5098	1.0758
J14Z	Major Breast Reconstructions	3.7003	2.4141	4.3842	2.4952
J60A	Skin Ulcers	2.0646	1.5892	2.7572	2.4952
J60B	Skin Ulcers, Sameday	0.1576	0.1281	0.2281	0.1437

		Cost Weight			
		Teaching Hospitals Non-Teaching Hos			
		Public	Private	Public	Private
AR-DRG	AR-DRG Description	Patient	Patient	Patient	Patient
J62A	Mal Breast Dis (A>69+Cc)/+Cscc	1.3850	1.0573	1.5203	1.1719
J62B	Mal Breast Dis (A>69-Cc)/-Cscc	0.3308	0.2485	0.5793	0.4106
J63Z	Non-Malignant Breast Disorders	0.3201	0.2146	0.6758	0.4619
J64A	Cellulitis A>59 + Cscc	1.8842	1.4399	2.3049	1.7951
J64B	Cellulitis A>59 -Cscc / A<60	0.8339	0.6068	0.9735	0.7425
J65A	Trauma To Skn,Sub Tis&Bst A>69	0.8217	0.5968	0.9620	0.7369
J65B	Trauma To Skn,Sub Tis&Bst A<70	0.3883	0.2458	0.4701	0.3201
J67A	Minor Skin Disorders	0.9298	0.6611	0.9963	0.7387
J67B	Minor Skin Disorders, Sameday	0.2151	0.1417	0.2970	0.1845
J68A	Major Skin Disorders	1.3539	1.0097	1.4972	1.1527
J68B	Major Skin Disorders, Sameday	0.1301	0.0918	0.2092	0.1417
K01Z	Diabetic Foot Procedures	6.5018	4.7210	7.0172	5.1772
K02Z	Pituitary Procedures	4.0126	2.6860	4.0673	2.6121
K03Z	Adrenal Procedures	3.4213	2.3422	4.1922	2.7047
K04Z	Major Procedures For Obesity	2.0615	1.1725	2.3528	1.3059
K05Z	Parathyroid Procedures	1.6800	1.1310	2.0314	1.3042
K06Z	Thyroid Procedures	1.5853	1.0650	2.1146	1.2959
K07Z	Obesity Procedures	1.5244	1.1516	2.0754	1.4539
K08Z	Thyroglossal Procedures	0.8261	0.5552	1.1645	0.7490
K09Z	Other Endorn, Nutr& Meta Or Pr	3.9221	2.6447	3.7605	2.5123
K40Z	Endosc/Invest Pr Metab Dsdr-Cc	0.6364	0.4580	0.5468	0.3205
K60A	Diabetes + Cscc	1.8998	1.3915	2.2857	1.7473
K60B	Diabetes - Cscc	0.8640	0.6210	1.0229	0.7776
K61Z	Severe Nutritional Disturbance	3.5743	2.7884	3.6814	2.8873
K62A	Misc Metabolic Disrd + Ccc	2.1035	1.6130	2.5795	2.0129
K62B	Misc Metabolic Disrd A>74/+Scc	0.9879	0.7454	1.3163	1.0224
K62C	Misc Metabolic Disrd A<75-Cscc	0.5998	0.4402	0.6297	0.4778
K63Z	Inborn Errors Of Metabolism	0.6861	0.5077	0.6437	0.4648
K64A	Endocrine Disorders + Cscc	1.9783	1.3728	2.4791	1.8070
K64B	Endocrine Disorders - Cscc	0.6550	0.3909	0.9700	0.6356
L02A	Op Ins Peri Cath Dialysis+Cscc	4.6964	3.3588	5.0377	3.5412
L02B	Op Ins Peri Cath Dialysis-Cscc	1.8570	1.2643	1.8694	1.2198
LOJA	Kdny,Urt&Mjr Bldr Pr Npsm+Cscc	5.9569	4.1396	6.7206	4.4802
L03B	Kdny,Urt&Mjr Bldr Pr Npsm-Cscc	3.0056	2.0312	3.6461	2.3711
L04A	Kdy,Urt&Mjr Bldr Pr N-Npm+Ccc	4.7861	3.3764	5.5865	3.7416
L04B	Kdy,Urt&Mjr Bldr Pr N-Npm+Smcc	2.3811	1.6196	2.8212	1.7326
L04C	Kdy,Urt&Mjr Bldr Pr N-Npm-Cc	1.6304	1.0823	1.9156	1.1835
L05A	Tranureth Prostatectomy +Cscc	3.2039	2.2808	3.7301	2.5970
LOSB	Tranureth Prostatectomy -Cscc	1.22039	0.8391	1.5231	0.9415
LOGA	Minor Bladder Procedures+Cscc	2.6129	1.8646	2.7474	
LOGB	Minor Bladder Procedures -Cscc		0.6235		1.9121
L07A	Transurethral Procs + Cscc	0.8964	1.2972	1.0414	0.6823
L07B	Transurethral Procs - Cscc	1.8490		1.9040	1.2454
LOBA	Urethral Procedures + Cc	0.6869	0.4626	0.8095	0.4905
LOSB	Urethral Procedures - Cc	1.3290	0.9246	1.2884	0.8268
LUGB	Oth Kidny & Urnry Tract Pr+Ccc	0.7175	0.5048	0.7916	0.4870
LU9A LO9B		6.9873	5.2223	9.3694	6.6952
LOSE	Oth Kidny & Urnry Tract Pr+Scc	2.7557	1.9523	3.1039	2.0824
	Oth Kidny & Urnry Trot Pr-Cscc	1.2976	0.8600	1.6371	1.0707
L40Z		0.8715	0.5761	1.1323	0.6459
L41Z	Cystourethroscopy, Sameday	0.3302	0.2233	0.3600	0.2195

		Cost Weight			
		Teaching H	ng Hospitals		
AR-DRG	AR-DRG Description	Public Patient	Private Patient	Public Patient	Private Patient
L42Z	Esw Lithotripsy+Urinary Stones	0.3945	0.2907	0.6377	0.4832
L60A	Renal Failure +Ccc	3.5385	2.6381	4.0764	3.0676
L60B	Renal Failure +Scc	1.6906	1.2537	1.9516	1.4678
L60C	Renal Failure -Cscc	0.9238	0.6738	1.1673	0.8982
L61Z	Admit For Renal Dialysis	0.1304	0.1147	0.1623	0.1443
L62A	Kdny&Unry Trct Neoplasms +Cscc	1.6522	1.2488	2.0132	1.5512
L62B	Kdny&Unry Trct Neoplasms -Cscc	0.6618	0.4723	0.8343	0.6036
L63A	Kdny & Unry Tret Inf +Ccc	2.3249	1.7704	2.8282	2.1766
L63B	Kdny & Unry Tret Inf A>69/+Sec	1.0296	0.7724	1.2772	0.9999
L63C	Kdny & Unry Tret Inf A<70-Cscc	0.6050	0.4235	0.7035	0.5178
L64Z	Urinary Stones & Obstruction	0.4873	0.3054	0.5552	0.3568
L65A	Kdny & Unry Tr Sgns&Symps+Cscc	1.3264	1.0088	1.5381	1.1991
L65B	Kdny & Unry Tr Sgns&Symps-Cscc	0.4531	0.3051	0.6059	0.4453
L66Z	Urethral Stricture	0.4676	0.3238	0.5712	0.3898
L67A	Oth Kidny & Umry Tract Dx+Ccc	2.8257	2.1133	3.4460	2.5760
L67B	Oth Kidny & Urnry Tract Dx+Scc	1.1672			,
L67C	Oth Kidny & Urnry Tret Dx-Osec		0.8591	1.5080	1.1496
M01Z	Major Male Pelvic Procedures	0.4588	0.3406	0.6041	0.4656
M02A	Transurethral Prostectomy+Cscc	3.0714	2.1248	3.8427	2.4530
M02B	Transurethral Prostectomy-Cscc	2.3373	1.6527	2.8146	1.9473
MOZA	Penis Procedures + Cc	1.2559	0.8810	1.5115	0.9684
		1.6870	1.2250	1.8897	1.1904
MO3B	Penis Procedures - Cc	0.8061	0.5593	0.8805	0.5483
M04A	Testes Procedures + Cc	1.1846	0.8301	1.5605	1.0591
M04B	Testes Procedures - Cc	0.5941	0.3907	0.8378	0.5162
M05Z	Circumcision	0.4184	0.2852	0.5877	0.3860
M06A	Oth Male Reprod Sys Or Pr +Mal	1.6592	1.0885	3.4037	1.9454
MOGB	Oth Male Reprod Sys Or Pr - Mal	1.0529	0.7287	1.1236	0.6984
M40Z	Cystourethroscopy - Cc	0.3292	0.2372	0.3320	0.2105
M60A	Malignancy, Male Repr Sys+Cscc	1.5319	1.1883	1.9492	1.6052
M60B	Malignancy, Male Repr Sys-Cscc	0.5583	0.4009	0.6916	0.4905
M61A	Benign Prostatic Hypertry+Cscc	1.1452	0.8330	1.3611	0.9912
M61B	Benign Prostatic Hypertry-Cscc	0.3463	0.2385	0.4722	0.3284
M62A	Inflammation Male Reprd Sys+Cc	1.0389	0.7538	1.1974	0.9115
M62B	Inflammation Male Reprd Sys-Cc	0.4855	0.3356	0.6045	0.4278
M63Z	Sterilisation, Male	0.5094	0.3707	0.4236	0.2696
M64Z	Other Male Reproductive Sys Dx	0.3676	0.2449	0.4565	0.3026
N01Z	Pelvic Evscrtn & Radcl Vlvctmy	3.4797	2.5705	4.9072	3.3217
N02A	Utrn,Adnx Pr+Ovrn/Adnxl Mal+Cc	3.8591	2.8258	4.5724	3.0929
N02B	Utm,Adnx Pr+Ovm/Adnxl Mal-Cc	2.1735	1.5098	2.5953	1.7133
N03A	Utrn,Adnx Pr-Ovrn/Adnxl Mal+Cc	3.2399	2.3452	4.1435	2.7666
N03B	Utrn,Adnx Pr-Ovrn/Adnxl Mal-Cc	2.1668		2.3263	1.5132
N04Z	Hysterectomy For Non-Malignanc	1.7728	1.2572	2.0272	1.3780
N05A	Ooph&Com Fal Tube Pr Nmal+Cscc	2.5623	1.8201	3.0122	2.0079
N05B	Ooph&Com Fal Tube Pr Nmal-Cscc	1.4557	1.0067	1.6791	1.0843
N06Z	Fem Repr Sys Reconstructive Pr	1.3666	0.9492	1.5364	1.0131
N07Z	Oth Utern & Adnexa Pr For Nmai	0.7820	0.3452	0.8931	0.5363
N08Z	Endos & Lapar Pr, Fem Repr Sys	0.6978	0.4707	0.7878	0.3383
N09Z	Conistn,Vagina,Cervix&Vulva Pr	0.5042	0.3365		
NIOZ	Dxc Curettge, Dxc Hysteroscopy	0.3042	0.3385	0.5468	0.3385
N11A	Oth Fem Rep S Pr A>64/+Mai/+Cc	3.3985	2.4723	0.5086 3.9896	0.3111 2.7150

		Cost Weight			
		Teaching Hospitals Non-Teaching I			
AR-DRG	AR-DRG Description	Public	Private	Public	Private
N11B	Oth Fem Rep Sys Pr A<65-Mal-Cc	Patient	Patient	Patient	Patient
N60A	Malignancy Fem Reprod Sys+Cscc	0.6301	0.4361	0.6744	0.4088
N60B	Malignancy Fem Reprod Sys-Osco	1.7137	1.3231	1.8743	1.4374
N61Z	Infections, Female Reprod Syst	0.8041	0.6050	0.8532	0.6089
N62A	Mnstrl&Oth Fem Repr Sys Dis+Cc	0.5586	0.3814	0.6947	0.5144
N62B		0.5589	0.3986	0.6153	0.4428
	Mnstrl&Oth Fem Repr Sys Dis-Co	0.2810	0.1880	0.3313	0.2200
001A	Caesarean Delivery +Ccc	3.1481	2.4669	4.0085	3.0158
001B	Caesarean Delivery +Scc	2.0309	1.6002	2.9353	2.2012
001C	Caesarean Delivery -Cscc	1.6214	1.2793	2.3441	1.7730
002A	Vaginal Delivery +Or Pr +Osco	1.7178	1.3985	2.2528	1.7291
002B	Vaginal Delivery +Or Pr -Cscc	1.1893	1.0051	1.7868	1.4444
003Z	Ectopic Pregnancy	1.0801	0.7267	1.3846	0.9006
004Z	Postpartum & Post Abortn+Or Pr	0.8414	0.5861	0.9064	0.6135
005Z	Abortion+ Or Proc	0.4199	0.2819	0.5782	0.3651
060A	Vaginal Delivery +Cscc	1.4293	1.1948	1.9047	1.5268
060B	Vaginal Delivery -Cscc	0.9513	0.8220	1.4251	1.1949
060C	Vaginal Del Single Uncompl	0.7528	0.6627	1.2076	1.0343
061Z	Postpartum & Post Abortn-Or Pr	0.4109	0.3350	0.7021	0.5975
O63Z	Abortion-Or Proc	0.3562	0.2365	0.4082	0.2826
064A	False Labour <37 Wk/+Ccc	0.4873	0.3923	0.4212	0.3370
064B	False Labour >=37 Wk -Ccc	0.1330	0.1078	0.2242	0.1816
066A	Antenatal&Oth Obstetric Adm	0.5348	0.4145	0.5817	0.4547
066B	Antenatal&Oth Obstetric Adm,Sd	0.1153	0.0788	0.1452	0.0986
P01Z	Neonate,D/T<5Day Adm+Sig Or Pr	1.0426	0.6974	0.9910	0.6454
P02Z	Neo,Cardiothoracic/Vascular Pr	17.0782	11.7461	12.9301	8.5871
P03Z	Neo,Admwt 1000-1499G+Sig Or Pr	18.5217	14.7955	0.0000	0.0000
P04Z	Neo,Admwt 1500-1999G+Sig Or Pr	15.2694	11.7635	15.9252	12.4327
P05Z	Neo,Admwt 2000-2499G+Sig Or Pr	11.3208	8.8366	7.4720	5.7717
P06A	Neo,Admwt >2499G+Sig Or Pr+Mmp	13.6527	10.5184	0.0000	0.0000
P06B	Neo,Admwt >2499G+Sig Or Pr-Mmp	4.7993	3.5676	3.2589	2.4090
P60A	Neo,D/Tr<5D Adm-Sig Pr+Newborn	0.3956	0.2893	0.4467	0.3156
P60B	Neo,D/Tr<5D Adm-Sig Pr-Newborn	0.9358	0.2033	0.4922	
P61Z	Neonate, Admission Wt <750 G	28.6035	23.2262		0.3401
P62Z	Neonate, Admission Wt 750-999G	22.8254	18.4631	0.0000	0.0000
P63Z	Neo,Admwt 1000-1249G-Sig Or Pr	22.8254 10.5377		25.2904	20.2447
P64Z	Neo,Admwt 1250-1499G-Sig Or Pr		8.6744	7.6462	6.0305
P65A	Neo,Admwt 1500-1999G-Sg Op+Mmp	7.3489 7.2872	5.9904 5.8613	7.2527 6.5446	5.5604 4.8737
P65B	Neo,Admwt 1500-1999G-Sg Op+Mjp	5.1101	4.1920	6.5446 5.6705	
P65C	Neo,Admwt 1500-1999G-Sg Op+Otp	3.6684	3.0348	4.6382	4.3513
P65D	Neo,Admwt 1500-1999G-Sg Op-Prb				3.5006
P66A	Neo,Admwt 2000-2499G-Sg Op+Mmp	3.4574 4.9605	2.7067 3.9956	3.9816 4.4521	3.1061 3.3335
P66B	Neo,Admwt 2000-2499G-Sg Op+Mjp	3.4395	2.8029	3.6090	2.8044
P66C	Neo,Admwt 2000-2499G-Sg Op+Otp	2.2860	1.8840	2.6750	2.0449
P66D	Neo,Admwt 2000-2499G-Sg Op-Prb	0.9446	0.7518	1.0610	0.8136
P67A	Neo,Admwt >2499G-Sig Or Pr+Mmp	3.7415	2.9715	2.8412	2.1336
P67B	Neo,Admwt >2499G-Sig Or Pr+Mip	1.9418	1.5590	1.7347	1.3071
P67C	Neo,Admwt >2499G-Sig Or Pr+Otp	1.0065	0.8076		
P67D	Neo,Admwt >2499G-Sig Or Pr-Prb			1.1362	0.8430
Q01Z	Splenectomy	0.4401 3.3972	0.3541	0.5870 4.2775	0.4425 2.8978

		Cost Weight			
		Teaching Hospitals Non-Teaching Ho			ng Hospitals
		Public	Private	Public	Private
AR-DRG	AR-DRG Description	Patient	Patient	Patient	Patient
Q02A	Oth Or Pr Bld&Bld Frm Org+Cscc	4.9341	3.4350	5.1143	3.5750
Q02B	Oth Or Pr Bld&Bld Frm Org-Cscc	1.0591	0.6638	1.0330	0.6168
Q60A	Reticlendo&Imnty Dis+Cscc	2.2546	1.7552	2.2689	1.7677
Q60B	Reticlendo&Imnty Dis-Cscc+Mal	1.1182	0.8705	1.0368	0.8029
Q60C	Reticlendo&Imnty Dis-Cscc-Mal	0.2802	0.1790	0.4184	0.3089
Q61A	Red Blood Cell Disders + Ccc	1.7372	1.2695	1.9894	1.4804
Q61B	Red Blood Cell Disders + Scc	0.8655	0.6192	1.0400	0.7765
Q61C	Red Blood Cell Disders - Cscc	0.3318	0.2368	0.4149	0.2897
Q62Z	Coagulation Disorders	0.5729	0.4080	0.8245	0.6082
R01A	Lymphma&Leukma+Mjr Or Pr +Cscc	9.3254	6.6601	8.5382	5.9602
R01B	Lymphma&Leukma+Mjr Or Pr -Cscc	3.0561	2.0194	2.5855	1.5303
R02A	Oth Nplstc Dsrd+Mjr Or Pr+Cscc	4.6313	3.2752	5.4406	3.8142
R02B	Oth Nplstc Dsrd+Mjr Or Pr-Cscc	2.2189	1.5029	2.5057	1.5928
R03A	Lymphma Leukma+Oth Or Pr +Cscc	7.3829	5.2241	6.8322	4.6952
R03B	Lymphma Leukma+Oth Or Pr -Cscc	1.5275	0.9561	1.3636	0.7914
R04A	Oth Nplstc Dsrd+Oth Or Pr+Cscc	2.6411	1.8942	2.2979	1.5194
R04B	Oth Nplstc Dsrd+Oth Or Pr-Cscc	1.1364	0.6497	1.2775	0.7213
R60A	Acute Leukaemia + Ccc	7.3684	5.6673	8.8723	6.8685
R60B	Acute Leukaemia + Scc	1.4993	1.1434	1.5350	1.2504
R60C	Acute Leukaemia - Cscc	0.9205	0.6995	0.8654	0.6540
R61A	Lymphma &N-Acute Leukaemia+Ccc	5.1404	3.9142	5.4690	4.1439
R61B	Lymphma &N-Acute Leukaemia-Ccc	1,7243	1.3492	1.6662	1.3312
R61C	Lymphoma/N-A Leukaemia,Sameday	0.1957	0.1320	0.3173	0.2225
R62A	Other Neoplastic Disorders +Cc	1.7626	1.3671	1.9855	1.5425
R62B	Other Neoplastic Disorders -Cc	0.6864	0.4862	0.7556	0.5501
R63Z	Chemotherapy	0.2136	0.1752	0.3225	0.2825
R64Z	Radiotherapy	0.4606	0.3982	0.0000	0.0000
S60Z	Hiv, Sameday	0.4147	0.3163	0.4670	0.3727
S65A	Hiv-Related Diseases +Ccc	9.1585	5.6758	10.2215	6.9879
S65B	Hiv-Related Diseases +Scc	3.2980	2.0114	4.0099	2.5577
S65C	Hiv-Related Diseases -Cscc	2.4076	1.3635	2.5568	1.5902
T01A	Or Proc Infect& Paras Dis+Ccc	8.9340	6.6288	10.1327	7.3569
T01B	Or Proc Infect& Paras Dis+Smcc	3.2142	2.3400	3.8829	2.7960
T01C	Or Proc Infect & Paras Dis-Co	1.9633	1.3865	2.3217	1.6193
T60A	Septicaemia + Cscc	2.6823	2.0206	2.8520	2.1671
T60B	Septicaemia - Cscc	1.2968	0.9280	1.2618	0.9523
T61A	Pstop&Psttr Inf A>54/+Cscc	1.4516	1.0595	1.5993	1.2315
T61B	Postop&Posttr Infect A<55-Cscc	0.8318	0.6087	0.8847	0.6778
T62A	Fever Of Unknown Origin + Cc	1.3378	0.8087	1.3832	1.0337
T62B	Fever Of Unknown Origin - Cc	0.5560	0.3852	0.5782	0.4181
T63A	Viral Illness A>59/+Cc	0.8901	0.5852		
T63B	Viral Illness A<60 -Cc	0.4497	0.8238	0.9130 0.5328	0.6728 0.3863
T64A	Oth Infectous&Parstic Dis+Cscc	3.6240	2.7426	2.8443	
T64B	Oth Infectous&Parstic Dis-Cscc	0.7533			2.1732
U40Z	Mental Health Treat,Samedy+Ect		0.5356	0.9109	0.6809
U60Z	Mental Health Treat,Samedy-Ect	0.1366	0.1039	0.1903	0.1330
U61A	Schizophrenia Disorders+Mhls	0.2159	0.1526	0.2508	0.1733
U61B	Schizophrenia Disorders-Mhis	3.2090	2.6372	4.0358	3.4022
U62A		1.6455	1.3300	2.3462	1.9591
	Par&Acute Psych Dsrd+Cscc/Mhis	2.2375	1.8399	2.8328	2.3319
U62B	Par&Acute Psych Dsrd-Cscc-Mhls	1.0915	0.8452	1.1782	0.9382

		Cost Weight			
		Teaching Hospitals Non-Teaching Hosp			
AR-DRG	AR-DRG Description	Public Patient	Private Patient	Public Patient	Private Patient
U63A	Mjr Affect Dsrd A>69/+Cscc	3.4486	2.7855	4.1673	3.4498
U63B	Major Affective Dsrd A<70-Cscc	2.1896	1.7616	2.5830	2.1086
U64Z	Oth Affect & Somatoform Dsrd	1.2766	1.0015	1.3919	1.1350
U65Z	Anxiety Disorders	1.0501	0.8221	1.0008	0.8314
U66Z	Eating & Obsessv-Compulsv Dsrd	4.8200	3.9392	4.7428	3.9593
U67Z	Personity Dsrd&Acute Reactions	1.0625	0.8550	1.3240	1.1111
U68Z	Childhood Mental Disorders	2.6945	2.3018	2.6957	2.3132
V60A	Alcohol Intoxicatn&Withdrwl+Cc	0.8445	0.6262	0.9497	0.7204
V60B	Alcohol Intoxicatn&WithdrwI-Cc	0.3095	0.2213	0.4240	0.3132
V61Z	Drug Intoxictn & Withdrawal	0.9409	0.7408	1.3692	1.1060
V62A	Alcohol Use Dsrd & Dependence	0.8538	0.6674	1.3226	1.0796
V62B	Alcohol Use Dsrd & Dependnc+Sd	0.1457	0.1026	0.3813	0.2406
V63A	Opioid Use Dsrd & Dependence	0.6651	0.5091	1.0134	0.8193
V63B	Opioid Use Dsrd&Depend-Advice	0.4964	0.3695	0.5744	0.4295
V64Z	Other Drug Use Disord & Depend	0.4979	0.3793	0.7475	0.5966
W01Z	Ventiln/Cranio Mult Sig Trauma	19.3103	13.9607	23.2933	16.5901
W02Z	Hip, Fernr&Limb Pr Mult Sig Trma	7.7289	5.1002	8.3234	5.2473
W03Z	Abdominal Pr Mult Sig Trauma	5.4041	3.6829	6.0647	4.2034
W04Z	Othr Or Pr For Mult Sig Trauma	7.2750	4.9555	8.1198	5.4266
W60Z	Multiple Trauma, Died/Transf<5	1.9542	1.1826	1.5812	0.7551
W61Z	Multiple Trauma - Signif Procs	3.2899	2.4546	3.1228	2.3475
X02Z	Mic Tt/Skin Grafts Inj To Hand	1.2427	0.8612	1.3965	0.9026
X04A	Other Pr Inj Lwr Lmb A>59/+Cc	2.6815	1.8476	2.6817	1.7859
X04B	Other Pr Inj Lowr Limb A<60-Cc	1.0794	0.7624	1.2506	0.8499
X05Z	Other Pr For Injuries To Hand	0.8131	0.5637	1.0438	0.6945
X06A	Other Pr Other Injuries + Cscc	3.2477	2.2872	3.2935	2.2947
X06B	Other Pr Other Injuries - Cscc	0.9803	0.6784	1.1197	0.7590
X07A	Sk Graft Inj-Hand+Mic Tt/+Cscc	5.0189	3.6919	6.3033	4.6544
X078	Sk Graft Inj-Hand-Mic Tt-Cscc	2.1621	1.5993	2.7278	1.9909
X60A	Injuries A>64 + Cc	1.1436	0.8563	1.3790	1.0628
X60B	Injuries A>64 - Cc	0.3774	0.2487	0.4866	0.3453
X60C	Injuries A<65	0.3510	0.2276	0.4180	0.2845
X61Z	Allergic Reactions	0.3476	0.2508	0.4061	0.3020
X62A	Poisng/Toxc Eff Drugs A>59/+Cc	0.9039	0.6765	0.9466	0.3020
X62B	Poisng/Toxc Eff Drugs A<60 -Cc	0.3476	0.2519	0.3400	0.2964
X63A	Sequelae Of Treatmnt+Cscc	1.4487	1.0634	1.5294	1.1240
X63B	Sequelae Of Treatmnt-Cscc	0.5441	0.3904	0.6842	0.5019
X64A	Ot Inj.Pois&Tox Ef Dx A>59/+Cc	0.9474	0.6960	1.0540	0.8096
X64B	Ot Inj,Pois&Tox Eff Dx A<60-Cc	0.3271	0.2441	0.3816	0.2866
Y01Z	Severe Full Thick Burns	36.9577	27.9638	0.0000	0.0000
Y02A	Oth Burn+Skn G A>64/+Cscc/Comp		· · ·		
Y02B	Oth Burn+Skn Gr A<65-Cscc-Comp	8.2901	6.6684 2 1571	7.4493	5.6959
Y03Z	Other Or Procs For Other Burns	2.7531	2.1571	3.2001	2.3957
Y60Z	Burns, Trans Oth Acut Care <5 D	1.6512	1.2963	2.0674	1.5850
Y61Z	Severe Burns	0.4855	0.3577	0.4383	0.2976
Y62A	Other Burns A>64/+Cscc/Comp	1.4197	1.1247	1.1089	0.8703
Y62B	Other Burns A<65 -Cscc -Comp	1.7585	1.3992	1.9016	1.6369
Z01A	•	0.6623	0.5331	0.6755	0.5401
	Or Pr+Dx Oth Cnt Hith Srv+Cscc	1.3476	0.9352	1.6438	1.0922
Z01B	Or Pr+Dx Oth Cnt Hith Srv-Cscc	0.7131	0.4726	0.7671	0.4718
Z40Z	Follow Up +Endoscopy	0.2613	0.1895	0.3190	0.1957

		Cost Weight				
		Teaching H	lospitals	Non-Teachi	ng Hospitals	
		Public	Private	Public	Private	
AR-DRG	AR-DRG Description	Patient	Patient	Patient	Patient	
Z60A	Rehabilitation + Cscc	2.0574	1.7309	4.2040	2,7628	
Z60B	Rehabilitation - Cscc	1.9392	1.6727	2.7884	2.4422	
Z60C	Rehabilitation, Sameday	0.4015	0.2851	0.2134	0.1681	
Z61Z	Signs & Symptoms	0.6444	0.4398	0.7038	0.5138	
Z62Z	Follow Up -Endoscopy	0.2906	0.1791	0.3460	0.2365	
Z63A	Other Aftercare + Cscc	1.8536	1.4613	2.3154	1.9290	
Z63B	Other Aftercare - Cscc	0.5770	0.4251	0.8273	0.6794	
Z64A	Oth Fctr Infl Health Status	0.6752	0.4458	1.9715	1.6537	
Z64B	Oth Fctr Infl Health Status,Sd	0.1947	0.1325	0.2526	0.1573	
Z65Z	Mult, Oth&Unspcfd Congntl AnmIs	0.8028	0.5391	2.4945	1.8639	
901Z	Ext Or Pr Unrel To Pdx	4.1344	2.9185	4.2712	2.9747	
902Z	Non-Ext Or Pr Unrel To Pdx	2.2754	1.6443	2.0870	1.4751	
903Z	Prostatic Or Pr Unrel To Pdx	4.9642	3.6611	8.6257	6.7632	
960Z	Ungroupable	1.1296	0.7607	0.9207	0.4767	
961Z	Unacceptable Principal Dx	0.3328	0.2306	0.3299	0.1431	
963Z	Neonatal Dx Not Consnt Age/Wgt	3.1777	2.5690	2.6453	2.2147	

Schedule 2— Incorporated hospitals and public hospital sites: fees for non-admitted patients

1—Interpretation

(1) In this Schedule, unless the contrary intention appears—

disposition category, in relation to a non-admitted patient of a public hospital site, means the disposition category of the patient following an occasion of service provided by an emergency department of the public hospital site, being one of the following:

- (a) admitted—where the patient is admitted to the public hospital site, transferred to another public hospital site or provided with outreach services;
- (b) died—where the patient dies in the emergency department after treatment or care has commenced (this excludes patients who are dead on arrival at the public hospital site);
- (c) home—where the patient (not being a patient referred to in paragraph [a] or [b]) leaves the emergency department after treatment or care has commenced (whether or not treatment or care has been completed);

emergency department (ED), in relation to a public hospital site, means a designated accident and emergency department of the public hospital site that provides emergency treatment and care to non-admitted patients;

emergency department service means treatment or care provided by an emergency department of a public hospital site;

emergency occasion of service means an occasion of service in which emergency treatment or care is provided by a public hospital site;

group occasion of service, in relation to outpatient services provided by a public hospital site to a non-admitted patient, means each occasion on which—

- (a) the same treatment or care is provided by the outpatient clinic to two or more patients; or
- (b) treatment or care by more than one medical practitioner or other health professional is provided by the clinic to the same patient;

occasion of service, in relation to services provided by a public hospital site, means each occasion on which treatment or care is provided by the public hospital site to a non-admitted patient and includes any diagnostic or imaging services (other than Magnetic Resonance Imaging) performed as part of that treatment or care;

outpatient clinic, in relation to a public hospital site, means a designated outpatient clinic of the public hospital site that provides non-emergency treatment and care (usually by appointment) to non-admitted patients;

outpatient service means treatment or care provided by the outpatient clinic of a public hospital site;

outreach occasion of service means an occasion of service in which outreach services are provided by a public hospital site;

prescription item means-

- (a) a pharmaceutical or other item supplied on the prescription of a medical practitioner, dentist or other person authorised to prescribe the item; or
- (b) an ancillary item required for the administration of such pharmaceutical or other item;

SMO means salaried medical officer;

specialist, teaching, other metropolitan, country Accident and Emergency SMO, large country and other country, in relation to the emergency department or outpatient classification of a public hospital site, means a public hospital site referred to in the first column of the Table in Schedule 4 whose emergency department or outpatient classification is identified in the second or third columns of that Table as specialist, teaching, other metropolitan, country Accident and Emergency SMO, large country or other country, as the case may be;

triage, in relation to a non-admitted patient of a public hospital site, means an assignment by the public hospital site to the patient of a classification of the level of urgency of the treatment required by the patient on an occasion of service in an emergency department of the public hospital site, determined in accordance with the following scale:

- (a) *triage 1*—Resuscitation, where the patient requires treatment within seconds;
- (b) *triage* 2—Emergency, where the patient requires treatment within 10 minutes;

- (c) *triage* 3—Urgent, where the patient requires treatment within 30 minutes;
- (d) *triage 4*—Semi-urgent, where the patient requires treatment within 60 minutes;
- (e) *triage* 5—Non-urgent, where the patient requires treatment within 120 minutes.
- (2) A reference in this Schedule to a Table of a specified number in this Schedule is a reference to the Table of that number in clause 9.

2—Fee for emergency department or emergency occasion of service

(1) The fee to be charged by a public hospital site for an occasion of service provided by an emergency department of the public hospital site to a nonadmitted patient must be calculated as follows:

Fee = ED Price \times ED Cost Weight

where----

- (a) the ED Price is the price specified in the second or third column of Table 1 in this Schedule (according to the classification of the patient as public or private) for an emergency department service; and
- (b) the ED Cost Weight is the cost weight specified in the third, fourth, fifth, sixth or seventh column (according to the emergency department classification of the public hospital site providing the service) of Table 2 in this Schedule for the disposition category and triage of the patient specified in the first and second columns of the Table.
- (2) Where the emergency department classification of a public hospital site is other country, the fee to be charged by the public hospital site for an emergency occasion of service provided by the public hospital site to a nonadmitted patient must be calculated as follows:

Fee = ED Price \times Emergency Service Cost Weight

where----

- (a) the ED Price is the price specified in the second or third column of Table 1 in this Schedule (according to the classification of the patient as public or private) for an emergency department service; and
- (b) the Emergency Service Cost Weight is 0.406.

3—Fee for outpatient of occasion of service

The fee to be charged by a public hospital site for an occasion of service provided by an outpatient clinic of the public hospital site to a non-admitted patient must be calculated as follows:

Fee = OP Price \times OP Cost Weight

where----

- (a) the OP Price is the price specified in the second or third column of Table 1 in this Schedule (according to the classification of the patient as public or private) for an outpatient service; and
- (b) the OP Cost Weight is the cost weight specified in the second, third, fourth, fifth or sixth column (according to the outpatient classification of the public hospital site providing the service) of Table 3 in this Schedule for the category of the treatment or care provided that is specified in the first column of the Table.

4—Fee for outpatient group occasion of service

The fee to be charged by a public hospital site for a group occasion of service provided by an outpatient clinic of the public hospital site to a non-admitted patient must be calculated as follows:

Fee = OP Price \times OP Cost Weight

where----

- (a) the OP Price is the price specified in the second or third column of Table 1 in this Schedule (according to the classification of the patient as public or private) for an outpatient service; and
- (b) the OP Cost Weight is the cost weight specified in the second, third, fourth, fifth or sixth column (according to the outpatient classification of the public hospital site providing the service) of Table 4 in this Schedule for the category of treatment or care provided that is specified in the first column of the Table.

5—Fee for outreach occasion of service

The fee to be charged by a public hospital site for an outreach occasion of service provided by the public hospital site to a non-admitted patient must be calculated as follows:

Fee = Outreach Price \times Outreach Cost Weight

where----

- (a) the Outreach Price is the price specified in the second or third column of Table 1 in this Schedule (according to the classification of the patient as public or private) for an outreach service; and
- (b) the Outreach Cost Weight is the cost weight specified in the second column of Table 5 in this Schedule for the category of the treatment or care provided that is specified in the first column of the Table.

6—Additional fees

The fees specified below (payable in addition to any other fee prescribed in this Schedule for an occasion of service) are to be charged by a public hospital site for the provision to a non-admitted patient of the services specified:

(a) Magnetic Resonance Imaging (maximum fee per scan)—\$627.20;

- (b) for public hospital sites not participating in arrangements under the Pharmaceutical Reform Agreement the fee for the supply of a prescription item (per item)—\$26.30
- (c) for public hospital sites participating in arrangements under the Pharmaceutical Reform Agreement between South Australia and the Commonwealth of Australia, the following charges apply for the provision of pharmaceuticals if supplied on discharge from the public hospital site and/or provided as part of an outpatient consultation:
 - the fee for the supply of a prescription item (per item) will be the community co-payment rate for pharmaceuticals as set under the Commonwealth *National Health Act, 1953* each year on 1 January will apply for the supply of prescription items (per item)
 - (ii) compensable patients will be charged an amount for non-Pharmaceutical Benefit Scheme items supplied that equates to the actual cost of the item
 - (iii) non-Medicare patients will be charged an amount for non-Pharmaceutical Benefit Scheme and Pharmaceutical Benefit Scheme items supplied that equates to the actual cost of the items

7—Retrieval fee (non-admitted patients)

Where a retrieval team provided by a public hospital site monitors and treats a seriously ill or seriously injured patient (who is not an admitted patient of that or any other public hospital site) during the transportation of the patient to the public hospital site, the fee to be charged by the public hospital site providing the retrieval team is as follows:

Provision of retrieval team-\$1 952.

8—Transportation fee

- (1) Where, in addition to providing a service referred to in this Schedule, a public hospital site transports, or arranges for the transportation of, a non-admitted patient to or from (or between different facilities of) the public hospital site, the public hospital site may charge an additional fee equal to the cost to the public hospital site of providing, or arranging for the provision of, that transportation.
- (2) Subclause (1) does not apply to the transportation of a patient with a retrieval team provided by the public hospital site.

9—Tables

Table 1: Non-admitted Patient Prices

Type of Service	Price		
	Public Patient	Private Patient	

	Р	rice
Type of Service	Public Patient	Private Patient
Emergency Department	\$221	\$164
Outpatient	\$177	\$88
Outreach	\$171	\$86

Patient Class	fication	Public Hospital Site ED Classification					
Disposition Triage		Specialist	Teaching	Other Metro	Country A&E SMO	Large Country	
HOME	1	2.213	2.137	1.165	1.165	0.632	
HOME	2	1.481	2	1.935	1.935	1.245	
HOME	3	1.361	1.735	1.877	1.877	1.044	
HOME	4	1.258	1.43	1.421	1.421	0.901	
HOME	5	1.166	1.152	1.217	1.217	0.75	
ADMITTED	1	6.112	5.379	2.272	2.272	2.77	
ADMITTED	2	2.071	2.87	1.565	1.565	1.321	
ADMITTED	3	1.723	2.623	1.521	1.521	1.157	
ADMITTED	4	1.638	2.247	1.282	1.282	0.953	
ADMITTED	5	0.929	2.247	1.286	1.286	0.88	
DIED	1	2.988	2.988	2.988	2.988	1.247	
DIED	2	2.988	2.988	2.988	2.988	1.247	
DIED	3	2.988	2.988	2.988	2.988	1.247	
DIED	4	2.988	2.988	2.988	2.988	1.247	
DIED	5	2.988	2.988	2.988	2.988	1.247	

Table 2: Emergency Department (ED) Weights

Table 3: Outpatient (OP) Weights

		Hospital or Facility OP Classifications					
Treatment or Care	Specialist	Teaching	Other Metro	Large Country	Other Country		
Adolescent health	3.77	3.77	3.77	0.168	0.168		
Allergy	1.77	0.915	1.002	0.079	0.079		
Asthma	1.577	1.501	1.501	1.012	1.012		
Audiology	0.628	0.564	0.909	0.39	0.39		
Behavioural Medicine	1.518	1.518	1.518	0.208	0.208		
Bone Marrow Transplant	6.084	6.084	6.084	6.084	6.084		
Breast	1.351	1.351	1.351	2.915	1.378		
Burns	1.682	1.87	1.87	1.293	0.572		
Cardiac	2.901	1.029	0.888	0.091	0.091		
Cardiac Surgery	1.516	1.516	1.516	0.091	0.091		
Chemotherapy	10.005	5.230	5.230	5.602	5.602		
Colorectal	0.791	0.791	0.933	0.232	0.533		
CPU	1.063	0.804	0.804	0.804	0.804		
Craniofacial	1.491	0.822	0.822	0.804	0.804		
Dental	0.551	1.296	1.296	0.064	0.064		
Dermatology	0.999	1.208	0.52	0.464	0.464		
Diabetes	1.659	0.549	1.316	0.258	0.309		
Diabetes Education	0.631	0.631	0.369	0.276	0.353		
Diagnostic service	0	0	0	0	0		
Ear Nose Throat	0.751	0.937	0.486	0.192	0.192		
Eating Disorders	0.836	0.836	0.836	0.319	0.297		
Endocrine	1.259	0.6	0.568	0.53	0.53		
Endoscopy Colonoscopy	20.126	6.336	6.336	6.788	6.788		
Endoscopy Other	13.240	7.313	7.313	7.834	7.834		
Endoscopy Oesophagoscopy	6.369	6.369	6.369	6.823	6.823		
Endoscopy Panendoscopy	14.674	5.755	5.755	6.165	6.165		
Endoscopy Sigmoidoscopy	10.482	10.482	10.482	11.229	11.229		
Family Planning	1.425	1.01	1.01	0.583	0.583		
Fracture	0.916	0.821	1.033	0.83	0.83		
Gastroenterology	2.828	1.731	0.78	0.667	0.424		
General Medical	1.727	1.134	1.134	0.928	0.323		
General Surgery	1.424	1.128	0.583	0.232	0.533		
Genetic	1.008	2.27	2.27	0.928	0.323		
Geriatric	1.502	1.502	2.341	0.846	0.846		
Gynaecology	0.884	0.98	0.628	0.206	0.248		
Gynaecology Oncology	1.621	1.621	0.575	0.206	0.248		
Haematology	2.94	2.963	0.519	0.296	0.425		
Hepatobiliary	1.227	1,227	1.227	0.928	0.323		
HIV	6.258	6.258	6.258	6.258	6.258		
Hypertension	0.877	0.877	0.877	0.091	0.091		
immunology	2.483	0.915	0.915	0.655	0.655		
Infectious Disease	2.702	1.186	1.186	0.928	0.323		
Liver Transplant	2.683	1.183	1.183	1.183	1.183		

		Hospital or Facility OP Classifications					
Treatment or Care	Specialist	Teaching	Other Metro	Large Country	Other Country		
Metabolic	2.81	2.81	2.81	2.888	2.888		
Neonatal	2.228	2.214	2.214	0.388	0.388		
Nephrology	3.151	2.584	2.23	0.983	0.983		
Neurology	2.631	1.514	1.402	0.949	0.949		
Neurosurgery	0.942	1,584	0.377	0.064	0.064		
Nutrition/Dietetic	0.824	0.876	0.319	0.319	0.297		
Obstetrics	0.87	0.975	0.603	0.479	0.377		
Occupational Therapy	0.719	0.893	0.337	0.693	0.602		
Oncology	3.913 0.804 0.443	2.435	2.185	0.586	0.586		
Ophthalmology		0.575	0.382	0.093	0.303		
Optometry		0.443	0.443	0.093	0.303		
Orthopaedic	0.98	0.821	0.37	0.179	0.293		
Orthoptics	0.213	0.376	0.376	0.376	0.376		
Orthotics	1.122	1.693	0.729	1.87	1.87		
Paediatric	0.901	0.901	2.031	0.168	0.168		
Paediatric -	4.02	0.839	0.839	0,168	0.168		
Developmental/Disabilities Paediatric Surgery	1.323	0.866	0.866	0.168	0.168		
Pain	1.872	1.872	0.698	0.493	0.493		
Palliative Care	0.343	0.343	0.343	0.928	0.323		
Physiotherapy	0.415	0.29	0.236	0.436 0.078 0.265	0.323 0.221 0.078 0.274		
Plastic Surgery	1.095	1.024	0.235				
Podiatry	0.544		0.544 0.249				
Pre-admission	0.903	1.304	1.378	1.083	0.447		
Pre-anaesthesia	1.359	0.91	0.661	0.252	0.252		
Prosthetics	3.559	3.559	3.559	2.625	2.625		
Psychiatric	0.86	0.879	1,119	0.208	0.208		
Psychology	1.114	1.114	0.605	0.479	0.479		
Radiation Oncology	1.453	1.453	1.375	0.241	0.241		
Rehabilitation	1.034	1.551	0.57	0.928	0.323		
Renal Transplant	2.372	3.929	2.524	2.524	2.524		
Respiratory	3.021	1.825	1.335	1.012	1.012		
Rheumatology	2.113	1.293	0.672	0.064	0.064		
Social work	0.343	0.782	0.671	0.54	0.861		
Speech pathology	0.583	1.214	0.938	0.981	0.332		
Spinal	1.423	0.948	0.948	0.232	0.533		
Staff Vaccinations	0.155	0.839	0.839	0.514	0.514		
Stomal Therapy	0.715	0.836	0.823	1.494	1.494		
Termination of pregnancy	1.588	1.28	1.28	0.479	0.377		
Thoracic Surgery	1.44	1.44	0.716	0.716	0.716		
Treatment room	0.105	0.105	1.174	1.293	0.572		
Urology	0.779	0.999	0.764	0.245	0.249		
Vascular Surgery	0.931	0.931	0.988	0.546	0.546		

Table 4: Outpatient (OP) Group Weights

Treatment or Care Hospital or Facility OP Classification					
	Specialist	Teaching	Other Metro	Large Country	Other Country
Adolescent health	1.325	1.325	0.803	0.471	0.643
Allergy	1.325	1.325	0.803	0.471	0.643
Asthma	1.325	1.325	0.803	0.471	0.643
Audiology	1.325	1.325	0.803	0.471	0.643
Behavioural Medicine	1.325	1.325	0.803	0.471	0.643
Bone Marrow Transplant	1.325	1.325	0.803	0.471	0.643
Breast	1.325	1.325	0.803	0.471	0.643
Burns	1.325	1.325	0.803	0.471	0.643
Cardiac	0.997	0.997	0.869	0.471	0.785
Cardiac Surgery	1.325	1.325	0.803	0.471	0.643
Colorectal	1.325	1.325	0.803	0.471	0.643
CPU	1.325	1.325	0.803	0.471	0.643
Craniofacial	1.325	1.325	0.803	0.471	0.643
Dental	1.325	1.325	0.803	0.471	0.643
Dermatology	1.325	1.325	0.803	0.471	0.643
Diabetes	1.325	1.325	0.803	0.351	0.643
Diabetes Education	0.814	0.814	0.803	0.471	0.643
Diagnostic service	0	0	0	0	0
Ear Nose Throat	1.325	1.325	0.803	0.471	0.643
Eating Disorders	1.325	1.325	0.803	0.471	0.643
Endocríne	1.325	1.325	0.803	0.471	0.643
Family Planning	1.325	1.325	0.803	0.901	0.643
Fracture	1.325	1.325	0.803	0.471	0.643
Gastroenterology	1.325	1.325	0.803	0.471	0.643
General Medical	1.325	1.325	0.803	0.471	0.643
General Surgery	1.325	1.325	0.803	0.471	0.643
Genetic	1.325	1.325	0.803	0.471	0.643
Geriatric	1.325	1.325	0.803	0.471	0.643
Gynaecology	1.325	1.325	0.803	0.471	0.643
Gynaecology Oncology	1.325	1.325	0.803	0.471	0.643
Haematology	1.325	1.325	0.803	0.471	0.643
Hepatobiliary	1.325	1.325	0.803	0.471	0.643
HIV	1.325	1.325	0.803	0.471	0.643
Hypertension	1.325	1.325	0.803	0.471	0.643
Immunology	1.325	1.325	0.803	0.471	0.643
Infectious Disease	1.325	1.325	0.803	0.471	0.643
Liver Transplant	1.325	1.325	0.803	0.471	0.643
Metabolic	1.325	1.325	0.803	0.471	0.643
Neonatal	1.325	1.325	0.803	0.471	0.643
Nephrology	1.325	1.325	0.803	0.471	0.643
Neurology	1.325	1.325	0.803	0.471	0.643
Neurosurgery	1.325	1.325	0.803	0.471	0.643
Nutrition/Dietetic	1.044	1.044	0.803	2.577	0.643
Obstetrics	1.64	1.64	0.786	0.749	0.643

Treatment or Care	Hospital or Facility OP Classification					
Occupational Therapy	1.325	1.325	0.803	0.257	0.643	
Oncology	1.325	1.325	0.803	0.471	0.643	
Ophthalmology	1.325	1.325	0.803	0.471	0.643	
Optometry	1.325	1.325	0.803	0.471	0.643	
Orthopaedic	1.325	1.325	0.803	0.471	0.643	
Orthoptics	1.325	1.325	0.803	0.471	0.643	
Orthotics	1.325	1,325	0.803	0.471	0.643	
Paediatric	1.325	1.325	0.803	0.471	0.643	
Paediatric -						
Developmental/Disabilities	0.95	0.95	0.803	0.471	0.643	
Paediatric Surgery	1.325	1.325	0.803	0.471	0.643	
Pain	2.699	2.699	0.803	0.471	0.643	
Palliative Care	1.325	1.325	0.803	0.471	0.643	
Physiotherapy	0.635	0.635	0.803	0.458	0.643	
Plastic Surgery	1.325	1.325	0.803	0.471	0.643	
Podiatry	1.325	1.325	0.803	0.471	0.643	
Pre-admission	1.234	1.234	0.803	0.471	0.643	
Pre-anaesthesia	1.325	1.325	0.803	0.471	0.643	
Prosthetics	1.325	1.325	0.803	0.471	0.643	
Psychiatric	1.325	1.325	1.131	0.471	0.643	
Psychology	1.325	1.325	0.803	0.471	0.643	
Radiation Oncology	1.325	1.325	0.803	0.471	0.643	
Rehabilitation	0.171	0.171	0.803	0.471	0.643	
Renal Transplant	1.325	1.325	0.803	0.471	0.643	
Respiratory	1.325	1.325	0.803	0.471	0.643	
Rheumatology	2.224	2.224	0.803	0.471	0.643	
Social work	0.935	0.935	0.803	0.471	0.643	
Speech pathology	1.325	1.325	0.803	0.471	0.643	
Spinal	1.325	1.325	0.803	0.471	0.643	
Staff Vaccinations	1.325	1.325	0.803	0.471	0.643	
Stomal Therapy	1.325			0.471	0.643	
Termination of pregnancy	1.325	1.325	0.803	0.471	0.643	
Thoracic Surgery	1.325	1.325		0.471	0.643	
Treatment room	1.325	1.325		0.471	0.643	
Urology	1.325			0.471	0.643	
Vascular Surgery	1.325			0.471	0.643	

Treatment or Care	Outreach
Acc & Emergency	1.83
Allied Health	0.68
Dental	0.88
Groups	1.12
Medical	1.1
Obstet & Gynae	0.69
Paediatrics	0.79
Psychiatry	1.03
Radiology	1
Surgical	0.57

Table 5—Outreach Weights

Schedule 3— Incorporated hospitals and public hospital accommodation, rehabilitation, sites: domiciliary care, transportation and related fees

1—Glensic	le Ho	ospital facility, Oakden Campus (Howard House)	
Fee fo	or inp	patient accommodation—per day or part day	\$475.00
2—Hamps	tead	Rehabilitation Hospital Facility	
Head	Injur	y Service—	
(a)	Inp	patient—	
	(i)	inpatient accommodation fee—per day or part day	\$876.00
	(ii)	professional service fee (not payable by private patient)—per day or part day	\$61.50
(b)	Re	habilitation service for non-admitted patients—	
	(i)	assessment or treatment provided by a medical practitioner, per hour of attendance by the patient (maximum fee)	\$189.00
	(ii)	individual assessment or treatment provided by a person who is not a medical practitioner, per hour of attendance by the patient (maximum fee)	\$142.00

4 June 2	009] THE SOUTH AUSTRALIAN GOVERNMENT GAZETTE	2323
	 (iii) treatment as one of a group of patients provided by a person who is not a medical practitioner, per hour of attendance by the patient (maximum fee) 	\$60.00
4—A	II incorporated hospitals and public hospital sites	
(1)	Domiciliary maintenance and care visit—	
	 (a) attendance involving a service provided by a medical practitioner or other health professional (other than a paramedical aide)—per visit 	\$89.00
	(b) any other attendance—per visit	\$39.75
(2)	Where, in addition to providing a service referred to in this Schedule, a public hospital site transports, or arranges for the transportation of, a patient to or from (or between different facilities of) the public hospital site, the public hospital site may charge an additional fee equal to the cost to the public hospital site of providing, or arranging for the provision of, that transportation	
(3)	Subclause (2) does not apply to the transportation of a patient with a retrieval team provided by a public hospital site where a retrieval fee for the provision of such a team by the public hospital site during transportation is applicable under	

Schedule 3A—Incorporated hospitals and public hospital sites: Australian Cranio Facial Unit and related fees

1—Interpretation

Schedule 1 or 2

In this Schedule, unless the contrary intention appears-

aliquot public non-Medicare patient (aliquot patient) means a public patient—

- (a) who is not a compensable patient or Medicare patient; and
- (b) who the Australian Cranio Facial Unit has undertaken in writing to admit for specified treatment or care as an aliquot patient for a specified fee;

Australian Cranio Facial Unit means the Australian Cranio Facial Unit of the Women's and Children's Hospital;

occasion of service means an occasion on which treatment or care is provided to a non-admitted patient and includes any diagnostic or imaging services performed as part of that treatment or care;

South Australian Government Funded public non-Medicare patient (SAG patient) means a public patient—

- (a) who is not a compensable or Medicare patient; and
- (b) who the Australian Cranio Facial Unit has undertaken in writing to admit for specified treatment or care as a SAG patient for no fee;

Women's and Children's Hospital means the Women's and Children's Hospital facility of the Children, Youth and Women's Health Service Incorporated.

2—Fee for SAG patient

- (1) No fee is to be charged by a public hospital site for Australian Cranio Facial Unit or related treatment or care of a South Australian Government Funded public non-Medicare patient.
- (2) In this clause—

Australian Cranio Facial Unit or related treatment or care, in relation to a SAG patient, means the following:

- (a) a period of treatment, care and accommodation of an admitted patient by the Australian Cranio Facial Unit, or an occasion of service provided to a non-admitted patient by that Unit, where the treatment, care and accommodation, or occasion of service, forms part of the treatment or care for which the patient was admitted as a SAG patient;
- (b) a period of treatment, care and accommodation of an admitted patient by a public hospital site, or an occasion of service provided to a nonadmitted patient by a public hospital site, where the treatment, care and accommodation, or occasion of service, is arranged by the Australian Cranio Facial Unit and is related to treatment or care of the patient by that Unit;
- (c) accommodation for a patient between or following admissions or occasions of service referred to above where the Australian Cranio Facial Unit determines that it is necessary for the proper treatment and care of the patient for the patient to remain in this State during that period;
- (d) accommodation for one escort of a patient while the patient is an admitted patient of a public hospital site or during a period referred to in paragraph (c);
- (e) transportation of a patient between public hospital sites or between different facilities of a public hospital site,

but does not include the following:

- (f) the provision of meals to an escort of a patient;
- (g) the provision of meals to a patient other than while he or she is an admitted patient;
- (h) transportation of a patient or escort to or from a public hospital site (other than as specified in paragraph (e)).

3—Fee for aliquot patient

- (1) The fee to be charged by a public hospital for Australian Cranio Facial Unit treatment or care of an aliquot public non-Medicare patient is \$30 380.
- (2) In this clause—

Australian Cranio Facial Unit treatment or care, in relation to an aliquot patient, means the following:

- (a) a period of treatment, care and accommodation of an admitted patient by the Australian Cranio Facial Unit, or an occasion of service provided to a non-admitted patient by that Unit, where the treatment, care and accommodation, or occasion of service, forms part of the treatment or care for which the patient was admitted as an aliquot patient;
- (b) a period of treatment, care and accommodation of an admitted patient by any other part of the Women's and Children's Hospital, or an occasion of service provided to a non-admitted patient by any other part of that Hospital, where the treatment, care and accommodation, or occasion of service, is arranged by the Australian Cranio Facial Unit and is related to treatment or care of the patient by that Unit;
- (c) accommodation for a patient between or following admissions or occasions of service referred to above where the Australian Cranio Facial Unit determines that it is necessary for the proper treatment and care of the patient for the patient to remain in this State during that period;
- (d) accommodation for one escort of a patient while the patient is an admitted patient of the Women's and Children's Hospital (whether in the Australian Cranio Facial Unit or otherwise) or during a period referred to in paragraph (c),

but does not include the following:

- (e) the provision of meals to an escort of a patient;
- (f) the provision of meals to a patient other than while he or she is an admitted patient of the Women's and Children's Hospital (whether in the Australian Cranio Facial Unit or otherwise);
- (g) any transportation of a patient or escort.

Schedule 4—Classification of public hospital sites

Public hospital site classifications for emergency department (ED) services, outpatient (OP) services and services to admitted patients

	porated hospitals and public ital sites	ED type	OP type	Admitted type
	al Northern Adelaide Health ce Incorporated (CNA)			
٠	CNA Crammond Clinic facility	Teaching	Teaching	Non-teaching
•	CNA Hampstead Rehabilitation facility	Teaching	Teaching	Non-teaching
	CNA Lyell McEwin Health Service facility	Teaching	Teaching	Non-teaching
0	CNA Royal Adelaide Hospital facility	Teaching	Teaching	Teaching
9	CNA St Margaret's Rehabilitation Hospital facility	Other Metro	Other Metro	Non-teaching
0	CNA The Queen Elizabeth Hospital facility	Teaching	Teaching	Teaching
۲	CNA Modbury Hospital facility	Teaching	Teaching	Non-teaching
	en, Youth and Women's Health e Incorporated (CYW)			
0	CYW Women's and Children's Hospital facility (Paediatric)	Specialist	Specialist	Teaching
ø	CYW Women's and Children's Hospital facility (Women's)	Other Metro	Teaching	Teaching
	ern Adelaide Health Service oorated (SAdel)			
e	SAdel Repatriation General Hospital facility	Other Metro	Teaching	Non-teaching
9	SAdel Flinders Medical Centre facility	Teaching	Teaching	Teaching
۲	SAdel Noarlunga Health Service facility	Other Metro	Other Metro	Non-teaching
Count	ry Health SA Incorporated (CHSA)			
•	CHSA Angaston District Hospital facility	Other Country	Other Country	Non-teaching
٠	CHSA Balaklava Soldiers' Memorial District Hospital facility	Other Country	Other Country	Non-teaching

	porated hospitals and public ital sites	ED type	OP type	Admitted type
•	CHSA Barmera Hospital facility (also known as Riverland Regional Health Service, Barmera)	Other Country	Other Country	Non-teaching
۵	CHSA Berri Hospital facility (also known as Riverland Regional Health Service, Berri)	Other Country	Other Country	Non-teaching
9	CHSA Booleroo Centre District Hospital and Health Services facility	Other Country	Other Country	Non-teaching
٥	CHSA Bordertown Memorial Hospital facility	Other Country	Other Country	Non-teaching
•	CHSA Burra Hospital facility	Other Country	Other Country	Non-teaching
Ģ	CHSA Ceduna District Health Services facility	Other Country	Other Country	Non-teaching
۲	CHSA Clare Hospital facility	Other Country	Other Country	Non-teaching
٠	CHSA Cleve District Health and Aged Care facility	Other Country	Other Country	Non-teaching
•	CHSA Coober Pedy Hospital and Health Services facility	Other Country	Other Country	Non-teaching
۵	CHSA Cowell Community Health and Aged Care facility	Other Country	Other Country	Non-teaching
6	CHSA Crystal Brook District Hospital facility	Other Country	Other Country	Non-teaching
۲	CHSA Cummins and District Memorial Hospital facility	Other Country	Other Country	Non-teaching
¢	CHSA Elliston Hospital (also know as Mid-West Health, Elliston) facility	Other Country	Other Country	Non-teaching
۲	CHSA Eudunda Hospital facility	Other Country	Other Country	Non-teaching
۲	CHSA Gawler Health Service facility	Other Country	Large Country	Non-teaching
٥	CHSA Gumeracha District Soldiers' Memorial Hospital facility	Other Country	Other Country	Non-teaching

	porated hospitals and public ital sites	ED type	OP type	Admitted type
0	CHSA Hawker Memorial Hospital facility	Other Country	Other Country	Non-teaching
۵	CHSA Jamestown Hospital and Health Services facility	Other Country	Other Country	Non-teaching
۵	CHSA Kangaroo Island Health Service facility	Other Country	Other Country	Non-teaching
•	CHSA Kapunda Hospital facility	Other Country	Other Country	Non-teaching
۲	CHSA Karoonda and District Soldiers' Memorial Hospital facility	Other Country	Other Country	Non-teaching
ø	CHSA Kimba District Health and Aged Care facility	Other Country	Other Country	Non-teaching
۵	CHSA Kingston Soldiers Memorial Hospital facility	Other Country	Other Country	Non-teaching
ø	CHSA Lameroo District Health Services facility	Other Country	Other Country	Non-teaching
۵	CHSA Laura and Districts Hospital facility	Other Country	Other Country	Non-teaching
۲	CHSA Leigh Creek Health Services facility	Other Country	Other Country	Non-teaching
6	CHSA Loxton Hospital Complex facility	Other Country	Other Country	Non-teaching
۵	CHSA Maitland Hospital facility (also known as Central Yorke Peninsula Hospital)	Other Country	Other Country	Non-teaching
0	CHSA Mannum District Hospital facility	Other Country	Other Country	Non-teaching
6	CHSA Meningie & Districts Memorial Hospital and Health Service facility	Other Country	Other Country	Non-teaching
	CHSA Millicent and District Hospital and Health Services facility	Other Country	Other Country	Non-teaching
6	CHSA Mt Barker District Soldiers' Memorial Hospital facility	Other Country	Other Country	Non-teaching
0	CHSA Mt Gambier and Districts Health Service facility	Country A&E SMO	Large Country	Non-teaching

	porated hospitals and public ital sites	ED type	OP type	Admitted type
۵	CHSA Mt Pleasant District Hospital facility	Other Country	Other Country	Non-teaching
۵	CHSA Murray Bridge Soldiers' Memorial Hospital facility	Other Country	Other Country	Non-teaching
۵	CHSA Naracoorte Health Service facility	Other Country	Other Country	Non-teaching
9	CHSA Northern Yorke Peninsula Health Service facility (also known as Wallaroo Hospital)	Other Country	Other Country	Non-teaching
۲	CHSA Oodnadatta Health Service facility	Other Country	Other Country	Non-teaching
۲	CHSA Orroroo and District Health Service facility	Other Country	Other Country	Non-teaching
٠	CHSA Penola War Memorial Hospital facility	Other Country	Other Country	Non-teaching
•	CHSA Peterborough Soldiers' Memorial Hospital and Health Service facility	Other Country	Other Country	Non-teaching
•	CHSA Pinnaroo Soldiers' Memorial Hospital facility	Other Country	Other Country	Non-teaching
۲	CHSA Pt Augusta Hospital facility	Large Country	Large Country	Non-teaching
۲	CHSA Pt Broughton District Hospital & Health Services facility	Other Country	Other Country	Non-teaching
٩	CHSA Pt Lincoln Health Services facility	Other Country	Other Country	Non-teaching
•	CHSA Pt Pirie Regional Health Service facility	Large Country	Large Country	Non-teaching
•	CHSA Quorn Health Services facility	Other Country	Other Country	Non-teaching
9	CHSA Renmark Paringa District Hospital facility	Other Country	Other Country	Non-teaching
۵	CHSA Riverton District Soldiers' Memorial Hospital facility	Other Country	Other Country	Non-teaching
۵	CHSA Roxby Downs Health Service facility	Other Country	Other Country	Non-teaching
•	CHSA Snowtown Hospital facility	Other Country	Other Country	Non-teaching

	porated hospitals and public ital sites	ED type	OP type	Admitted type
0	CHSA South Coast District Hospital facility	Other Country	Other Country	Non-teaching
۹	CHSA Strathalbyn & District Health Service facility	Other Country	Other Country	Non-teaching
8	CHSA Streaky Bay Hospital facility	Other Country	Other Country	Non-teaching
۲	CHSA Tailem Bend District Hospital facility	Other Country	Other Country	Non-teaching
۵	CHSA Tanunda War Memorial Hospital facility	Other Country	Other Country	Non-teaching
۵	CHSA Tumby Bay Hospital and Health Services facility	Other Country	Other Country	Non-teaching
۵	CHSA Waikerie Health Services facility	Other Country	Other Country	Non-teaching
٥	CHSA Whyalla Hospital & Health Service facility	Large Country	Large Country	Non-teaching
9	CHSA Woomera Community Hospital facility	Other Country	Other Country	Non-teaching
۵	CHSA Wudinna Hospital facility (also known as Mid-West Health, Wudinna)	Other Country	Other Country	Non-teaching
9	CHSA Yorketown Hospital facility (also known as Southern Yorke Peninsula Health Service)	Other Country	Other Country	Non-teaching

HOUSING IMPROVEMENT ACT 1940

WHEREAS by notice published in the *Government Gazette* on the dates mentioned in the following table the South Australian Housing Trust Board delegate did declare the houses described in the said table to be substandard for the purposes of Part 7 of the Housing Improvement Act 1940, the South Australian Housing Trust in the exercise of the powers conferred by the said Part, does hereby fix as the maximum rental per week which shall be payable subject to section 55 of the Residential Tenancies Act 1995, in respect of each house described in the following table the amount shown in the said table opposite the description of such house and this notice shall come into force on the date of this publication in the *Gazette*.

Address of House	Allotment, Section, etc.	<u>Certificate</u> Volume	of Title Folio	Date and page of Government Gazette in which notice declaring house to be substandard published	Maximum rental per week payable in respect of each house \$
57 Arvo Avenue, Albert Park	Allotment 132 in Deposited Plan 3590, Hundred of Yatala	5693	127	9.4.09, page 1331	131.00
69 Margaret Terrace, Rosewater	Allotment 8 in Deposited Plan 464, Hundred of Port Adelaide	5648	487	26.2.09, page 751	116.00
43 Shelly Avenue, Port Willunga	Allotment 100 in Deposited Plan 4756, Hundred of Willunga	5429	461	26.3.09, page 1125	155.00
5 Wingate Street, Greenacres	Allotment 85 in Deposited Plan 4945, Hundred of Yatala	5120	960	26.3.09, page 1125	110.00
Dated at Adelaide, 4 June 2009.	М. (Curran, Dir	ector, Urb	an Strategy and Asset Invest	tment, Housing SA

HOUSING IMPROVEMENT ACT 1940

NOTICE is hereby given that the South Australian Housing Trust Board delegate in the exercise of the powers conferred by the Housing Improvement Act 1940, does hereby declare the houses described in the table hereunder to be substandard for the purposes of Part 7 of the Housing Improvement Act 1940.

No. of House and Street	Locality	Allotment, Section, etc.	Certificate Volume	<u>of Title</u> Folio
24 Blackham Crescent	Smithfield Plains	Allotment 82 in Deposited Plan 9003, Hundred of Munno Para	5556	663
7 Brown Street	Semaphore	Allotment 234 in Filed Plan 16224, Hundred of Port Adelaide	5062	234
241 Lyons Road	Dernancourt	Allotment 167 in Deposited Plan 5615, Hundred of Yatala	5984	602
5-9 Prospect Place	Adelaide	Allotment 1 in Filed Plan 149491, Hundred of Adelaide	5281	356
16 White Terrace	Fulham Gardens	Allotment 5 in Deposited Plan 8497, Hundred of Yatala	5130	983
Dated at Adelaide, 4 June 2009.		M. CURRAN, Director, Urban Strategy and Asset I	nvestment, H	lousing SA

HOUSING IMPROVEMENT ACT 1940

WHEREAS by notice published in the *Government Gazette* on the dates mentioned in the following table, the South Australian Housing Trust Board delegate did declare the houses described in the following table to be substandard for the purposes of Part 7 of the Housing Improvement Act 1940, and whereas the South Australian Housing Trust is satisfied that each of the houses described hereunder has ceased to be substandard, notice is hereby given that, in exercise of the powers conferred by the said Part, the South Australian Housing Trust does hereby revoke the said declaration in respect of each house.

Address of House	Allotment, Section, etc.	Certificate Volume	<u>of Title</u> Folio	Date and page of Government Gazette in which notice declaring house to be substandard published
20 Ballville Street, Prospect	Allotment 12 in portion of Section 349	5249	611	28.10.93, page 2118
Section 2147, Downer Terrace, Moonta Mines	Section 2147, Hundred of Wallaroo	5438	229	23.12.93, page 3049
57 Kalgoorlie Avenue, Port Noarlunga South	Allotment 417 in Deposited Plan 6016, Hundred of Willunga	5617	261	11.9.08, page 4259
214 Mannum Road, Murray Bridge (also known as Northern Heights)	Allotment 202 of Section 296, Hundred of Mobilong	5974	689	9.6.83, page 1642
Dated at Adelaide, 4 June 2009.	M. CURRAN, Director	, Urban Strate	gy and As	set Investment, Housing SA

LIEBARIES BOAND OF SOUTH AUSTRALIA FEES AND CHARGES SCHEDULE 2009-2010					
Description of Activity	Previous	New	Last		Reason
(* Denotes GST included where applicable)	Charge 2008-09	Charge 2009-2010	changed	Change	
PIJOZOCOPYING					
Resource Card	1.00	1.00	1.00 1/07/2000		
Black & White M4 welf commated standard quality (recharmoshle rand)	51.0	91.0	1006/20/1		
A3 self operated standard quality (rechargeable card)	0.30	0.30	1/07/2004		
Af staff operated	0.30	0.30	1/07/2004		
A3 staff operated	0.60	0.60	1/07/2004		
Af B4W best quality (uses colur process)	2.00	2.00	1/07/1997		
A3 B4W best quality (uses colur process)	4.00	4.00	1/01/10/1		
standpressions as man were quarter tures could proceed atest operated Photocopying of large Maps	Negotiated	Negotiated	L661/L0/T		
Galaur					
A3 self operated standard quality (rechargeable card)	na	0.75		New	New service
A4 Self operated standard quality (rechargeable card)	eu .	1.50	1 1 1 1 1 1 1 1 1 1 1 1 1 1 1 1 1 1 1	Nev	New service
A4 COLOUE DESE QUALIEY A3 colour best numlify	2.00	2.00	1/07/1999		
Transparency A4 colour best quality	00.5	4.00	556T/L0/T		
Transfer or Decal A4 colour	6.00	нu нu	1/07/1999	Delete	Service no longer available
Transfer or Decal A3 colour	10.00	ц	6661/L0/1	Delete	Service no longer available
Medium Volume					
A4 100 or more single sided - same image	Negotiated		1/07/2000		
A4 100 or more double sided - same image	Negotiated	Negotiated	1/07/2000		
A3 100 or more single sided only - same image	Negotiated		1/07/2000		
LANTHATING, MODUNTING AND BINDING					
Lenging					
Up to AS	2.00	2.00	1/07/2007		
Up to M	3.00	3.00	1/07/1997		
Up to A3	6.00	4.00	1/01/1997		
UP to M2	5,00	5.00	1/01/1997		
Binding					
A4 Bindomatic or A4 Coil (includes cover)	3.50	3.50	1/07/1998		
(autoru) - futoru) - futoru - futoru	9.00	4.00	1/07/2007		
EXX					
Send local first page	2.00	2.00	1/02/1994		
Send STD first page	4.00	4.00	1/02/1994		
Send overseas first page	6.00	6.00	1/02/1994		
Send local subsequent pages	1.00	1.00	1/02/1994		
Send 3TD subsequent pages	2.00	2,00	1/02/1994		
cond oversees succequent pages Dereite in to 10 merces	00.5	3.00	1/02/1994		
Receive additional pages	0.20	0.20	1/02/1994		
FACILITIES HIRE	Negotiated	Negotiated	1/07/2004		
5500/14/14/14/14 2000					
ASTRUDUCION TESS from Fictorial or Frinted Collections and from					
films or videos in the Collections		1			
AAA Gategories (getailed below) - all categories includes use in book or magazine, documentary film or video,	eara	Free	Free 1/07/2001		
display in public use building, post graduate thesis, connercial print,					
TV news or current affairs programs.					

2332

LIBRARKISS BOARD OF SOUTH AUGUST 2009-2010					
Description of Activity	Previous	New	Last		Reason
(* Denotes GST included where applicable)	Charge 2008-09	Charge 2009-2010	Changed	Change	
Audio Cassette Tape Copies * (cassette to cassette)	. 32.00	33.00	1/07/2008	Increase	Rise in labour cost
Audio CDs copied from the digital sound collection * (CD to CD)	32.00	33.00	1/07/2008 Increase	Increase	Rise in labour cost
Audio Cassette Tape Copies * (cassette to CD only)	na	73.00		New	
Other audio formats to CD WHS Video Tane Ponise *	na A na	POR FC DD	00067 607 6	New	the in labor the
DVD Copies of films and videos*	64.00	66.00	1/07/2008 Increase	Increase	Rise in labour cost
Retrieval of withdrawn items from offsite (Netley)					
 per first retrieval (up to 5 items per location) per successive items retrieved 	Negotiated Negotiated	Negotiated 1/07/2000 Negotiated 1/07/2000	1/07/2000		
MICEOGRAPHIC					
35mm B4W microfilm positive .	78.00	80.00	1/07/2008	Increase	Rise in labour and consumables
16mm microfiche duplicate * 35mm B#W microfilm duplicate negative *	1.90	2.00	1/07/2008	Increase Increase	Rise in labour and consumables Rise in labour and consumables
REPORTATIONS Labour fate per hour *	57.00	58,00	58.00 1/07/2008 Increase	Increase	Rise in labour cost
DIGITAL IMMAING					
Digital Image Per Scan *	19.00	20.00	1/07/2008	Increase	Rise in labour cost
Digital Image Fer Scan * upto 100Mb	40.00	42.00	1/07/2009	Increase	in labour
Digital Image Per Scan * upto 150Mb	78.00	80.00	1/07/2008	Increase	in labour
DAgital Image Per Scan * upto 200Mb Dirital Tmane tabloid merenamer *	153-00	157.00	1/07/2008	Increase	Rise in labour cost
Digital Tmage broadsheet newspaper greyscale only *	55.00	57.00	1/07/2008	Increase	in labour
14102 FORMAT SCAMS - Roiler scanner					
A2	na	33.00		Nev	
АТ	19 H	40.00		New	
A0	na :	48.00		New	
Digital photo of objects less than buck & buck *	41.00	42.00	B002/L0/T	Increase	Rise in labour cost
Burn to DVD +	13.00		1/07/2008	Delete	Service no longer available
Burn to DVD - first file	na	10.00		New	
Burn to DVD - per additional large file	Ц	5.00		New	
Burn to CD-ROM * Access of image via web server *	11.00	12.00	1/07/2008 Increase 1/07/2008 Increase	Increase	Rise in labour and consumbles Rise in labour cost
LARGE FORMAT PRINTING					
Ач					
German etching paper	вu	23.00		New	
Photo ray paper Photo pearl paper	ec.	23.00		New	
A3	1				
German etching paper	αu	33.00		New	
Photo rag paper Photo meet meet	80	33.00		New New	
A2	1				
German etching paper	na	58.00		New	
Photo rag paper Photo morel moner	8	58.00		New	
Al Al	6			M.247	
German stching paper Photo res second	80	91.00		Diew	
Photo pearl paper	e c	11.00		New	
AD					
German etchling paper Photo rad baper	e a	166.00		New Stew	
Photo pearl paper	9	125.00		New	
Printing larger than A0 cost/m ^a	na	180,00		New	

4 June 2009]

2333

(* Total mand any application)magmandmagmandConstrainedmagmagmagmagmagConstrainedmagmagmagmag <th>1 Charge <thcharge< th=""> <thcharge< th=""></thcharge<></thcharge<></th> <th></th> <th></th> <th>Heaton</th>	1 Charge Charge <thcharge< th=""> <thcharge< th=""></thcharge<></thcharge<>			Heaton
Control Control <t< th=""><th>OFTER NELLAND: 91.00 96.00 1007/2008 BAP pint: SLIF Operated 0.00 <t< th=""><th>changed</th><th>Change</th><th></th></t<></th></t<>	OFTER NELLAND: 91.00 96.00 1007/2008 BAP pint: SLIF Operated 0.00 <t< th=""><th>changed</th><th>Change</th><th></th></t<>	changed	Change	
97.00 97.00 100	57.00 57.00 59.00 107/2004 0.10 0.10 0.20 107/2004 0.10 0.10 0.20 107/2004 0.10 0.10 0.20 107/2004 0.10 0.10 0.20 107/2004 0.10 0.10 0.20 107/2004 0.10 0.10 0.20 107/2004 0.10 0.10 0.20 107/2004 0.10 0.10 0.20 107/2004 0.10 0.10 0.20 107/2004 0.10 0.10 0.10 107/2004 0.10 0.10 0.10 107/2004 0.10 0.10 0.10 107/2004 0.10 0.10 0.10 107/2004 0.10 0.10 0.10 107/2004 0.10 0.10 0.10 107/2004 0.10 0.10 0.10 107/2004 0.10 0.10 0.10 107/2004 0.10 0.10 0.10 107/2004 0.10 0.10 0.10 107/2004 0.10 0.10 0.10 107/2004 10 0.10 0.10 100 10 0.10 <			
$ \begin{array}{cccccccccccccccccccccccccccccccccccc$	0.20 0.20 1077204 0.40 0.75 1077204 0.40 0.75 1077204 0.40 0.75 1077204 0.40 0.75 1077204 0.75 0.70 1077204 0.75 0.75 1077204 0.75 0.77 1077204 0.75 0.77 1077204 0.75 0.77 1077204 0.75 0.77 1077204 0.75 0.77 1077204 0.75 0.77 1077204 0.75 0.77 1077204 0.75 0.77 1077204 0.75 0.77 1077204 0.75 0.77 1077204 0.75 0.77 1077204 0.75 0.77 1077204 0.75 0.77 1077204 0.75 0.77 1077204 0.75 0.77 1077204 0.75 0.77 1077204 <td< td=""><td>1/07/2008</td><td>Thoreace</td><td>Rise in labour and consumables</td></td<>	1/07/2008	Thoreace	Rise in labour and consumables
0.10 0.11 <th< td=""><td>0.10 0.10 0.10 0.10 0.11 0.11 0.11 0.11 0.11 0.11 0.11 0.11 0.11 0.11 0.11 0.11 0.11 0.11 0.11 0.11 0.11 0.11 0.11 0.11 0.11 0.11 0.11</td><td>1/07/2004</td><td></td><td>Change in description - added R4N</td></th<>	0.10 0.10 0.10 0.10 0.11 0.11 0.11 0.11 0.11 0.11 0.11 0.11 0.11 0.11 0.11 0.11 0.11 0.11 0.11 0.11 0.11 0.11 0.11 0.11 0.11 0.11 0.11	1/07/2004		Change in description - added R4N
$ \begin{array}{cccccccccccccccccccccccccccccccccccc$	na 0.75 0.77204 na 0.40 0.40 0.41 0.77204 0.40 0.40 0.41 0.77204 0.40 0.40 0.41 0.77204 0.40 0.40 0.40 0.40 0.40 0.40 0.40 0.40 0.40 0.40 0.40 0.40 0.40 0.40 0.7204 0.40 0.40 0.40 0.40 0.407204 0.40 0.40 0.40 0.407204 0.407204 0.41 0.40 0.40 0.407204 1077204 0.43 0.41 0.70 1077204 1077204 0.43 0.41 0.40 1077204 1077204 0.44 0.40 0.40 1077204 1077204 0.44 0.40 0.40 1077204 1077204 0.44 0.40 0.40 1077204 1077204 0.44 0.40 0.40 1077204 1077204			Change in description - added B6W
$ \begin{array}{cccccccccccccccccccccccccccccccccccc$	na 1.50 0.50 1.70 0.50 0.50 0.50 107/2004 0.50 0.50 0.50 107/2004 1.50 0.50 0.50 107/2004 0.50 2.00 2.00 107/2004 0.51 107/2004 2.00 107/2004 0.51 2.50 2.00 107/2004 0.51 2.50 2.00 107/2004 0.51 2.50 2.00 107/2004 0.51 2.50 2.00 107/2004 0.51 2.50 107/2004 10.00 0.51 2.50 107/2004 10.07/2004 0.51 2.50 107/2004 10.07/2004 0.51 2.50 107/2004 10.00 0.51 2.50 107/2004 10.07/2004 0.51 2.50 107/2004 10.00 0.51 2.50 107/2004 10.01 0.51 2.50 107/2004 10.01 1.52		New	New service
0.0 0.0 <td>0.40 0.40 1072004 0.50 0.50 1077204 0.50 1077204 0.50 1077204 0.50 1077204 0.50 1077204 0.50 1077204 0.50 1077204 0.50 1077204 0.50 1077204 0.50 1077206 0.50 1077206 0.50 1077206 0.50 1077206 0.70 1</td> <td></td> <td>New</td> <td>New service</td>	0.40 0.40 1072004 0.50 0.50 1077204 0.50 1077204 0.50 1077204 0.50 1077204 0.50 1077204 0.50 1077204 0.50 1077204 0.50 1077204 0.50 1077204 0.50 1077206 0.50 1077206 0.50 1077206 0.50 1077206 0.70 1		New	New service
$ \begin{array}{cccccccccccccccccccccccccccccccccccc$	0.50 0.30 1/07/2004 1.50 1.50 1.50 1/07/2004 1.50 1.50 1.50 1/07/2004 1.50 1.50 1/07/2004 1.50 1/07/2004 1.50 1/07/2004 1.50 1/07/2004 1.50 1/07/2006 1.50 1/07/2008 1.50 1/07/2008			
$ \begin{array}{cccccccccccccccccccccccccccccccccccc$	3.00 a.00 a.0772004 1.00 2.00 2.00 1.00 2.00 2.00 2.00 1.00 2.00 2.00 2.00 1.00 2.00 2.00 2.00 1.00 2.00 2.00 2.00 1.00 2.00 2.00 2.00 1.00 2.00 2.00 2.00 1.00 2.00 2.00 2.00 1.00 2.00 2.00 2.00 1.00 2.00 2.00 2.00 1.00 2.00 2.00 2.00 1.00 2.00 2.00 2.00 1.00 2.00 2.00 2.00 1.0172008 2.00 2.00 2.00 1.0172008 2.00 2.00 2.00 1.0172008 2.00 2.00 2.00 1.0172008 2.00 2.00 2.00 1.0172008 2.00 2.00 2.00 1.0172008 2.00 2.00 2.00 1.0172008 2.00 2.00 2.00 1.0172008 2.00 2.00 2.00 1.0172008 2.00 2.00 2.00 1.01772008 <tr< td=""><td></td><td></td><td></td></tr<>			
$ \begin{array}{cccccccccccccccccccccccccccccccccccc$	1150 1.50 1.07/2004 5.00 2.0 107/2004 5.00 2.0 107/2004 5.00 7.0 107/2004 5.00 7.0 107/2004 5.00 7.0 107/2004 5.00 7.0 107/2006 5.00 20.0 107/2006 5.00 20.0 107/2006 5.00 107/20		Delete	Service no longer available
$ \begin{array}{cccccccccccccccccccccccccccccccccccc$	2.00 2.00 2.00 100 100 4 2.50 2.50 2.50 100 100 5.00 3.00 17.00 100 1007/2004 5.50 3.50 3.50 1007/2004 5.50 3.50 17.00 1007/2004 5.50 5.50 3.00 1007/2004 5.50 5.50 2.00 1007/2004 5.50 5.50 2.00 1007/2006 5.50 5.50 2.00 1007/2006 5.50 5.50 1007/2006 1007/2006 5.50 5.50 1007/2006 5.50 5.50 2.00 1007/2006 5.50 5.50 2.50 1007/2006 5.50 5.50 2.50 1007/2006 5.50 5.50 2.50 1007/2006 5.50 5.50 5.50 1007/2006 5.50 5.50 5.50 1007/2006 5.50 5.50 5.50 1007/2006 5.50 5.50 5.50 1007/2006 5.50 5.50 5.50 1007/2006 5.50 5.50 5.50 1007/2006 5.50 5.50 5.50			
5.00 13 1/1/2/2014 Dates Second 5.00 7.00 1/1/2/2014 Increase to cover cost of Second 5.00 3.00 1/1/2/2014 Increase to cover cost of Second 5.00 3.00 1/1/2/2014 Increase to cover cost of Second 5.00 3.00 1/1/2/2014 Increase Second Second 5.00 3.00 1/1/2/2014 Increase Second Second <t< td=""><td>6.00 5.0 5.0 1.0 1.0 7.00 3.00 1.00 1.00 1.00 1.00 3.1 1.0 1.0 1.0 1.00 1.00 1.00 3.1 1.0 1.0 1.0 1.0 1.00 <td< td=""><td></td><td></td><td></td></td<></td></t<>	6.00 5.0 5.0 1.0 1.0 7.00 3.00 1.00 1.00 1.00 1.00 3.1 1.0 1.0 1.0 1.00 1.00 1.00 3.1 1.0 1.0 1.0 1.0 1.00 <td< td=""><td></td><td></td><td></td></td<>			
$ \begin{array}{cccccccccccccccccccccccccccccccccccc$	2.50 2.50 2.50 1/7/2004 5.00 3.00 3.00 1/00 1/00 1/00 1/00 1/00 1/00 1/00 1/00 1/00 1/01/2004 to Ad size print 17.00 17.00 1/70 1/70/2004 1/01/2006		Delete	Service no longer available
$ \begin{array}{cccccccccccccccccccccccccccccccccccc$	1.00 3.00 3.00 1.00 1.00 1.00 3.00 1.00 1.00 1.00 1.00 3.00 1.00 1.00 1.00 1.00 3.00 1.00 1.00 1.00 1.00 3.00 1.00 1.00 1.00 1.00 1.00 1.00 1.00 1.00 1.00 1.00 1.00 1.00 1.00 1.01 1.00 1.00 1.00 1.00 1.01 1.00 1.00 1.00 1.00 1.01 1.00 1.00 1.00 1.00 1.01 1.00 1.00 1.00 1.00 1.01 1.00 1.00 1.00 1.00 1.01 1.00 1.00 1.00 1.00 1.01 1.00 1.00 1.00 1.00 1.01 1.00 1.00 1.00 1.00 1.01 1.00 1.00 1.00 1.00 1.01 1.00 1.00 1.00 1.00 1.01 1.00 1.00 1.00 1.00 1.01 1.00 1.00 1.00 1.00 1.01 1.00 <t< td=""><td></td><td></td><td></td></t<>			
$ \begin{array}{cccccccccccccccccccccccccccccccccccc$	5.00 7.00 7.00 7.00 100 3.50 3.50 1.00 7.00 100 17.00 17.00 17.00 10772008 100 17.00 17.00 17.00 10772008 100 100 20.00 20.00 10072008 100 17.00 17.00 10772008 100 17.00 17.00 10772008 100 100 21.00 21.00 10772008 110 100 100 10772008 111 111.00 10772008 10772008 111 111.00 100 10772008 111 111.00 100 10772008 111 111.00 100 10772008 111 111.00 100 10772008 111 111.00 100 10772008 111 111.00 100 10772008 111 111.00 100 10772008 111 111.00 110.00 10772008 111 111.00 110.00 100 111 111.00 110.00 100772008 111 111.00 110.00 10772008 111 1000			
3.50 3.50 3.50 3.70 3.00 1/7/2004 to M size print 17.00 3.00 1/7/2008 Increase to M size print 21.00 3.00 1/7/2008 Increase up to M size print 21.00 3.00 1/7/2008 Increase up to M size print 21.00 21.00 1/7/2008 Increase 10 13.00 3.00 1/7/2008 Increase 11.00 13.00 3.00 1/7/2008 Increase 11.00 13.00 3.00 1/7/2008 Increase 11.01 11.00 10.07/2008 Increase 11.01 11.00 10.01/2008 Increase 11.01 11.00 10.07/2008 Increase 11.01 11.00 10.07/2008 Increase 11.01 11.00 1/07/2008 Increase 11.01 11.00 1/07/2008 Increase 11.01 11.00 1/07/2008 Increase 11.01 11.01 1/07/2008 Increase 11.01 11.00 1/07/2008 Increase 11.01 11.01 1/07/2008 Increase 11.01 11.01 1/07/2008 Increase	1.50 3.50 3.50 2.07/2004 to AM size print 4.00 9.00 1/07/2008 up to AM size print 20.00 20.00 1/07/2008 up to AM size print 20.00 20.00 1/07/2008 up to AM size print 20.00 20.00 1/07/2008 up to AM size print 21.00 1/07/2008 cantard equipment 2.50 2.60 1/07/2008 e standard equipment 2.60 2.60 1/07/2008		Increase	Increase to cover cost of actual staff time to provide the service
4.00 9.00 1/7/2004 Increase 17.00 1/07/2008 1/07/2008 1/07/2008 21.00 1/07/2008 1/07/2008 1/07/2008 21.00 1/07/2008 1/07/2008 1/07/2008 13.00 24.00 1/07/2008 1/07/2008 13.00 20.00 1/07/2008 1/07/2008 13.00 20.00 1/07/2008 1/07/2008 13.00 1/07/2008 1/07/2008 New 5.50 5.00 1/07/2008 New 5.30 0.01 1/07/2008 New 5.40 1/07/2008 Increase New 5.50 5.00 1/07/2008 Increase 10.00 0.50 1/07/2008 Increase 2.50 1/07/2008 Increase 1/07/2008 10.00 1.007/2008 Increase 1/07/2008 10.00 1.007/2008 Increase 2.50 1/07/2008 10.00 1.007/2008 Increase 2.50 1/07/20	4.00 9.00 1/7.00 1/7.2014 17.00 1/7.00 1/7/2016 21.00 21.00 1/7/2016 21.00 21.00 1/7/2016 21.00 21.00 1/7/2016 21.00 21.00 1/7/2016 1.00 21.00 1/7/2016 1.01/2016 1.01/2016 1.01/2016 1.01/2016 1.01/2016 1.01/2016 1.01/2016 1.01/2016 1.01/2016 1.01/2016 1.01/2016 1.01/2016 1.01/2016 1.01/2016 1.01/2016 1.01/2016 1.01/2016 1.01/2016 1.01/2016 1.01/2016 1.01/2016 1.01/2016 1.01/2016 1.01/2016 1.01/2016 1.01/2016 1.01/2016 1.01/2016 1.01/2016 1.01/2016 1.01/2016 1.01/2016 1.01/2016 1.01/2016 1.01/2016 1.01/2016 1.01/2016 1.01/2016 1.01/2016 1.01/2016 1.01/21/2016 1.01/20			
6.00 9.00 1/07/2004 Increase 17.00 1/07/2008 Increase 20.00 21.00 1/07/2008 Increase 21.00 21.00 1/07/2008 Increase 23.00 1/07/2008 Increase 19.00 20.00 1/07/2008 Increase 11.00 12.00 1/07/2008 Increase 10.00 12.00 1/07/2008 Increase 25.50 5.50 1/07/2093 Increase 25.50 5.50 1/07/2008 Increase 25.50 1/07/2008 Increase 25.00 1/07/2008 Increase	6.00 9.00 1/7.00 1/7.00 1/7.200 21.00 21.00 1/772008 2/772008 24.00 21.00 1/772008 2/772008 7.90 21.00 1/772008 2/72008 7.90 21.00 1/772008 2/7.90 1/772008 13.00 7.90 7.90 1/772008 1/772008 13.00 7.90 1/772008 1/772008 1/772008 13.00 20.00 1/772008 1/772008 1/772008 14.00 20.00 1/772008 1/772008 1/772008 5.00 5.00 1/772008 1/772008 1/772008 5.00 1/77209 5.00 1/772008 1/772008 5.00 1/772008 5.00 1/772008 1/772008 5.00 1/77208 5.00 1/772008 1/772008 5.00 1/77208 5.00 1/772008 1/772008 5.100 1/77208 5.00 1/777208 1/772098			
17.00 17.00 1/7.00 1/7.2008 20.00 20.00 1/07/2008 24.00 21.00 1/07/2008 13.00 1/07/2008 1/07/2008 13.00 1/07/2008 1/07/2008 13.00 20.00 1/07/2008 13.00 20.00 1/07/2008 13.00 20.00 1/07/2008 13.00 20.00 1/07/2008 13.00 20.00 1/07/2008 10.00 1/07/2008 New 5.50 1/07/2008 Increase 0.40 0.50 1/07/2008 2.50 0.70 1/07/2008 2.50 1/07/2008 Increase 2.50 0.71/2008 Increase 2.50 0.70 1/07/2008 10.00 1/07/2008 Increase 2.50 0.70 1/07/2008 11.00 11.00 1/07/2008 12.00 1/07/2008 Increase 2.50 0.70 1/07/2008 13.00 1/07/2008 Increase 2.50 1/07/2008 Increase 2.50 1/07/2008 Increase 2.50 1/07/2008 Increase 2.00 <td< td=""><td>17.00 17.00 17.00 17.01 17.01 21.00 21.00 1/07/2008 24.00 21.00 1/07/2008 13.00 21.00 1/07/2008 13.00 21.00 1/07/2008 13.00 21.00 1/07/2008 13.00 21.00 1/07/2008 13.00 21.00 1/07/2008 13.00 21.00 1/07/2008 13.00 23.00 1/07/2008 14 0 10.00 1/07/2008 15.00 1/07/2008 2.50 1/07/2008 2.50 5.50 5.00 1/07/2008 3.80 3.80 3.80 1/07/2008 3.80 3.80 1.00 1/07/2008 3.90 3.80 1/07/2008 3.90 3.80 1/07/2008 3.90 3.80 1/07/2008 3.90 3.80 1/07/2008 3.90 3.80 1/07/2008 3.90 1.00 1/07/2008 3.90 1.00 1/07/2008 3.90 1.00 1/07/2008 3.90 1.00 1/07/2008 3.90 1.00 1/07/2008 3.90 1.00 <</td><td>1/07/2004</td><td>Increase</td><td>Increase to cover cost of actual staff time to provide the service</td></td<>	17.00 17.00 17.00 17.01 17.01 21.00 21.00 1/07/2008 24.00 21.00 1/07/2008 13.00 21.00 1/07/2008 13.00 21.00 1/07/2008 13.00 21.00 1/07/2008 13.00 21.00 1/07/2008 13.00 21.00 1/07/2008 13.00 21.00 1/07/2008 13.00 23.00 1/07/2008 14 0 10.00 1/07/2008 15.00 1/07/2008 2.50 1/07/2008 2.50 5.50 5.00 1/07/2008 3.80 3.80 3.80 1/07/2008 3.80 3.80 1.00 1/07/2008 3.90 3.80 1/07/2008 3.90 3.80 1/07/2008 3.90 3.80 1/07/2008 3.90 3.80 1/07/2008 3.90 3.80 1/07/2008 3.90 1.00 1/07/2008 3.90 1.00 1/07/2008 3.90 1.00 1/07/2008 3.90 1.00 1/07/2008 3.90 1.00 1/07/2008 3.90 1.00 <	1/07/2004	Increase	Increase to cover cost of actual staff time to provide the service
20.00 20.01 1/07/2008 21.00 21.01 1/07/2008 7.50 7.5 1/07/2008 13.00 21.00 1/07/2008 13.00 20.01 1/07/2008 13.00 20.01 1/07/2008 13.00 20.01 1/07/2008 13.00 20.01 1/07/2008 13.00 20.01 1/07/2008 11.00 12.00 1/07/2008 12.01 1/07/2008 Rev 13.00 0.01 1/07/2008 14.01 0.01 1/07/2008 15.01 1/07/2008 Increase 0.60 0.70 1/07/2008 14.01 1/07/2008 Increase 15.00 1/07/2008 Increase 16.00 1/07/2008 Increase 11.00 11.00 1/07/2008 11.00 1/07/2008 Increase 11.00 1/07/2008 Increase 11.00 1/07/2008 Increase 11.00 1/07/2008 Increase 11.00 1	22.00 20.00 1/07/2008 24.00 27.00 1/07/2008 1.00 24.00 1/07/2008 13.00 24.00 1/07/2008 13.00 20.00 1/07/2008 14.00 11.07/2008 10.00 1/07/2008 2.50 2.50 1/07/2008 2.50 2.50 1/07/2008 14.00 1/07/2008 5.50 1/07/2008 14.00 1/07/2008 14.00 1/07/2008 14.00 1/07/2008 14.00 1/07/2008 5.50 1/07/2008 14.00 1/07/2008 14.0			
21.00 21.00 1/07/2008 7.50 1/07/2008 1/07/2008 7.50 1/07/2008 Increase 13.00 20.00 1/07/2008 Increase 13.00 20.00 1/07/2008 Increase 11.00 22.00 1/07/2008 Increase 11.00 21.00 1/07/2008 Increase 12.00 12.00 1/07/2008 Increase 13.00 20.00 1/07/2008 Increase 10.00 25.00 1/07/2008 Increase 2.50 6.00 1/07/2008 Increase 2.50 2.50 1/07/2008 Increase 2.50 3.00 3.00 1/07/2008 3.60 1/07/2008 Increase 3.90 3.00 1/07/2008 13.00 1/07/2008 Increase 14.00 10.00 1/07/2008 15.00 1/07/2008 Increase 10.00 1/07/2008 Increase 10.00 1/07/2008 Increase 10.00 1/07/2008 Increase 10.00 1/07/2008 Increase 11.00 10.07/2008 Increase 10.00 1/07/2008 In	21.00 21.00 1/07/2008 7.30 7.30 1/07/2008 7.30 7.30 1/07/2008 13.00 7.30 1/07/2008 13.00 7.30 1/07/2008 14.00 20.00 1/07/2008 14.00 20.00 1/07/2008 15.00 1/07/2008 5.00 1/07/2008 0.40 0.40 0.50 1/07/2008 5.30 5.00 1/07/2008 5.40 0.70 1/07/2008 5.40 0.70 1/07/2008 5.40 0.70 1/07/2008 5.40 1/07/2008 1/07/2008 5.40 1/07/2008 1/07/2008 5.40 1/07/2008 1/07/2008 5.40 1/07/2008 1/07/2008 5.40 1/07/2008 1/07/2008 5.41 1/07/2008 1/07/2008 5.42 1/07/2008 1/07/2008 5.43 1/07/2008 1/07/2008 5.44 1/00 1/07/2008 5.40 1/07/2008 1/07/2008 5.40 1/07/2008 1/07/2008 5.40 1/07/2008 1/07/2008 5.40 1/07/2008 1/07/2008			
24.00 2.00 1/07/2008 7.50 7.50 1/07/2008 15.00 20.00 1/07/2008 15.00 20.00 1/07/2008 15.00 20.00 1/07/2008 15.00 20.00 1/07/2008 15.00 20.00 1/07/2008 15.00 20.00 1/07/2008 16.00 3.00 1/07/2008 17.30 1/07/2008 5.00 0.40 0.50 1/07/2008 2.50 5.00 1/07/2008 3.60 0.71 1/07/2008 3.60 0.71 1/07/2008 3.60 1/07/2008 1/07/2008 3.60 1/07/2008 1/07/2008 3.60 1/07/2008 1/07/2008 3.60 1/07/2008 1/07/2008 3.60 1/07/2008 1/07/2008 3.60 1/07/2008 1/07/2008 3.60 1/07/2008 1/07/2008 3.60 1/07/2008 1/07/2008 3.60 1/07/2008 1/07/2008 3.60 1/07/2008 1/07/2008 3.60 1/07/2008 1/07/2008 3.60 1/07/2008 1/07/2008 3.60 1/07/2008 <td>24.00 24.00 1/07/2008 7.50 7.40 1/07/2008 8.50 7.4 1/07/2008 13.00 20.00 1/07/2008 149.00 20.00 1/07/2008 15.00 20.00 1/07/2008 16.00 20.00 1/07/2008 5.50 6.00 1/07/2008 5.50 5.50 1/07/2008 5.50 5.50 1/07/2008 5.50 5.50 1/07/2008 5.50 5.50 1/07/2008 5.50 5.50 1/07/2008 5.50 1/07/2008 1/07/2008 5.50 10.00 1/07/2008 5.50 10.00 1/07/2008 5.50 10.00 1/07/2008 5.50 10.00 1/07/2008 5.50 10.00 1/07/2008 11.00 11.00 1/07/2008 5.50 5.50 1/07/2008 5.50 5.50 1/07/2008 5.50 5.50 1/07/2008 5.50 5.50 1/07/2008 5.50 5.50 1/07/2008 5.50 5.50 1/07/2008 5.50 5.50 1/07/2008 5.50</td> <td></td> <td></td> <td></td>	24.00 24.00 1/07/2008 7.50 7.40 1/07/2008 8.50 7.4 1/07/2008 13.00 20.00 1/07/2008 149.00 20.00 1/07/2008 15.00 20.00 1/07/2008 16.00 20.00 1/07/2008 5.50 6.00 1/07/2008 5.50 5.50 1/07/2008 5.50 5.50 1/07/2008 5.50 5.50 1/07/2008 5.50 5.50 1/07/2008 5.50 5.50 1/07/2008 5.50 1/07/2008 1/07/2008 5.50 10.00 1/07/2008 5.50 10.00 1/07/2008 5.50 10.00 1/07/2008 5.50 10.00 1/07/2008 5.50 10.00 1/07/2008 11.00 11.00 1/07/2008 5.50 5.50 1/07/2008 5.50 5.50 1/07/2008 5.50 5.50 1/07/2008 5.50 5.50 1/07/2008 5.50 5.50 1/07/2008 5.50 5.50 1/07/2008 5.50 5.50 1/07/2008 5.50			
7.50 7.5 1/07/2008 13.00 20 1/07/2008 13.00 20.01 1/07/2008 13.00 21.00 1/07/2008 13.00 21.00 1/07/2008 13.00 12.00 1/07/2008 11.00 12.00 1/07/2008 12.01 1/07/2008 Rev 13.00 0.00 8ev 13.00 0.01 1/07/2008 0.40 0.50 1/07/2008 0.60 0.70 1/07/2008 2.50 1/07/2008 Increase 2.50 1/07/2008 Increase 3.50 5.0 1/07/2008 13.00 1/07/2008 Increase 10.01 1/07/2008 </td <td>7.50 7.50 7.50 7.50 7.50 8.50 na 1/07/2008 13.00 20.00 1/07/2008 14.00 12.00 1/07/2008 15.00 1/07/2008 0.00 5.30 5.00 1/07/2008 5.40 0.50 1/07/2008 5.40 0.50 1/07/2008 5.40 0.50 1/07/2008 5.40 0.70 1/07/2008 5.40 0.70 1/07/2008 5.40 0.70 1/07/2008 5.40 0.70 1/07/2008 5.40 1.00 1/07/2008 5.40 1.00 1/07/2008 5.40 1.00 1/07/2008 5.40 1.00 1/07/2008 5.40 1.00 1/07/2008 5.40 1.00 1/07/2008 5.40 1.00 1/07/2008 5.40 1.00 1/07/2008 5.40 5.40 1/07/2008 5.40 5.40 1/07/2008 5.40 1.00 1/07/2008 5.40 1.00 1/07/2008 5.40 1.00 1/07/2008 5.40 1.00 1/07/2008 <</td> <td></td> <td></td> <td></td>	7.50 7.50 7.50 7.50 7.50 8.50 na 1/07/2008 13.00 20.00 1/07/2008 14.00 12.00 1/07/2008 15.00 1/07/2008 0.00 5.30 5.00 1/07/2008 5.40 0.50 1/07/2008 5.40 0.50 1/07/2008 5.40 0.50 1/07/2008 5.40 0.70 1/07/2008 5.40 0.70 1/07/2008 5.40 0.70 1/07/2008 5.40 0.70 1/07/2008 5.40 1.00 1/07/2008 5.40 1.00 1/07/2008 5.40 1.00 1/07/2008 5.40 1.00 1/07/2008 5.40 1.00 1/07/2008 5.40 1.00 1/07/2008 5.40 1.00 1/07/2008 5.40 1.00 1/07/2008 5.40 5.40 1/07/2008 5.40 5.40 1/07/2008 5.40 1.00 1/07/2008 5.40 1.00 1/07/2008 5.40 1.00 1/07/2008 5.40 1.00 1/07/2008 <			
8.50 na 1/07/2008 13.00 na 1/07/2008 13.00 20.00 1/07/2008 11.00 20.00 1/07/2008 11.00 12.00 1/07/2008 na 10.00 kev na 10.00 1/07/209 11.00 2.50 1/07/209 12.00 1/07/2008 Increase 2.50 2.50 1/07/2008 13.00 10.00 1/07/2008 13.00 10.00 1/07/2008 11.00 11.00 1/07/2008 11.00 11.00 1/07/2008 11.00 11.00 1/07/2008 11.00 11.00 1/07/2008 11.00 10.01/2008 Increase 5.50 5.50 1/07/2008 11.00 10.01/2008 Increase 5.50 5.50 1/07/2008 11.00 10.07/2008 Increase 5.50 5.50 1/07/2008 11.00 10.07/2008	8.50 na 1/07/2008 13.00 na 1/07/2008 14.00 20.00 1/07/2008 na 1.0 1/07/2008 na 1.0 1/07/2008 5.50 2.0 1/07/2008 5.50 1/07/2008 5.00 5.40 0.40 0.70 5.50 1/07/2008 5.50 2.50 1/07/2008 3.80 2.50 1/07/2008 5.50 1/07/2008 5.50 1/07/2008 5.50 10.0 1/07/2008 1.00 5.50 10.0 1/07/2008 1.00 5.50 1/07/2008 1.00 1/07/2008 10.00 11.00 1.00 1/07/2008 11.00 12.00 1/07/2008 1.01/2008 5.50 5.00 1/07/2008 1/07/2008 11.00 12.00 1/07/2008 1/07/2008 5.50 5.50 1/07/2008 1/07/2008 5.50 1/			
13.00 ma 1/07/2008 Encrease 13.00 20.00 1/07/2008 Encrease na 10.00 1/07/2008 Encrease na 5.00 1/07/2008 Encrease 5.50 6.00 1/07/2008 Encrease 0.40 0.50 1/07/2008 Encrease 2.50 5.00 1/07/2008 Encrease 2.50 2.50 1/07/2008 Encrease 2.50 2.50 1/07/2008 Encrease 3.80 1/07/2008 Encrease 3.90 1/07/2008 Encrease 3.55 5.51 1/07/2008 10.00 1/07/2008 Encrease 3.90 10.00 1/07/2008 11.00 11.00 1/07/2008 11.00 11.00 1/07/2008 11.00 11.00 1/07/2008 11.00 11.00 1/07/2008 11.00 11.00 1/07/2008 11.00 11.00 1/07/2008 11.00 11.00 1/07/2008 11.00 11.00 1/07/2008 11.00 10.07/2008 10.07/2008 11.00 10.01/2008 11.00 10.07/2008	13.00 na 1/07/2008 13.00 1/07/2008 14.00 1/07/2008 13.00 1/07/2008 5.50 5.00 1/07/2008 5.50 5.00 1/07/2008 5.50 5.00 1/07/2008 5.50 0.70 1/07/2008 5.50 0.70 1/07/2008 5.50 0.70 1/07/2008 5.50 1/07/2008 5.50 1/07/2008 5.50 1/07/2008 5.50 1/07/2008 5.50 1/07/2008 5.50 1/07/2008 5.50 1/07/2008 1.00 1/07/2008 5.50 1/00 1/07/2008 1/07/2008 13.00 11.00 1/07/2008 1/07/2008 5.50 1/07/2008 1.00 1/07/2008 11.00 11.00 1/07/2008 5.50 1/07/2008 5.50 5.50 1/07/2008 5.50 1/07/2008 5.50 1/00 1/07/2008 5.50 1/07/2008 5.50 1/00 1/07/2008 5.50 1/07/2008 5.50 1/07/2008 5.50 1/07/2008 5.50 1/07/2008 5.50 1/07/2008 5.50			
19.00 20.00 1/07/2008 Increase 11.00 12.00 1/07/2008 Increase 10.00 5.00 1/07/2008 Increase 10.00 5.00 1/07/2008 Increase 5.10 0.01 1/07/2008 Increase 5.20 5.01 1/07/2008 Increase 0.40 0.50 1/07/2008 Increase 2.50 2.50 1/07/2008 Increase 3.80 3.80 1/07/2008 Increase 5.50 5.50 1/07/2008 Increase 5.50 5.50 1/07/2008 Increase 10.00 10.00 1/07/2008 Increase 10.00 10.00 1/07/2008 Increase 10.00 10.01 1/07/2008 Increase 11.00 11.00 1/07/2008 Increase 5.50 6.00 1/07/2008 Increase 5.10 2.00 1/07/2008 Increase 11.00 11.00 1/07/2008 Increase 5.50 6.00 1/07/2008 Increase 5.51 6.00 1/07/2008 Increase 12.00 1/07/2008 Increase 13.00	15.00 20.00 1/07/2008 11.00 12.00 1/07/2008 5.50 6.00 1/07/2008 0.40 0.50 1/07/2008 2.50 5.00 1/07/2008 2.50 2.50 1/07/2008 3.80 3.80 3.80 1/07/2008 5.50 6.00 1/07/2008 5.50 6.00 1/07/2008 5.50 1/07/2008 1/07/2008 10.00 11.00 1/07/2008 11.00 11.00 1/07/2008 11.00 11.00 1/07/2008 11.00 11.00 1/07/2008 11.00 11.00 1/07/2008 11.00 11.00 1/07/2008 11.00 11.00 1/07/2008 11.00 11.00 1/07/2008 11.00 11.00 1/07/2008 11.00 11.00 1/07/2008 11.00 11.00 1/07/2008 11.00 11.00 1/07/2008 11.00 11.00 1/07/2008 11.00 11.00 1/07/2008 11.00 11.00 1/07/2008 11.00 11.00 1/07/2008 11.00 1.00 1/07/2008	1/07/2008		
11.00 12.00 1/07/2008 Increase na 5.00 1/07/2008 Increase na 5.00 1/07/2008 Increase 0.40 0.50 1/07/2008 Increase 0.40 0.50 1/07/2008 Increase 0.40 0.50 1/07/2008 Increase 0.50 2.50 1/07/2008 Increase 5.50 5.50 1/07/2008 Increase 5.50 5.50 1/07/2008 Increase 10.00 10.01 1/07/2008 Increase 11.00 12.00 1/07/2008 Increase 12.00 1/07/2008 Increase 5.50 11.00 12.00 1/07/2008 Increase 5.50 5.50 1/07/2008 Increase 5.50 5.50 1/07/2008 Increase 11.00 12.00 1/07/2008 Increase 5.50 5.50 1/07/2008 Increase 5.50 1/07/2008	1.00 1.00 1.07/2008 na 5.00 1/07/2008 5.50 6.00 1/07/2008 0.60 0.50 1/07/2008 2.50 0.70 1/07/2008 3.60 0.70 1/07/2008 5.60 0.70 1/07/2008 5.60 0.70 1/07/2008 5.60 0.70 1/07/2008 5.60 1.00 1/07/2008 5.60 1.00 1/07/2008 19.00 11.00 1.07/2008 11.00 11.00 1.07/2008 11.00 12.00 1/07/2008 5.50 5.50 1/07/2008 11.00 12.00 1/07/2008 5.50 5.50 1/07/2008 5.50 5.50 1/07/2008 5.50 5.50 1/07/2008 5.50 5.50 1/07/2008 5.50 5.50 1/07/2008 5.50 5.50 1/07/2008 5.50 5.50 1/07/2008 5.50 5.50 1/07/2008 5.50 5.50 1/07/2008 5.50 5.50 1/07/2008 5.50 5.50 1/07/2008 5.50 1/07/20	1/07/2008	Increase	Rise in labour and consumables
na 10.0 Rev 5.50 5.00 1/07/2008 Increase 6.00 1/07/2008 Increase 0.60 0.10 1/07/2093 Increase 2.50 2.50 1/07/2008 5.50 2.50 1/07/2008 5.50 3.40 1/07/2008 10.00 10.00 1/07/2008 10.00 10.00 1/07/2008 11.00 11.00 1/07/2008 11.00 12.00 1/07/2008 11.00 11.07/2008 13.00 10.07/2008 13.00 1/07/2008 13.00 1/07/200	na 100 5.50 6.00 1/07/2008 5.00 1/07/2008 0.60 1/07/2008 0.00 2.50 1/07/2008 3.00 2.50 1/07/2008 5.50 5.50 1/07/2008 10.00 1/07/2008 19.00 1/07/2008 19.00 1/07/2008 11.00 1/07/2008 11.00 1/07/2008 5.50 5.50 1/07/2008 11.00 1/07/2008 5.50 1/07/2008 11.00 10.01 1/07/2008 11.00 10.01 1/07/2008 11.00 10.01 1/07/2008 11.00 10.01 1/07/2008 11.00 10.01 1/07/2008 11.00 10.01 1/07/2008	1/07/2008	Increase	Rise in labour and consumples
nm 5.00 107/2008 Increase 6.00 1/07/1999 Increase 0.40 0.5 1/07/2008 Increase 2.50 2.50 1/07/2008 Increase 3.50 3.80 1/07/2008 Increase 3.50 3.50 1/07/2008 Increase 3.50 3.50 1/07/2008 Increase 3.50 10.00 1/07/2008 Increase 3.50 10.00 1/07/2008 Increase 3.00 10.00 1/07/2008 Increase 3.00 10.00 1/07/2008 Increase 3.50 0.00 1/07/2008 Increase 3.100 11.00 11/07/2008 Increase 3.50 6.00 1/07/2008 Increase 3.50 5.50 1/07/2008 Increase 3.100 1/07/2008 Increase 1/07/2008 11.00 11.00 1/07/2008 Increase 3.50 5.50 1/07/2008 Increase 3.51 0.01 1/07/2008 Increase 3.50 5.50 1/07/2008 Increase 3.50 5.50 1/07/2008 Increase 3.50 5.	n 5.50 6.00 1/07/2006 0.40 0.50 1/07/2091 0.40 0.70 1/07/2091 2.50 2.50 1/07/2008 3.80 3.80 1/07/2008 5.50 5.50 1/07/2008 5.50 1/07/2008 5.50 1/07/2008 5.50 10.00 1/07/2008 1/07/2008 13.00 14.00 1/07/2008 1/07/2008 13.00 14.00 1/07/2008 1/07/2008 13.00 14.00 1/07/2008 1/07/2008 11.00 11.00 1/07/2008 5.50 1/07/2008 5.50 10.01 1/07/2008 5.50 1/07/2008 5.50 10.01 1/07/2008 5.50 1/07/2008 5.50 10.01 1/07/2008 5.50 1/07/2008 5.50 10.01 1/07/2008 5.50 1/07/2008 5.50 1/07/2008 1/07/2008 5.50 1/07/2008 5.50 1/07/		Nev	New service
5.50 6.00 1/07/2008 Increase 0.60 0.70 1/07/2008 Increase 2.50 2.50 1/07/2008 Increase 3.80 3.80 1/07/2008 Increase 5.50 5.50 1/07/2008 Increase 10.00 10.07/2008 Increase Increase 10.00 10.01/2008 Increase Increase 10.00 10.01/2008 Increase Increase 11.00 12.00 1/07/2008 Increase 11.00 12.00 1/07/2008 Increase 5.50 5.0 1/07/2008 Increase 5.50 5.0 1/07/2008 Increase 11.00 11.00 1/07/2008 Increase 5.50 5.0 1/07/2008 Increase 5.10 5.0 1/07/2008 Increase 5.50 5.0 1/07/2008 Increase 5.10 1/07/2008 Increase 5.0 5.0 1/07/2008 Increase 5.0 5.0 1/07/2008 Increase <td>5.50 6.40 0.50 1/07/2005 0.60 0.50 1/07/2005 2.50 2.50 1/07/2005 3.60 3.50 1/07/2005 5.50 1/07/2005 5.50 1/07/2005 5.50 1/07/2005 5.50 1/07/2005 5.50 1/07/2005 1/07/2005 1/07/2005 18.00 1/07/2005 1/07/2005 1/07/2005 19.00 12.00 1/07/2005 1/07/2005 5.50 5.50 1/07/2005 1/07/2005 11.00 12.00 1/07/2005 1/07/2005 5.50 1/07/2005 5.50 1/07/2005 5.50 1/07/2005 5.50 1/07/2005 10.00 10.01 10.00 1/07/2005 5.50 1/07/2005 5.50 1/07/2005 10.01 10.00 10.00 1/07/2005 10.01 11.00 11.00 1/07/2005 11.00 11.00 1/07/2005 1/07/2005 11.00 11.00 1/07/2005 1/07/2005 11.00 11.00 1/07/2005 1/07/2005 11.00 11.00 1/07/2005 1/07/2005 11.01 1/07/2005 1/07/20</td> <td>. 100 1000</td> <td>New</td> <td>New Service</td>	5.50 6.40 0.50 1/07/2005 0.60 0.50 1/07/2005 2.50 2.50 1/07/2005 3.60 3.50 1/07/2005 5.50 1/07/2005 5.50 1/07/2005 5.50 1/07/2005 5.50 1/07/2005 5.50 1/07/2005 1/07/2005 1/07/2005 18.00 1/07/2005 1/07/2005 1/07/2005 19.00 12.00 1/07/2005 1/07/2005 5.50 5.50 1/07/2005 1/07/2005 11.00 12.00 1/07/2005 1/07/2005 5.50 1/07/2005 5.50 1/07/2005 5.50 1/07/2005 5.50 1/07/2005 10.00 10.01 10.00 1/07/2005 5.50 1/07/2005 5.50 1/07/2005 10.01 10.00 10.00 1/07/2005 10.01 11.00 11.00 1/07/2005 11.00 11.00 1/07/2005 1/07/2005 11.00 11.00 1/07/2005 1/07/2005 11.00 11.00 1/07/2005 1/07/2005 11.00 11.00 1/07/2005 1/07/2005 11.01 1/07/2005 1/07/20	. 100 1000	New	New Service
0.40 0.50 1/07/1991 Increase 0.50 0.70 1/07/2091 Increase 3.50 2.50 1/07/2091 Increase 5.50 5.50 1/07/2008 Increase 5.50 5.50 1/07/2008 Increase 5.50 5.50 1/07/2008 Increase 5.50 5.50 1/07/2008 Increase 18.00 10.00 1/07/2008 Increase 19.00 11.00 1/07/2008 Increase 5.50 5.50 1/07/2008 Increase 5.50 5.50 1/07/2008 Increase 5.50 5.50 1/07/2008 Increase 5.00 1/07/2008 Increase 5.00 1/07/2008 Increase 13.00 10.01/2008 Increase 5.50 1/07/2008 Increase 5.00 1/07/2008 Increase 5.00 1/07/2008 Increase 5.00 1/07/2008 Increase 5.00	0.40 0.10 1/07/1991 0.60 0.70 1/07/2008 2.90 2.50 1/07/2008 5.50 1/07/2008 5.50 1/07/2008 6.50 1/07/2008 10.00 1/07/2008 10.00 1/07/2008 11.00 1/07/2008 11.00 1/07/2008 11.00 1/07/2008 5.50 5.50 1/07/2008 11.00 1/07/2008 5.50 1/07/2008 10.00 1/07/2008 10.00 1/07/2008 10.00 1/07/2008	1/07/2008	Increase	Rise in labour and consumables
0.40 0.50 0.70 1/07/1991 Increase 0.50 0.70 1/07/1999 Increase 3.90 3.40 1/07/2008 Increase 5.50 5.50 1/07/2008 Increase 10.00 1/07/2008 1/07/2008 Increase 10.00 1/07/2008 1/07/2008 Increase 10.00 1/07/2008 1/07/2008 Increase 11.00 12.00 1/07/2008 Increase 2.50 5.50 1/07/2008 Increase 11.00 12.00 1/07/2008 Increase 5.50 5.50 1/07/2008 Increase 5.50 5.50 1/07/2008 Increase 11.00 12.00 1/07/2008 Increase 5.50 5.50 1/07/2008 Increase 5.50 5.50 1/07/2008 Increase 5.100 10.07/2008 Increase Increase 5.50 5.50 1/07/2008 Increase 5.50 5.50 1/07/2008 Increase 5.50 5.00 1/07/2008 Increase 5.50 5.50 1/07/2008 Increase 5.50 5.00 1/07/2008 In	0.40 0.50 1/07/1981 0.60 0.70 1/07/2082 2.50 2.50 1/07/2008 5.50 5.50 1/07/2008 6.50 5.50 1/07/2008 10.00 1/07/2008 19.00 1/07/2008 19.00 1/07/2008 11.00 1/07/2008 11.00 1/07/2008 11.00 1/07/2008 5.50 1/07/2008 5.50 1/07/2008 11.00 1/07/2008 11.00 1/07/2008 11.00 1/07/2008 11.00 1/07/2008 11.00 1/07/2008 11.00 1/07/2008 11.00 1/07/2008 11.00 1/07/2008 12.00 1/07/2008 10.00			
0.60 0.70 1/07/208 2.50 2.50 1/07/208 5.50 3.60 1/07/2008 5.50 5.50 1/07/2008 6.50 5.50 1/07/2008 16.00 10.00 1/07/2008 16.00 10.00 1/07/2008 18.00 18.00 1/07/2008 13.00 13.00 1/07/2008 11.00 13.00 1/07/2008 11.00 13.00 1/07/2008 11.00 11.00 1/07/2008 11.00 10.07/2008 Increase 5.50 6.00 1/07/2008 11.00 10.07/2008 Increase 5.51 6.00 1/07/2008 11.00 10.07/2008 Increase 5.51 5.51 1/07/2008 13.00 10.07/2008 Increase 13.00 10.07/2008 Increase 13.00 10.01/2008 10.07/2008 13.00 10.01/2008 1.001/2008 13.00 10.01/2008 1.001/2008 13.00 10.01/2008 1.001/2008 13.00 10.01/2008 1.001/2008 13.00 10.01/2008 1.001/2008 13.00	0.00 0.70 1/07/1202 2.50 2.50 1/07/1202 5.80 1.80 1/07/2008 5.80 5.50 1/07/2008 5.90 1.00 1/07/2008 5.90 1.00 1/07/2008 10.00 1.00 1/07/2008 19.00 1.00 1/07/2008 19.00 1.00 1/07/2008 11.00 1.00 1/07/2008 11.00 1.00 1/07/2008 11.00 1.00 1/07/2008 11.00 1.00 1/07/2008 11.00 1.00 1/07/2008 5.50 1/07/2008 5.00 5.50 1/07/2008 5.50 1/07/2008 10.00 1/07/2008 10.01 1/07/2008 10.01 1/07/2008 10.01 1/07/2008 10.01 1/07/2008 10.01 1/07/2008 10.01 1/07/2008 10.01 1/07/2008 <td>1001/1001</td> <td>Torroage</td> <td>Thereases in maintenance rests</td>	1001/1001	Torroage	Thereases in maintenance rests
5.0 0.10 1/07/2008 3.80 3.80 1/07/2008 5.50 5.50 1/07/2008 6.50 1/07/2008 1/07/2008 10.00 10.00 1/07/2008 13.00 12.00 1/07/2008 13.00 12.00 1/07/2008 13.00 12.00 1/07/2008 11.00 13.00 1/07/2008 11.00 12.00 1/07/2008 11.00 12.00 1/07/2008 11.00 12.00 1/07/2008 11.00 12.00 1/07/2008 11.00 11.01 1/07/2008 11.00 10.01 1/07/2008 11.00 10.01 1/07/2008 11.00 10.01 1/07/2008 11.00 10.01 1/07/2008 12.00 1/07/2008 1/07/2008 13.00 1/07/2008 1/07/2008 13.00 1/07/2008 1/07/2008 13.00 1/07/2008 1/07/2008 13.00 1/07/2008 1/07/2008 13.00 1/07/2008 1/07/2008 13.00 1/07/2008 1/07/2008 13.00 1/07/2008 1/07/2008 10.01 1/07/2	2.50 2.50 1/07/2008 3.60 3.51 1/07/2008 5.50 1/07/2008 5.50 1/07/2008 6.50 1/07/2008 1.00 1/07/2008 10.00 10.00 1/07/2008 1/07/2008 10.00 10.00 1/07/2008 11.00 11.00 1/07/2008 11.00 11.00 1/07/2008 11.00 12.00 1/07/2008 5.50 5.00 1/07/2008 6.00 1/07/2008 6.50 1/07/2008 11.00 12.00 1/07/2008 5.50 5.50 1/07/2008 6.50 1/07/2008 1/07/2008 10.00 10.00 1/07/2008 10.00 10.00 1/07/2008 10.00 10.00 1/07/2008 10.00 10.00 1/07/2008 10.00 10.00 1/07/2008 10.00 1/07/2008 1/07/2008 10.00 10.00 1/07/2008 10.00 1/07/2008 1/07/2008 10.00 10.00 1/07/2008 10.00 10.00 1/07/2008 10.00 1/07/2008 1/07/2008 10.00 1/07/2008	1000111011		Trease in minimum rate
3.90 3.40 1/07/2008 5.50 5.50 1/07/2008 10.00 1/07/2008 1/07/2008 11.00 11.00 1/07/2008 12.00 10.00 1/07/2008 13.00 1/07/2008 1/07/2008 14.00 11.00 1/07/2008 11.00 12.00 1/07/2008 11.00 12.00 1/07/2008 11.00 12.00 1/07/2008 11.00 12.00 1/07/2008 11.00 12.00 1/07/2008 11.00 10.07/2008 1/07/2008 11.00 10.07/2008 1/07/2008 11.00 10.07/2008 1/07/2008 11.00 10.07/2008 1/07/2008 11.00 10.07/2008 1/07/2008 11.00 10.07/2008 1/07/2008 12.00 1/07/2008 1/07/2008 13.00 10.07/2008 1/07/2008 13.00 10.07/2008 1/07/2008 13.00 10.01/07/2008 1/07/2008 13.00 10.01/07/2008 1/07/2008	3.00 3.00 1.00 1/07/2000 5.50 5.50 1/07/2000 10.00 1/07/2000 1/07/2000 12.00 1/07/2000 1/07/2000 13.00 1/07/2000 1/07/2000 14.00 12.00 1/07/2000 13.00 1/07/2000 1/07/2000 11.00 11.00 1/07/2000 11.00 11.00 1/07/2000 11.00 11.00 1/07/2000 5.50 5.50 1/07/2000 5.50 1/07/2000 1/07/2000 5.50 1/07/2000 1/07/2000 5.50 1/07/2000 1/07/2000 5.50 5.50 1/07/2000 10.00 1/07/2000 1/07/2000 19.00 1/07/2000 1/07/2000 19.00 22.00 1/07/2000 19.00 22.00 1/07/2000	SDST//D/T	TICLEGE	Therease in maintenance costs
5.50 5.50 1/07/2008 6.50 6.50 1/07/2008 18.00 18.00 1/07/2008 18.00 18.00 1/07/2008 19.00 19.00 1/07/2008 11.00 11.00 1/07/2008 11.00 11.00 1/07/2008 11.00 11.00 1/07/2008 11.00 12.00 1/07/2008 11.00 12.00 1/07/2008 11.00 10.07/2008 Increase 5.50 6.00 1/07/2008 19.00 19.00 1/07/2008 19.00 19.00 1/07/2008 19.00 11.00 1/07/2008 19.00 19.00 1/07/2008 19.00 11.00 1/07/2008 19.00 19.00 1/07/2008 19.00 19.00 1/07/2008 19.00 19.00 1/07/2008 11.00 10.07/2008 11.00 10.07/2008 11.00 10.07/2008 11.00 10.07/2008 11.00 10.07/2008 11.00 10.07/2008 12.00 10.07/2008 13.00 10.07/2008 14.00 10.07/2008 <t< td=""><td>5.50 5.50 1/07/2008 6.50 6.50 1/07/2008 18.00 1/07/2008 1/07/2008 18.00 1/07/2008 1/07/2008 19.00 1/00 1/07/2008 11.00 11.00 1/07/2008 11.00 11.00 1/07/2008 5.50 1/07/2008 5.00 1/07/2008 6.01 1/07/2008 5.50 1/07/2008 11.00 11.00 1/07/2008 5.50 1/07/2008 5.50 5.50 1/07/2008 5.50 1/07/2008 11.00 18.00 1/07/2008 1/07/2008 12.00 1/07/2008 5.50 1/07/2008 5.50 22.00 1/07/2008 1/07/2008 19.00 18.00 1/07/2008 1/07/2008 19.00 22.00 22.00 1/07/2008</td><td></td><td></td><td></td></t<>	5.50 5.50 1/07/2008 6.50 6.50 1/07/2008 18.00 1/07/2008 1/07/2008 18.00 1/07/2008 1/07/2008 19.00 1/00 1/07/2008 11.00 11.00 1/07/2008 11.00 11.00 1/07/2008 5.50 1/07/2008 5.00 1/07/2008 6.01 1/07/2008 5.50 1/07/2008 11.00 11.00 1/07/2008 5.50 1/07/2008 5.50 5.50 1/07/2008 5.50 1/07/2008 11.00 18.00 1/07/2008 1/07/2008 12.00 1/07/2008 5.50 1/07/2008 5.50 22.00 1/07/2008 1/07/2008 19.00 18.00 1/07/2008 1/07/2008 19.00 22.00 22.00 1/07/2008			
6.50 6.50 1/07/2008 10.00 10.00 1/07/2008 19.00 18.00 1/07/2008 19.00 22.00 1/07/2008 11.00 11.00 1/07/2008 11.00 11.00 1/07/2008 11.00 1/07/2008 15.50 6.00 1/07/2008 10.00 10.00 1/07/2008 19.00 18.00 1/07/2008 19.00 18.00 1/07/2008 19.00 19.00 1/07/2008 19.00 10.00 1/07/2008 19.00 11.00 1/07/2008 19.00 12.00 1/07/2008 19.00 12.00 1/07/2008 19.00 12.00 1/07/2008 19.00 12.00 1/07/2008 10.01 10.01 1/07/2008 10.01 1/0	6.50 1/07/2008 10.00 1/07/2008 10.00 1/07/2008 10.00 1/07/2008 10.00 1/07/2008 11.00 1/07/2008 11.00 1/07/2008 5.50 5.00 1/07/2008 5.50 5.50 1/07/2008 6.50 1/07/2008 10.00 100/2008 10.00 100/2008 10.00 100/2008 10.00 22.00 1/07/2008 10.00 100/2008 10.00 1/07/2008 10.00 1/07/2008			
10.00 10.00 10.00 1/07/2008 13.00 14.00 1/07/2008 13.00 12.00 1/07/2008 11.00 11.00 1/07/2008 11.00 12.00 1/07/2008 5.50 5.0 1/07/2008 6.0 1/07/2008 10.00 10.00 1/07/2008 13.00 10.07/2008 13.00 10.00 1/07/2008 13.00 10.07/2008 13.00 10.00 10.07/2008 13	10.00 10.00 10.01 10.107/2008 13.00 13.00 10.01 107/2008 13.00 13.00 1007/2008 1007/2008 11.00 11.00 11.07/2008 1007/2008 11.00 11.00 12.00 107/2008 5.50 6.00 107/2008 6.00 107/2008 5.50 6.00 107/2008 6.55 107/2008 5.50 6.00 107/2008 1007/2008 1007/2008 5.50 5.50 1007/2008 1007/2008 1007/2008 5.50 10.00 1007/2008 1007/2008 1007/2008 13.00 13.00 1007/2008 19.00 1007/2008 13.00 22.00 1007/2008 22.00 107/2008			
3.00 10.00 10.00 10.00 10.00 13.00 13.00 10.01/2008 13.00 13.00 10.01/2008 13.00 13.00 10.01/2008 13.00 10.01/2008 Increase 5.50 6.00 107/2008 10.00 10.07/2008 Increase 5.50 6.00 107/2008 10.00 10.07/2008 Increase 5.50 6.00 107/2008 13.00 10.07/2008 Increase 13.00 11.01/2008 Increase 5.50 5.50 10.07/2008 13.00 11.01/2008 Increase 13.00 13.00 10.07/2008 13.00 13.00 10.07/2008 13.00 13.00 10.07/2008 13.00 13.00 10.07/2008 13.00 13.00 10.07/2008 13.00 13.00 10.07/2008 13.00 13.00 10.07/2008 13.00 10.07/2008 10.07/2008 13.00 10.07/2008 10.07/2008 13.00 10.07/2008 10.07/2008	13.00 13.00 14.00 1/07/2008 19.00 13.00 1/07/2008 11.00 12.00 1/07/2008 11.00 12.00 1/07/2008 5.50 6.00 1/07/2008 5.50 6.00 1/07/2008 5.50 1/07/2008 5.50 1/07/2008 5.50 1/07/2008 5.50 1/07/2008 10.00 10.00 1/07/2008 1/07/2008 19.00 10.00 1/07/2008 1/07/2008 19.00 1/07/2008 1/07/2008 1/07/2008 19.00 1/07/2008 1/07/2008 1/07/2008 19.00 12.00 1/07/2008 1/07/2008 19.00 1/07/2008 1/07/2008 1/07/2008 19.00 12.00 1/07/2008 1/07/2008			
19.00 xx.00 xy.072008 11.00 13.00 1/07/2008 11.00 12.00 1/07/2008 11.00 12.00 1/07/2008 11.00 10.07/2008 Increase 5.50 5.50 1/07/2008 10.00 10.07/2008 Increase 5.50 5.50 1/07/2008 Increase 5.50 5.50 1/07/2008 Increase 10.00 18.00 1/07/2008 1007/2008 19.00 18.00 1/07/2008 1/07/2008 13.00 12.00 1/07/2008 1/07/2008 13.00 12.00 1/07/2008 1/07/2008 13.00 12.00 1/07/2008 1/07/2008 13.00 12.00 1/07/2008 1/07/2008 13.00 12.00 1/07/2008 1/07/2008 13.00 10.01 1/07/2008 1/07/2008 13.00 10.01 1/07/2008 1/07/2008	19.00 19.00 19.00 19.00 19.72008 11.00 11.00 11.00 17.7203 11.00 11.00 17.00 17.7203 5.50 5.00 17.7203 6.00 17.7203 5.50 5.00 17.7203 6.51 5.00 17.7203 6.52 10.77203 5.50 11.00 11.00 17.7203 5.50 10.00 17.7203 11.00 10.00 17.7203 12.00 10.00 17.7203 13.00 10.00 17.7203 13.00 10.00 17.7203 13.00 22.00 17.7203			
22.00 22.00 1/07/2008 11.00 11.00 1/07/2008 11.00 12.00 1/07/2008 5.50 6.00 1/07/2008 5.50 5.50 1/07/2008 6.50 1/07/2008 Increase 5.50 5.50 1/07/2008 10.00 110.01 1/07/2008 11.00 11.00 1/07/2008 11.00 11.00 1/07/2008 11.00 11.00 1/07/2008 11.00 11.00 1/07/2008 12.00 11.00 1/07/2008 13.00 11.00 1/07/2008 14.00 12.00 1/07/2008 15.00 11.00 1/07/2008 16.00 10.07/2008 11.00 17.00 10.07/2008 5.50	22.00 22.00 1/07/2008 11.00 11.00 1/07/2008 11.00 1/07/2008 5.50 5.00 1/07/2008 5.50 5.50 1/07/2008 6.50 1/07/2008 19.00 1/07/2008 19.00 1/07/2008 19.00 22.00 1/07/2008 22.00 22.00 1/07/2008			
1.00 1.00 1.00 1.00 11.00 11.00 11.00 1.07/2008 11.00 12.00 1/07/2008 Increase 5.50 5.50 1/07/2008 Increase 6.00 1/07/2008 10.00 1/07/2008 10.00 10.00 1/07/2008 10.00 19.00 18.00 1/07/2008 11.00 11.00 11.00 11.07/2008 10.07/2008 19.00 10.00 1/07/2008 11.00 22.00 22.00 1/07/2008 10.07/2008 11.00 11.00 1/07/2008 10.07/2008 25.00 5.00 1/07/2008 10.07/2008	42.00 42.00 47.00 47.00 11.00 11.00 12.00 1/07/2008 5.50 6.00 1/07/2008 6.51 6.51 1/07/2008 6.52 1/07/2008 1/07/2008 13.00 1/07/2008 1/07/2008 14.00 10.00 1/07/2008 19.00 12.00 1/07/2008 19.00 22.00 1/07/2008 22.00 22.00 1/07/2008			
1.1.00 1.1.00 1.7.000 Increase 5.50 6.00 1/07/2008 Increase 5.50 5.30 1/07/2008 Increase 5.50 5.40 1/07/2008 Increase 10.00 18.00 1/07/2008 19.00 19.00 1/07/2008 11.00 11.00 1/07/2008 11.00 11.00 1/07/2008 11.00 11.00 1/07/2008 11.00 11.00 1/07/2008 11.00 11.00 1/07/2008 11.00 11.00 1/07/2008	1.100 1.001 1001/2008 1.00 1.001 1001/2008 5.50 5.00 1/07/2008 5.50 5.01 1/07/2008 10.00 10.00 1/07/2008 10.00 10.00 1/07/2008 10.00 10.00 1/07/2008 10.00 122.00 1/07/2008 22.00 1/07/2008			
1.100 1.001 1.017/2008 Increase 5.50 6.00 1/07/2008 Increase 6.52 1/07/2008 6.52 1/07/2008 10.00 11.00 11.00 1/07/2008 19.00 12.00 1/07/2008 19.00 12.00 1/07/2008 19.00 12.00 1/07/2008 19.00 12.00 1/07/2008 19.00 12.00 1/07/2008 19.00 12.00 1/07/2008 19.00 12.00 1/07/2008 19.00 12.00 1/07/2008 19.00 12.00 1/07/2008 19.00 11.00 1/07/2008	11.00 1/07/2008 5.50 6.00 1/07/2008 5.50 5.50 1/07/2008 6.50 1/07/2008 10.00 1/07/2008 13.00 1/07/2008 13.00 1/07/2008 13.00 22.00 1/07/2008 22.00 1/07/2008	B002/10/T		
5.50 5.50 1/07/2008 107/2008 6.50 1/07/2008 6.50 1/07/2008 10.00 1/07/2008 10.00 1/07/2008 19.00 1/07/2008 19.00 1/07/2008 19.00 1/07/2008 11.00 1/07/2008 11.00 1/07/2008 5.50 5.00 1/07/2008 10.00 1/07/2008 5.50 5.00 1/07/2008 5.50 5.00 1/07/2008 5.50 5.50 5.50 5.50 5.50 5.50 5.50 5	5.50 5.00 1007/2008 5.50 5.50 1/07/2008 5.50 1/07/2008 10.00 1/07/2008 10.00 1/07/2008 10.00 1/07/2008 12.00 1/07/2008 22.00 1/07/2008	1/07/2008	Increase	Increase in maintenance costs Transmos de mulatoreses acorts
5.50 5.50 1/07/2008 6.50 1/07/2008 10.00 10.00 1/07/2008 19.00 1/07/2008 19.00 1/07/2008 22.00 22.00 1/07/2008 11.00 1/07/2008 5.50 6.00 1/07/2008 Increase	5.50 5.50 6.50 6.50 10.00 10.00 13.00 19.00 13.00 22.00 22.00	0007 // 0/T		CIED DAIDUDAITON NY DECETAIT
5.50 5.50 1/07/2008 6.50 1/07/2008 10.00 10.00 1/07/2008 19.00 1/07/2008 19.00 1/07/2008 22.00 2/07/2008 11.00 1/07/2008 5.50 5.00 1/07/2008 Increase	5.50 5.50 5.50 5.50 5.50 10.00			
6.50 6.51 //7/2008 10.00 1/07/2008 19.00 19.00 1/07/2008 19.00 19.00 1/07/2008 22.00 22.00 21.00 1/07/2008 11.00 1/07/2008 5.50 6.00 1/07/2008 Increase	6.50 6.50 10.00 10.00 13.00 13.00 13.00 22.00			
10.00 10.00 17000 19.00 15.00 1/07/2008 19.00 19.00 1/07/2008 22.00 22.00 11.00 1/07/2008 11.00 11.00 1/07/2008 5.50 6.00 1/07/2008 Increase	10.00 10.00 10.00 18.00 18.00 19.00 19.00 22.00 20.00 22.00 20.00 22.00 20.00 22.00 20.00 20.00 20.00 20.00 20.00 22.00 20.00 20.00 20.00 22.00 20.00			
19.00 18.00 1/07/2008 19.00 1/07/2008 22.00 1/07/2008 11.00 11.00 1/07/2008 5.50 6.00 1/07/2008 Increase	13.00 19.00 19.00 19.00 22.00 22.00 22.00			
19.00 19.00 1/07/2008 22.00 22.00 1/07/2008 11.00 1/07/2008 1ACCease 5.50 5.00 1/07/2008 IACCease	19.00 19.00 22.00 22.00			
22.00 22.00 1/07/2008 11.00 11.00 1/07/2008 5.50 6.00 1/07/2008 Increase	22.00 22.00			
11.00 11.01 11.00 11.01 1.07/2008 5.00 1.07/2008 Increase				
5.50 5.00 1/07/2008 Increase	11.00 11.00			
	5.50 6.00 I/07/2008	1/07/2008	Increase	Rise in labour and consumables

0				
	Frevious	Naw	Last	Re
	Charge	Charge	changed	Change
	2008-09	2009-2010		
up to A4	5.50	5.50	1/07/2008	
up to A3	6.50	6.50	1/07/2008	
up to A2	10.00	10.00	1/07/2008	
A4	7.50	7.50	1/07/2008	

LIBRARIES BOARD OF SOUTH AUSTRALIA FEES AND CHARGES SCHEDULE 2009-2010

Description of Activity (* Denotes GST included where applicable)

Rise in labour and consumables Rise in labour and consumables within ACLIS guidelines within ACLIS guidelines within ACLIS guidelines Increase Increase 1/07/2008 1/07/2008 1/07/2008 1/07/2008 1/07/2008 1/07/2008 1/07/2008 101/10/1 1/07/2003 1/07/2004 1/07/2008 1661/10/1 1/07/2008 1/07/2008 8.50 12.00 17.00 20.00 24.00 16.00 16.00 12.00 Add 50% Add 100% 0.30 5.00 3.30 6.60 3.30 8.50 12.00 17.00 20.00 21.00 16.00 16.00 16.00 11.00 Add 50% 3.30 6.60 3.30 0.30 5.00 Digital Image printed on ordinary paper - Black & White - up to A Digital Image printed on ordinary paper - Black & White - up to A3 Digital Image printed on ordinary paper - Black & White - up to A3 Digital Image printed on ordinary paper - Black & White - up to A3 Digital Image printed on ordinary paper - colour - up to A3 Digital Image printed on ordinary paper - colour - up to A3 Digital Image printed on ordinary paper - colour - up to A3 Digital Image printed on ordinary paper - colour - up to A3 Digital Image printed to B4W photoquality paper archival paper - up to A3 size pr Digital Image printed to B4W photoquality paper archival paper - up to A3 size Digital Image printed to Colour photoquality paper archival paper - up to A3 size Digital Image printed to colour photoquality paper archival paper - up to A3 size Digital Image printed to colour photoquality paper archival paper - up to A3 size Digital Image printed to colour photoquality paper archival paper - up to A3 size Image downloaded and saved Access of Image Via web server * - All Photographic and Print from Computer items: labour charges apply to Copy Centre orders will only be held for a period of 3 months from the Document Delivery from State Library Collections (for Public) all customised work. Digital Images (previously Photographic Images): REPRODUCTION FROM HIGH RESOLUTION DIGITAL IMAGES Photocopying A4 (staff operated) Photocopying A3 (staff operated) Priority copying (staff operated) within 5 working hours blonday to Triday Faxing- Inter-Library Charges Interlibrary local page (or Fart) * Interlibrary STD up to 10 pages * Interlibrary STD per additional 10 pages * Priority Service- 3 working days maximum Express Service- 1 working day maximum 3.A. Public Libraries no charge for FAXES (subject to availability) DOCUMENT DELIVERY SERVICE date of completion. NOTES

1/07/1997

1/07/2001

10.00

10.00

within 2 working hours Monday to Friday aubject to staff availability

A4 Computer printout (staff operated) Special loans overdue fines PER DAY

Printing from Public Workstations

Express copying (staff operated)

1/07/2000 5861/L0/1

0.50

0.50 2.00

2.00

LIBRARIES BOARD OF SOUPSOLD STARTAN					
Description of Activity (* Denotes GST included where applicable)	Frevicus Charge 2008-09	New Charge 2009-2010	Last changed	Change	Reason
Charges to public for items from other libraries Interlibrary photocopying per article (up to 50 pages) Core - 4 working dag * Rush - 24 Wours Mon to Fri * Express = 2 working hours Mon to Fri *	13.20 26.40 39.60	13.20 26.40 39.60	1/07/2001 1/07/2001 1/07/2001		within ACLIS guidelines Within ACLIS guidelines - includes \$13.20 levy within ACLIS guidelines - includes \$25.40 levy
Interlibrary photocopying each additional 50 pages *	3.30	3.30	1/07/2001		
Interlibrary Loans to Australian Libraries Core - 4 working days * Rush - 24 Mours Mon to Eri * Express - 2 working hours Non to Eri *	13.20 26.40 39.60	13.20 26.40 39.60	1/07/2001 1/07/2001 1/07/2001		vithin ACLIS guidelines within ACLIS guidelines - includes \$13.20 levy within ACLIS guidelines - includes \$26.40 levy
Interlibrary Loans - from Overseas Libraries Interlibrary Copies - from Overseas Libraries	cost recovery cost recovery cost recovery cost recovery	ost recovery ost recovery	1/07/2005 1/07/2005		vithin ACLIS guidelines - 225.00 is minum fee within ACLIS guidelines - 225.00 is minum fee
Charges to libraries for items from state Library Collections Interlibrary photocopying par article (up to 50 pages) Core - 5 working days * Rush - AM/PW Mon to Fri * Express - 2 working hours Mon to Fri *	13.20 26.40 39.60	13.20 26.40 39.60	1/07/2001 1/07/2001 1/07/2001		within ACLIS guidelines within ACLIS guidelines - includes 513.20 levy within ACLIS guidelines - includes \$26.40 levy
Interlibrary photocopying each additional 50 pages *	3.30	3.30	566T/L0/T		within ACLIS guidelines
Photocopying A4 & A3 for Public Libraries - PLASA levy (staff operated) * Maximum of \$5.00 per request	0.30	0.30	1/07/1997		within FLASA guidelines
Interlibrary Loans to Australian Libraries Core - 4 working days * Rush - 24 Hours Mon to Fri * Express - 2 working Hours Won to Fri *	13.20 26.40 39,60	13.20 26.40 39.60	1/07/2001 1/07/2001 1/07/2001		vithin ACLIS guidelines within ACLIS guidelines - includes \$13.20 levy within ACLIS guidelines - includes \$26.40 levy
Interlibrary Loans to Overseas Libraries	cost recovery cost recovery	ost recovery			within ACLIS guidelines
Chiline Database Searches (by staff) including Newstext Basic Searches Full-text Records	free free cost recovery cost recovery	free ost recovery	free 1/07/2000 Wery 2/07/1986		
TOORS					
Bradman Exhibition - Tariff per person Adults Chiad Under 15 Cemiry (2 Adults 42 Children) Charge for additional Child School Tours	2760 2766 2766 2766	2 2 2 2 2 2 2 2 2 2 2 2 2 2 2 2 2 2 2	1/07/2007 1/07/2007 1/07/2007 1/07/2007 1/07/2007	Delete Delete Delete Delete Delete	Exhibition closed at State Library - relocated to Adelaide Oval Exhibition closed at State Library - relocated to Adelaide Oval Exhibition closed at State Library - relocated to Adelaide Oval Exhibition closed at State Library - relocated to Adelaide Oval Exhibition closed at State Library - relocated to Adelaide Oval
Behind The Saenes - Tariff per parson Adults Concession	15.00 12.50	15.00 12.50	1/07/2008 1/07/2008		
Hidden Treasures - Tariff per parson Adults Concession	15.00 12.50	15.00 12.50	15.00 1/07/2008 12.50 1/07/2008		

THE SOUTH AUSTRALIAN GOVERNMENT GAZETTE

uesorrprion or Activity (* Denotes GST included where applicable)	Previous Charge 2008-09	New Charge 2009-2010	Last changed	Reacon
SPECIAL SEMINARS (Family 4 Oral Mistory) 6 SHORT CONREES				
Tariff ber PERSON per session				
Hosted by State Library of South Australia	Nearth at ed	Wenntisted 1/07/1981	1001/10/1	
Concession Card Holder	Necotiated	Nenotiated	1/07/1944	
Hosted by Public Libraries	Negotiated	Negotiated		
Concession Card Holder	Negotiated	Negotiated		
Other Seminars, short courses and training sessions	Negotiated	Negotiated		
EXTERNAL EXHIBITION LOANS				
Administration fee	cost recovery cost recovery 1/07/2008	ost recovery	1/07/2008	
COLLECTION PNOTOGRAPHY Collection Specialist time for supervising external photography requests	Negotiated	Negotiated 1/07/2005	1/07/2005	
CONSULARANCIES Consultancies undertaken by the State Library negotiated on a case by case basis.	Negotiated	Negotiated 1/07/1995	1/07/1995	
POSEAGE, MANDLING AND INVOICING Postage and handling				
Charged on a cost recovery basis and is dependent upon the service and quantities requested	persenter s			
Invoicing Charge (per invoice) - To be applied to State Library product sales under \$150 - Does not apply to State Library fees levied - Publications may be llable for an invoicing charge	4.00	4.00	4.00 1/07/2007	
Note: In accordance with a GST Ruling received from the Australian Taxetion Office, any supply made by the State Library, being a gift deductible entity, will be GST free where the revenue received recovers less than 75% of the cost of the service provided. Ever for services that include GST are demote by an attriziat (*) most to that darge.	ce, any supply m vers less than 7 ct to the charge.	ade by the St 5% of the cos	ate Library it of the se	y. ervice

4 June 2009]

=

2337

LIQUOR LICENSING ACT 1997 AND GAMING MACHINES ACT 1992

Notice of Application

NOTICE is hereby given, pursuant to section 52 of the Liquor Licensing Act 1997 and section 29 of the Gaming Machines Act 1992, that Steam Town Pty Ltd as trustee for the Tester Family Trust has applied to the Licensing Authority for the transfer of a Hotel and Gaming Machine Licence in respect of premises situated at 195 Main Street, Peterborough, S.A. 5422 and known as Hotel Peterborough.

The applications have been set down for hearing on 6 July 2009 at 9 a.m.

Any person may object to the application by lodging a notice of objection in the prescribed form with the Liquor and Gambling Commissioner and serving a copy of the notice on the applicant at the applicant's address, at least seven days before the hearing date (viz: 29 June 2009).

The applicant's address for service is c/o Piper Alderman, 167 Flinders Street, Adelaide, S.A. 5000, G.P.O. Box 65, Adelaide, S.A. 5001 (Attention: Geoff Forbes or Jonathan Dodd).

Plans in respect of the premises the subject of the application are open to public inspection without fee at the Office of the Liquor and Gambling Commissioner, 9th Floor, East Wing, 50 Grenfell Street, Adelaide, S.A. 5000. Phone 8226 8410, Fax: 8226 8512. Email: olgc@agd.sa.gov.au.

Dated 25 May 2009.

Applicant

LIQUOR LICENSING ACT 1997

Notice of Application

NOTICE is hereby given, pursuant to section 52 (2) (*b*) of the Liquor Licensing Act 1997, that D'Accordo Pty Ltd has applied to the Licensing Authority for the transfer of a Restaurant Licence in respect of premises situated at 63 Flinders Street, Adelaide, S.A. 5000, known as Lena's Place and to be known as Le Sorelle.

The application has been set down for hearing on 30 June 2009 at 9.30 a.m.

Any person may object to the application by lodging a notice of objection in the prescribed form with the Liquor and Gambling Commissioner and serving a copy of the notice on the applicant at the applicant's address, at least seven days before the hearing date (viz: 23 June 2009).

The applicant's address for service is c/o David Watts and Associates, 1 Cator Street, Glenside, S.A. 5065.

Plans in respect of the premises the subject of the application are open to public inspection without fee at the Office of the Liquor and Gambling Commissioner, 9th Floor, East Wing, 50 Grenfell Street, Adelaide, S.A. 5000. Phone 8226 8410, Fax: 8226 8512. Email: olgc@agd.sa.gov.au.

Dated 26 May 2009.

Applicant

LIQUOR LICENSING ACT 1997

Notice of Application

NOTICE is hereby given, pursuant to section 52 (2) (b) of the Liquor Licensing Act 1997, that The Gallery Bar (SA) Pty Ltd as trustee for the Gallery Bar Unit Trust has applied to the Licensing Authority for the transfer of a Special Circumstances Licence in respect of premises situated at 30 Waymouth Street, Adelaide, S.A. 5000, known as F.A.D. Food Art Design and to be known as The Gallery Bar.

The application has been set down for hearing on 30 June 2009 at 10 a.m.

Any person may object to the application by lodging a notice of objection in the prescribed form with the Liquor and Gambling Commissioner and serving a copy of the notice on the applicant at the applicant's address, at least seven days before the hearing date (viz: 23 June 2009).

The applicant's address for service is c/o Richards Commercial Lawyers, 46 Fullarton Road, Norwood, S.A. 5067 (Attention: Tom Pledge).

Plans in respect of the premises the subject of the application are open to public inspection without fee at the Office of the Liquor and Gambling Commissioner, 9th Floor, East Wing, 50 Grenfell Street, Adelaide, S.A. 5000. Phone 8226 8410, Fax: 8226 8512. Email: olgc@agd.sa.gov.au.

Dated 26 May 2009.

Applicant

LIQUOR LICENSING ACT 1997

Notice of Application

NOTICE is hereby given, pursuant to section 52 (2) (b) of the Liquor Licensing Act 1997, that Glen Roy Winemakers Pty Ltd, 3 Mary Street, Coonawarra, S.A. 5263 has applied to the Licensing Authority for the transfer of a Direct Sales Licence in respect of the business known as Susanne Bell and to be known as Glen Roy Wine Makers.

The application has been set down for hearing on 2 July 2009 at 9 a.m.

Any person may object to the application by lodging a notice of objection in the prescribed form with the Liquor and Gambling Commissioner and serving a copy of the notice on the applicant at the applicant's address, at least seven days before the hearing date (viz: 25 June 2009).

The applicant's address for service is c/o David Watts and Associates, 1 Cator Street, Glenside, S.A. 5065.

Plans in respect of the premises the subject of the application are open to public inspection without fee at the Office of the Liquor and Gambling Commissioner, 9th Floor, East Wing, 50 Grenfell Street, Adelaide, S.A. 5000. Phone 8226 8410, Fax: 8226 8512. Email: olgc@agd.sa.gov.au.

Dated 28 May 2009.

Applicant

LIQUOR LICENSING ACT 1997

Notice of Application

NOTICE is hereby given, pursuant to section 52 (2) (b) of the Liquor Licensing Act 1997, that Grono Ancient Method Wines Pty Ltd has applied to the Licensing Authority for a Wholesale Liquor Merchant's Licence in respect of premises situated at 22 Fourth Street, Loxton, S.A. 5333 and to be known as Katarapko Creek Wines.

The application has been set down for callover on 3 July 2009 at 9 a.m.

Any person may object to the application by lodging a notice of objection in the prescribed form with the Liquor and Gambling Commissioner and serving a copy of the notice on the applicant at the applicant's address, at least seven days before the callover date (viz: 26 June 2009).

The applicant's address for service is c/o Robert Patynowski, 22 Fourth Street, Loxton, S. A. 5333.

Plans in respect of the premises the subject of the application are open to public inspection without fee at the Office of the Liquor and Gambling Commissioner, 9th Floor, East Wing, 50 Grenfell Street, Adelaide, S.A. 5000. Phone 8226 8410, Fax: 8226 8512. Email: olgc@agd.sa.gov.au.

Dated 25 May 2009.

Applicant

LIQUOR LICENSING ACT 1997

Notice of Application

NOTICE is hereby given, pursuant to section 52 (2) (b) of the Liquor Licensing Act 1997, that Australian Vintage Ltd has applied to the Licensing Authority for the removal of a Producer's Licence in respect of premises situated at Tiers Road, Lenswood, S.A. 5240 and to be situated at Level 2, 170 Greenhill Road, Parkside, S.A. 5063 and known as Nepenthe Vineyards.

The application has been set down for callover on 3 July 2009 at 9 a.m.

Any person may object to the application by lodging a notice of objection in the prescribed form with the Liquor and Gambling Commissioner and serving a copy of the notice on the applicant at the applicant's address, at least seven days before the callover date (viz: 26 June 2009).

The applicant's address for service is c/o Margot Rimington, Level 2, 170 Greenhill Road, Parkside, S.A. 5063.

Plans in respect of the premises the subject of the application are open to public inspection without fee at the Office of the Liquor and Gambling Commissioner, 9th Floor, East Wing, 50 Grenfell Street, Adelaide, S.A. 5000. Phone 8226 8410, Fax: 8226 8512. Email: olgc@agd.sa.gov.au.

Dated 26 May 2009.

Applicant

LIQUOR LICENSING ACT 1997

Notice of Application

NOTICE is hereby given, pursuant to section 52 (2) (b) of the Liquor Licensing Act 1997, that Toad Park Pty Ltd has applied to the Licensing Authority for a redefinition and variation to an Extended Trading Authorisation in respect of premises situated at 10 Main Street, Mawson Lakes, S.A. 5095 and known as Mawson Lakes Hotel.

The application has been set down for callover on 3 July 2009 at 9 a.m.

Conditions

The following Licence conditions are sought:

- Redefinition of Licensed area to include an Outdoor Area adjacent to Area 5 as per plans lodged with this office.
- Variation to an Extended Trading Authorisation to include the abovementioned area.

Any person may object to the application by lodging a notice of objection in the prescribed form with the Liquor and Gambling Commissioner and serving a copy of the notice on the applicant at the applicant's address, at least seven days before the callover date (viz: 26 June 2009).

The applicant's address for service is c/o Phil Dorris, 10 Main Street, Mawson Lakes, S.A. 5095.

Plans in respect of the premises the subject of the application are open to public inspection without fee at the Office of the Liquor and Gambling Commissioner, 9th Floor, East Wing, 50 Grenfell Street, Adelaide, S.A. 5000. Phone 8226 8410, Fax: 8226 8512. Email: olgc@agd.sa.gov.au.

Dated 28 May 2009.

Applicant

LIQUOR LICENSING ACT 1997

Notice of Application

NOTICE is hereby given, pursuant to section 52 (2) (b) of the Liquor Licensing Act 1997, that Loom Wine Group Pty Ltd has applied to the Licensing Authority for a Producer's Licence in respect of premises situated at Lot 90, Chalk Hill Road, McLaren Vale, S.A. 5171 and to be known as Loom Wine.

The application has been set down for callover on 3 July 2009 at 9 a.m.

Any person may object to the application by lodging a notice of objection in the prescribed form with the Liquor and Gambling Commissioner and serving a copy of the notice on the applicant at the applicant's address, at least seven days before the callover date (viz: 26 June 2009).

The applicant's address for service is c/o Jenkins Anderson Allard Lawyers and Conveyancers, P.O. Box 118, Auburn, S.A. 5451. Plans in respect of the premises the subject of the application are open to public inspection without fee at the Office of the Liquor and Gambling Commissioner, 9th Floor, East Wing, 50 Grenfell Street, Adelaide, S.A. 5000. Phone 8226 8410, Fax: 8226 8512. Email: olgc@agd.sa.gov.au.

Dated 28 May 2009.

Applicant

LIQUOR LICENSING ACT 1997

Notice of Application

NOTICE is hereby given, pursuant to section 52 (2) (*b*) of the Liquor Licensing Act 1997, that Omega Foods Pty Ltd as trustee for Omega Foods Unit Trust has applied to the Licensing Authority for a Special Circumstances Licence in respect of premises situated at 33 Adam Street, Hindmarsh, S.A. 5007 and to be known as Omega Foods.

The application has been set down for callover on 3 July 2009 at 9 a.m.

Conditions

The following Licence conditions are sought:

• To sell imported liquor from Greece, Cyprus, Albania, Bosnia, Herzegovina, Bulgaria, Serbia, Croatia, Beograd, Montenegro, Romania, Germany, Slovenia, Turkey, Spain, Hungary and Holland for consumption off the licensed premises between the following times:

Monday to Friday: 8 a.m. to 6 p.m.

Saturday: 8 a.m. to 2 p.m.

Any person may object to the application by lodging a notice of objection in the prescribed form with the Liquor and Gambling Commissioner and serving a copy of the notice on the applicant at the applicant's address, at least seven days before the callover date (viz: 26 June 2009).

The applicant's address for service is c/o Stell Kontopoulos, 33 Adam Street, Hindmarsh, S.A. 5007.

Plans in respect of the premises the subject of the application are open to public inspection without fee at the Office of the Liquor and Gambling Commissioner, 9th Floor, East Wing, 50 Grenfell Street, Adelaide, S.A. 5000. Phone 8226 8410, Fax: 8226 8512. Email: olgc@agd.sa.gov.au.

Dated 28 May 2009.

Applicant

LIQUOR LICENSING ACT 1997

Notice of Application

NOTICE is hereby given, pursuant to section 52 (2) (b) of the Liquor Licensing Act 1997, that Muster Wine Company Pty Ltd has applied to the Licensing Authority for a Wholesale Liquor Merchant's Licence in respect of premises situated at 27 Gault Road, Belair, S.A. 5052 and to be known as Muster Wine Company.

The application has been set down for callover on 3 July 2009 at 9 a.m.

Any person may object to the application by lodging a notice of objection in the prescribed form with the Liquor and Gambling Commissioner and serving a copy of the notice on the applicant at the applicant's address, at least seven days before the callover date (viz: 26 June 2009).

The applicant's address for service is c/o David Muster, 18/25 King Street, Norwood, S.A. 5067.

Plans in respect of the premises the subject of the application are open to public inspection without fee at the Office of the Liquor and Gambling Commissioner, 9th Floor, East Wing, 50 Grenfell Street, Adelaide, S.A. 5000. Phone 8226 8410, Fax: 8226 8512. Email: olgc@agd.sa.gov.au.

Dated 29 May 2009.

Applicant

\$

LIQUOR LICENSING ACT 1997

Notice of Application

NOTICE is hereby given, pursuant to section 52 (2) (b) of the Liquor Licensing Act 1997, that King408 Pty Ltd as trustee for Vovo Family Trust and Golden Harvest Family Trust has applied to the Licensing Authority for a Restaurant Licence in respect of premises situated at 1/408 King William Street, Adelaide, S.A. 5000 and known as B @ King Cafe.

The application has been set down for callover on 3 July 2009 at 9 a.m.

Any person may object to the application by lodging a notice of objection in the prescribed form with the Liquor and Gambling Commissioner and serving a copy of the notice on the applicant at the applicant's address, at least seven days before the callover date (viz: 26 June 2009).

The applicant's address for service is c/o Moody Rossi & Co. Barristers and Solicitors, 7th Floor, 185 Victoria Square, Adelaide, S.A. 5000 (Attention: Bill Moody).

Plans in respect of the premises the subject of the application are open to public inspection without fee at the Office of the Liquor and Gambling Commissioner, 9th Floor, East Wing, 50 Grenfell Street, Adelaide, S.A. 5000. Phone 8226 8410, Fax: 8226 8512. Email: olgc@agd.sa.gov.au.

Dated 29 May 2009.

Applicant

LIQUOR LICENSING ACT 1997

Notice of Application

NOTICE is hereby given, pursuant to section 52 (2) (b) of the Liquor Licensing Act 1997, that General Havelock Pty Ltd and General Havelock on Hutt Pty Ltd have applied to the the Licensing Authority for a variation to Entertainment Consent in respect of premises situated at 162 Hutt Street, Adelaide, S.A. 5000 and known as General Havelock Hotel.

The application has been set down for callover on 3 July 2009 at 9 a.m.

Conditions

The following licence conditions are sought:

• Variation to Entertainment Consent to include Area 5 to operate at the same times and on the same days as the Entertainment Consent currently authorised for the premises.

Any person may object to the application by lodging a notice of objection in the prescribed form with the Liquor and Gambling Commissioner and serving a copy of the notice on the applicants at the applicants' address, at least seven days before the callover date (viz: 26 June 2009).

The applicants' address for service is c/o Wallmans Lawyers, 173 Wakefield, Adelaide, S.A. 5000.

Plans in respect of the premises the subject of the application are open to public inspection without fee at the Office of the Liquor and Gambling Commissioner, 9th Floor, East Wing, 50 Grenfell Street, Adelaide, S.A. 5000. Phone 8226 8410, Fax: 8226 8512. Email: olgc@agd.sa.gov.au.

Dated 1 June 2009.

Applicants

NATIONAL ELECTRICITY LAW

THE Australian Energy Market Commission (AEMC) gives notice under the National Electricity Law of the following matters.

Under section 102, the making of the final determination on the *Contingency Administered Price Cap Following a Physical Trigger Event* Rule proposal.

Under section 96, the *Confidentiality Provisions for Network Connections* Rule proposal will be made in accordance with Part 7 Division 3 (other than section 96) of the NEL, rather than through an expedited process. Further details on the above matters are available on AEMC's website <u>www.aemc.gov.au</u>. All documents in relation to the above matters are published on the AEMC's website and are available for inspection at the offices of the AEMC.

John Tamblyn Chairman Australian Energy Market Commission Level 5, 201 Elizabeth Street Sydney, N.S.W. 2000 Telephone: (02) 8296 7800 Facsimile: (02) 8296 7899

4 June 2009.

OFFICE OF CONSUMER AND BUSINESS AFFAIRS

Fees Payable for Marriage Services Provided by Births, Deaths and Marriages Registration Office

I, MICHAEL J. ATKINSON, Attorney-General, hereby give notice that the fees set out below will be charged by the Office of Consumer and Business Affairs for marriage services at the Births, Deaths and Marriages Registration Office:

Lodgement Fee	87.00
Solemnisation Fee	

These charges are inclusive of G.S.T. and will come into operation from 1 July 2009.

In this notice:

Marriage has the same meaning as that under the Commonwealth Marriage Act 1961 defined as the union of a man and a woman to the exclusion of all others, voluntarily entered into for life.

Lodgement means notice to be given under section 42 of the Commonwealth Marriage Act 1961.

Dated 2 April 2009.

MICHAEL J. ATKINSON, Attorney-General

COMMONWEALTH OF AUSTRALIA

OFFSHORE PETROLEUM AND GREENHOUSE GAS STORAGE ACT 2006

Notice of Invitation of Applications for Exploration Permits

I, BARRY ALAN GOLDSTEIN, the Delegate of the Designated Authority in respect of the offshore area in respect of South Australia and on behalf of the Commonwealth-South Australia Offshore Petroleum Joint Authority, acting pursuant to delegated powers dated 11 March 2009, *Gazetted* 19 March 2009, page 1044 and pursuant to section 104 (1) of the Offshore Petroleum and Greenhouse Gas Storage Act 2006 of the Commonwealth of Australia, hereby invite applications for the grant of an exploration permit in respect of the following areas as scheduled below:

SCHEDULE

(The references hereunder are to the names of the map sheets of the 1:1 000 000 series and to the numbers of graticular sections shown thereon).

The Commonwealth/State/Territory jurisdictional boundary in coastal waters is determined by the Australian Maritime Boundaries Information System Dataset of 2001, released in January 2001 by the Australian Surveying and Land Information Group (now Geoscience Australia National Mapping Division).

Section 283 of the Offshore Petroleum and Greenhouse Gas Storage Act 2006 provides that, where a change to the baseline of Australia's territorial sea would impact on the boundary of an existing petroleum title (in Commonwealth, State or Territory waters), there is in fact no such impact. The Commonwealth, State or Territory Act (as the case may be) under which the title has been granted, continues to apply to the title and the whole title area for as long as the title remains in force. Therefore, this Instrument does not apply to any such area that is already under title.

		Descr	iption of B	locks				Ma	p Sheet SI	53
			REA S09-			1441	1513	1585	1657	1
		Ceduna Su	b-basin, Bi uth Austral			1873	1945	2017	2089	2
			p Sheet SI			2305				
1210	1211	1212	1213	1282	1283	Assesse	ed to conta	in 88 gratio	ular block	s
1284	1285	1354	1355	1356	1357	1000000	a to conta	U	REA S09-	
1358	1426	1427	1428	1429	1430			Ceduna Su		
1498	1499	1500	1501	1502	1565			So	uth Austral	lia
1566	1567	1568	1569	1570	1571				p Sheet SI	
1572	1573	1574	1637	1638	1639	1989	1990	1991	1992	1
1640	1641	1642	1643	1644	1645	1995	1996	2061	2062	2
1646	1709	1710	1711	1712	1713	2065	2066	2067	2068	2
1714	1715	1716	1717	1718	1781	2133	2134	2135	2136	2
1782	1783	1784	1785	1786	1787	2139	2140	2141	2142	2
1853	1854	1855	1856	1857	1858	2207	2208	2209	2210	2
1859	1925	1926	1927	1928	1929	2213	2214	2277	2278	2
1930	1931	1997	1998	1999	2000	2281	2282	2283	2349	2
2001	2002	2003	2071	2072	2073	2352	2353	2354	2355	2
2074	2075					2423	2424	2425	2426	2
						2494	2495	2496	2497	2
Assesse	ed to conta	0	cular block REA S09-2			2565	2566	2567	2568	2
		A Ceduna Su				2571	2638	2639	2640	2
		Sou	uth Austral	lia		2643	2712	2713	2714	2
		Maj	p Sheet SI	52		2787				
1359	1360	1361	1362	1431	1432					

	(o Sheet SI	ia	
1359	1360	1361	1362	1431	1432
1433	1434	1503	1504	1505	1506
1575	1576	1577	1578	1647	1648
1649	1650	1719	1720	1721	1722
1788	1789	1790	1791	1792	1793
1794	1795	1860	1861	1862	1863
1864	1865	1866	1867	1932	1933
1934	1935	1936	1937	1938	1939
2004	2005	2006	2007	2008	2009
2010	2011	2012	2076	2077	2078
2079	2080	2081	2082	2083	2084
2149	2150	2151	2152	2153	2154
2155	2156	2221	2222	2223	2224
2225	2226	2227	2228	2293	2294
2295	2296	2297	2298	2299	2300

Assessed to contain 90 graticular blocks. AREA S09-3

Ceduna Sub-basin, Bight Basin South Australia Man Sheet SI 52

		Maj	p sneet SI	32	
1363	1364	1365	1366	1367	1368
1435	1436	1437	1438	1439	1440
1507	1508	1509	1510	1511	1512
1579	1580	1581	1582	1583	1584
1651	1652	1653	1654	1655	1656
1723	1724	1725	1726	1727	1728
1796	1797	1798	1799	1800	1868
1869	1870	1871	1872	1940	1941
1942	1943	1944	2013	2014	2015
2016	2085	2086	2087	2088	2157
2158	2159	2160	2229	2230	2231
2232	2301	2302	2303	2304	2373
2374	2375	2376			

		IVIA	p Sheet SI	55	
1441	1513	1585	1657	1729	1801
1873	1945	2017	2089	2161	2233
2305					
Assesse	ed to contai	in 88 gratic	ular block	s.	
		U	REA S09-		
		Ceduna Su	b-basin, B	ight Basin	
			th Austral		
			p Sheet SI		
1989	1990	1991	1992	1993	1994
1995	1996	2061	2062	2063	2064
2065	2066	2067	2068	2069	2070
2133	2134	2135	2136	2137	2138
2139	2140	2141	2142	2205	2206
2207	2208	2209	2210	2211	2212
2213	2214	2277	2278	2279	2280
2281	2282	2283	2349	2350	2351
2352	2353	2354	2355	2421	2422
2423	2424	2425	2426	2427	2493
2494	2495	2496	2497	2498	2499
2565	2566	2567	2568	2569	2570
2571	2638	2639	2640	2641	2642
2643	2712	2713	2714	2715	2786
2787					
Assesse	ed to contai	in 85 gratic	ular block	s.	
		-	REA S09-:		
		Ceduna Su	b-basin, B	ight Basin	
		So	uth Austral	lia	
0140	0144		p Sheet SI		0140
2143	2144	2145	2146	2147	2148
2215	2216	2217	2218	2219	2220
2284	2285	2286	2287	2288	2289
2290	2291	2292	2356	2357	2358
2359	2360	2361	2362	2363	2364
2428	2429	2430	2431	2432	2433

Assessed to contain 90 graticular blocks. AREA S09-6

		b-basin, B 1th Austral 5 Sheet SI	lia	
2266	2267	2200	2260	

			-		
2365	2366	2367	2368	2369	2370
2371	2372	2436	2437	2438	2439
2440	2441	2442	2443	2444	2508
2509	2510	2511	2512	2513	2514
2515	2516	2580	2581	2582	2583
2584	2585	2586	2587	2652	2653
2654	2655	2656	2657	2658	2659
2724	2725	2726	2727	2728	2729

2730	2731	2796	2797	2798	2799
2800	2801	2802	2803	2868	2869
2870	2871	2872	2873	2874	2875
2940	2941	2942	2943	2944	2945
2946	2947	3012	3013	3014	3015
3016	3017	3018	3019	3087	3088
3089	3090	3091			

Assessed to contain 87 graticular blocks.

AREA S09-7

Western Otway Basin South Australia Map Sheet SJ 54

		-			
1532	1533	1534	1535	1536	1537
1538	1539 part	1540 part	1606	1607	1608
1609	1610	1611	1612 part	1679	1680
1681	1682	1683	1684 part	1685 part	1686 part
1753	1754	1755	1756	1757	1758
1759 part	1826	1827	1828	1829	1830
1831 part	1832 part	1833 part	1834 part	1835 part	1836 part
1899	1900	1901	1902	1903	1904
1905	1906	1907	1908 part	1973	1974
1975	1976	1977	1978	1979	1980 part
2047	2048	2049	2050	2051 part	2052 part

Assessed to contain 66 graticular blocks.

Applications

Applications lodged under section 104 of the Offshore Petroleum and Greenhouse Gas Storage Act 2006 are required to be made in the approved form and should be accompanied by:

- (a) Details of:
 - the applicant's technical assessment of the petroleum potential of the area, including the concepts underlying its proposed exploration program, with sufficient detail to support that program;
 - (ii) the applicant's minimum guaranteed proposal (including indicative minimum expenditure) for exploration wells to be drilled, 3D and 2D seismic and other surveying activities, data evaluation and other work, for each year of the first three years of the permit term. This proposal, to be known as the minimum guaranteed work program should comprise work expected to involve a substantial exploration component—normally, appraisal work should not be included;
 - (iii) the applicant's proposal (including indicative minimum expenditure) for exploration wells to be drilled, 3D and 2D seismic and other surveying activities, data evaluation and other work, for each of the three remaining years of the permit term. This proposal, to be known as the secondary work program, should comprise work expected to involve a substantial exploration component—normally, appraisal work should not be included;
- (b) Particulars of:
 - (i) the technical qualifications of the applicant and of its key employees;
 - (ii) the technical advice available to the applicant;

- (iii) the financial resources available to the applicant, including evidence of the applicant's ability to fund the work program proposed, a statement of other exploration commitments over the next six years, and a copy of the latest annual report and quarterly reports for each applicant company;
- (iv) where relevant, the viability of the consortium lodging the application, including evidence that a satisfactory settlement has been, or can be, reached on the Joint Operating Agreement (a copy of a signed Heads of Agreement Dealing will generally suffice); and
- (v) the percentage participation interest of each party to the application.
- (c) Such other information as the applicant wishes to be taken into account in consideration of the application.
- (d) Each application must be accompanied by the proposed fee (with effect from 1 July 2009) of \$A4 590 payable to the Commonwealth of Australia through an Australian bank or bank cheque.

Further details of the work program bidding system outlined above, including the criteria for assessment of applications and the conditions to apply following the award of a permit, are available from the Director Petroleum and Geothermal, Minerals and Energy Resources, Department of Primary Industries and Resources in Adelaide and from the Offshore Resources Branch, Department of Resources, Energy and Tourism in Canberra.

It should be noted that any income derived in the future from the recovery of petroleum from this area will be subject to the Commonwealth Government's Resource Rent Tax.

Applications together with relevant data should be submitted in the following manner to the Director Petroleum and Geothermal, Minerals and Energy Resources, Department of Primary Industries and Resources SA, Level 7, 101 Grenfell Street, Adelaide, S.A. 5000 before 4 p.m. on Thursday, 3 December 2009 for release area S09-7 and before 4 p.m. on Thursday, 29 April 2010 for release areas S09-1 to 6.

The following special instructions should be observed:

- two copies of the application and supporting data, together with the proposed fee (with effect from 1 July 2009) of \$A4 590, payable to the Commonwealth of Australia through an Australian bank or by bank cheque, should be enclosed in an envelope or package;
- the application should then be sealed and clearly marked as 'Application for Area S09-1, 2, 3, 4, 5, 6 or 7—Commercial-in-Confidence';
- this envelope or package should then be enclosed in a plain covering envelope or package and delivered by hand or posted to the address above.

Copies of the basic exploration data pertaining to the blocks comprising this notice may be purchased from the Petroleum and Geothermal Group, Minerals and Energy Resources, Department of Primary Industries and Resources SA. Verbal enquiries may be directed to Barry Goldstein, Director Petroleum and Geothermal (Tel (08) 8463 3200; or email <u>Goldstein.Barry@saugov.sa.gov.au</u>).

Any permits granted from this release will be granted for an initial term of 6 years under the provisions of the Offshore Petroleum and Greenhouse Gas Storage Act 2006, and may be renewed for a further two terms.

Dated 1 June 2009.

Made under the Offshore Petroleum and Greenhouse Gas Storage Act 2006 of the Commonwealth of Australia.

BARRY A. GOLDSTEIN, Delegate of the Designated Authority for and on behalf of the Commonwealth-South Australia Offshore Petroleum Joint Authority

PASSENGER TRANSPORT ACT 1994

Passenger Transport (Regular Passenger Services-

Fares and Charges)

NOTICE

PURSUANT to its powers under the Passenger Transport Act 1994 and Regulations, the Minister has determined that the fares and charges to be paid by passengers on regular passenger services within Metropolitan Adelaide will be the fares and charges in Schedule 1 below.

These fares and charges will be effective from 5 July 2009.

Image: constraint of the second sec		SC	SCHEDULE 1			E	ffective fro	Effective from 5 July 2009	
Jorrey Ticket Nort Jorreys Interpret Anterpret 1 Recent First Tickets On-bound Biss Tickets On-bound Biss Tickets Tickets <th></th> <th></th> <th></th> <th></th> <th></th> <th>FAF</th> <th>ξE</th> <th></th> <th></th>						FAF	ξE		
Tickets available from: Tickets Tickets On-bound Bas Tickets 1 Reather Fires Outlets 01465 01465 01465 01465 01465 2 For journey journeys of one or two consecutive sections or part thereof Multirip 10 \$12.00 \$13.00 \$2.00 \$2.00 3 For journey journeys within all zones Multirip 0 \$1.00 \$2.00		Journey	Ticket Type	No. of Journeys	Int	terpeak	IV	ll Times	
I. Regular Farse emplead on over vehicle. Multitrip singletrip 1 S12.20 5.8.0 515.70			Tick	ets available from:	Ticket Outlets	On-board Bus Tram & Train	Tickets Outlets	On-board Bus Tram & Train	
• For journey/journeys within all zones Multitrip 1 \$2,70 \$2,700 \$2,900 • For journey/journeys within all zones Bayetip 1 \$2,700 \$2,700 \$3,400 • For journey/journeys within all zones Multitrip 10 \$7,60 \$1,200 \$2,200 • For journey/journeys within all zones Multitrip 10 \$7,60 \$1,200 \$2,200 • For journey/journeys within all zones Multitrip 10 \$7,60 \$1,200 \$2,200 • For journey/journeys within all zones Multitrip 10 \$7,60 \$1,200 \$2,200 • On trains only for bicycles and surfboards, accompanied by passenger (each Multitrip 10 \$7,60 \$1,200 \$2,200 • On trains only for bicycles and surfboards, accompanied by passenger (each Multitrip 10 \$7,60 \$1,200 \$2,200 • On trains only for bicycles and surfboards, accompanied by passenger (each Multitrip 10 \$7,60 \$1,200 \$2,200 • Appendytion field • On trains only for bicycles and surfboards, accompanied by passenger (each Multitrip \$1,000 \$2,200 \$2,200 • Multitrip 10 \$7,60 \$1,200 \$2,200 \$2,200 \$2,200 • Appendytipoinneys within all zones *** <	1	• <u>Re</u>	Multitrip Singletrip	10 1	\$12.20 \$1.80	- \$1.80	\$15.70 \$2.60	- \$2.60	
$ \begin{array}{ c c c c c c c c c c c c c c c c c c c$	ļ	For journey/journeys within all zones	Multitrip Singletrip Daytrip *	10 1 Unlimited	\$15.90 \$2.70 -	- \$2.70 -	\$29.00 \$4.40 \$8.30	- \$4.40 \$8.30	
eFor journey/fourneys within all zones by holder of a valid secondary student isingletrip bidrification card and by child from age of 5 years and under 15 years.Multitrip isingletrip bidrification card and by child from age of 5 years and under 15 years.Multitrip isingletrip10\$7,605.1.20\$3,70\$3,701• On trains only for bicycles and surthoards, accompanied by passenger (each item) for journey/journeys within all zones **Multitrip Daytrip10\$7,60-\$3,20\$4,202• On trains only for bicycles and surthoards, accompanied by passenger (each item) for journey/journeys within all zones **Multitrip Daytrip10\$1,20\$1,20\$2,203• Daytrip fucker bitor bicycles may be carried free on train services at the following times: • Stardey, Sunday and public holidays = all day when space is available.S1,20\$1,20\$1,20\$2,20\$4,203• Special Vehicle• Nonday to Friday - 9.01 am to 3.00 pm and 6.00 pm until last service• FartAs determined.Type of Tick4• Stardey, Sunday and public holidays = all day when space is available.• FartAs determined.Zone or Secti.5• Class 6 Special Vehicle• Class 6 Special Vehicle• Type of TickClass 6 Special VehicleZone or Secti.6• Group Tickke for use on trains only (no cursion or regular• Applicable concession or regularZone or Secti.7• Group Tickke for use on trains only (no cursion arealable.Applicable concession or regularZone or Secti.6• Group Tickke for use on trains only	2	 <u>Concessional Fares</u> For journeys within all zones by holder of or tertiary student identification card. 	Multitrip Singletrip Daytrip *	10 1 Unlimited	\$7.60 \$1.20 -	- \$1.20 -	\$14.40 \$2.20 \$4.20	- \$2.20 \$4.20	
• On trains only for bicycles and surthoards, accompanied by passenger (each iem) for journey/journeys within all zones ** Multitrip 1 57.60 5.1.20 \$51.20 \$52.20 * Daytrip Unlimited 2 2 2 2 2 ** Bicrycles and surthoards, accompanied by passenger (each iem) for journey/journeys within all zones ** Multitrip 51.20 \$51.20 \$51.20 \$54.20 ** Bicrycles may be carried free on train services at the following times: Image: princip and public holidays = all day when space is available. Type of trains \$7.60 \$7.60 \$7.50 \$50.20 \$50.20 ** Bicrycles may be carried free on train services at the following times: Image: princip and public holidays = all day when space is available. Type of Trick \$7.60 \$7.60 \$7.60 \$7.00		For journey/journeys within all zones by holder of identification card and by child from age of 5 years	Multitrip Singletrip Daytrip *	10 1 Unlimited	\$7.60 \$1.20 -	- \$1.20 -	\$9.70 \$2.10 \$4.20	- \$2.10 \$4.20	
** Dartrip Tickets ** Dartrip Tickets ** Dartrip Tickets ** Bicvcless Travel on Trains *** Bicvcless Travel on Trains Bicvcless may be carried free on train services at the following times: Event A parent/generation for the following times: *** Bicvcless may be carried free on train services at the following times: Event A parent/generation for the following times: ** Monday to Friday - 9.01 am to 3.00 pm and 6.00 pm until last service Event A prices on train services at the following times: ** Special Vehicle A sturday, Sunday and public holidays - all day when space is available. Fare * Class 6 Special Vehicle As determined. As determined. * Class 6 Special Vehicle As determined. As determined. * Group Tickets for use on trains only (available from station ticket offices, depots with concession available). Applicable concession or regular for concession or regular for protata. * Monility Pass upon approval from the PTD available from Passenger Transport InfoCentre. \$57.60 Monility Pass		On trains only for bicycles and surfboards, accomp item) for journey/journeys within all zones **	Multitrip Singletrip Daytrip	10 1 Unlimited	\$7.60 \$1.20 -	- \$1.20 -	\$14.40 \$2.20 \$4.20	- \$2.20 \$4.20	
*** Bicvcles Travel on Trains Bicycles may be carried free on train services at the following times: • Monday to Friday - 9.01 am to 3.00 pm and 6.00 pm until last service • Saturday, Sunday and public holidays - all day when space is available. • Saturday, Sunday and public holidays - all day when space is available. • Sturday, Sunday and public holidays - all day when space is available. • Sturday, Sunday and public holidays - all day when space is available. • Class 3 Special Vehicle • Class 6 Special Vehicle • Group Tickets for use on trains only (available from station ticket offices, depots with fare pro rata. • Group Tickets for use on trains only (available from Passenger Transport InfoCentre). 5 Mobility Pass upon approval from the PTD available from Passenger Transport InfoCentre.		Daytrip Tickets A parent/guardian holding a valid Daytrip ticket on weekends or public holidays may b	e accompanie	ed free of charge by	up to two childre	en under 15 years of	age.		
3. Special Vehicles Fare • Class 3 Special Vehicle As determined. • Class 3 Special Vehicle As determined. • Class 6 Special Vehicle As determined. • Group Tickets for use on trains only (available from station ticket offices, depots with tare pro rata. Applicable concession or regular tare. 5 Mobility Pass upon approval from the PTD available from Passenger Transport InfoCentre. \$57.60		Bicy Bicy							
• Class 3 Special Vehicle As determined. • Class 6 Special Vehicle Regular fare only (no concessions available). 4. Group Tickets. 6. Group Tickets for use on trains only (available from station ticket offices, depots with customer service office and Passenger Transport InfoCentre). 5. Mobility Pass upon approval from the PTD available from Passenger Transport InfoCentre). • Mobility Pass		Spec		Far	9		Type of Ticl	ket	
4. Group Tickets. • Group Tickets for use on trains only (available from station ticket offices, depots with customer service office and Passenger Transport InfoCentre). Applicable concession or regular fare pro rata. 5 Mobility Pass S57.60 • Mobility Pass upon approval from the PTD available from Passenger Transport InfoCentre. \$57.60				As determined. Regular fare only concessions availa	(no ble).		Zone or Sect Zone or Sect	ion	
 5 <u>Mobility Pass</u> • Mobility Pass upon approval from the PTD available from Passenger Transport InfoCentre. \$57.60 		Ŭ	vith	Applicable conces fare pro rata.	sion or regular		Zone or Sect	ion.	
		Pass upon approval from the PTD availa	ıfoCentre.	\$57.60			Monthly Pas	S	1

THE SOUTH AUSTRALIAN GOVERNMENT GAZETTE

[4 June 2009

2345

PETROLEUM ACT 2000

Grant of Geothermal Exploration Licences—GELs 486, 487, 488, 489, 490 and 497

NOTICE is hereby given that the undermentioned Geothermal Exploration Licences have been granted with effect from and including 29 May 2009, under the provisions of the Petroleum Act 2000, pursuant to delegated powers dated 28 March 2002, *Gazetted* 11 April 2002, page 1573.

No. of Licence	Licensee	Locality	Date of Expiry	Reference
GEL 486	Deep Energy Limited	Arrowie Basin, South Australia	28/05/2014	27/2/556
GEL 487	Deep Energy Limited	Arrowie Basin, South Australia	28/05/2014	27/2/556
GEL 488	Deep Energy Limited	Arrowie Basin, South Australia	28/05/2014	27/2/556
GEL 489	Deep Energy Limited	Arrowie Basin, South Australia	28/05/2014	27/2/556
GEL 490	Deep Energy Limited	Arrowie Basin, South Australia	28/05/2014	27/2/556
GEL 497	Deep Energy Limited	Arrowie Basin, South Australia	28/05/2014	27/2/559

Description of Area—GEL 486

All that part of the State of South Australia, bounded as follows:

Commencing at a point being the intersection of latitude $31^{\circ}54'52''S$ GDA94 and longitude $139^{\circ}20'07''E$ GDA94, thence east to longitude $139^{\circ}30'36''E$ GDA94, south to latitude $32^{\circ}11'11''S$ GDA94, west to longitude $139^{\circ}20'07''E$ GDA94 and north to the point of commencement.

Area: 497 km² approximately.

Description of Area-GEL 487

All that part of the State of South Australia, bounded as follows:

Commencing at a point being the intersection of latitude $31^{\circ}37'38''S$ GDA94 and longitude $139^{\circ}20'07''E$ GDA94, thence east to longitude $139^{\circ}38'00''E$ GDA94, south to latitude $31^{\circ}44'00''S$ GDA94, east to longitude $139^{\circ}41'00''E$ GDA94, south to latitude $31^{\circ}46'43''S$ GDA94, west to longitude $139^{\circ}20'07''E$ GDA94 and north to the point of commencement.

Area: 498 km² approximately.

Description of Area-GEL 488

All that part of the State of South Australia, bounded as follows:

Commencing at a point being the intersection of latitude $31^{\circ}26'00''S$ GDA94 and longitude $139^{\circ}20'07''E$ GDA94, thence east to longitude $139^{\circ}34'00''E$ GDA94, south to latitude $31^{\circ}36'00''S$ GDA94, east to longitude $139^{\circ}36'00''E$ GDA94, south to latitude $31^{\circ}37'00''S$ GDA94, east to longitude $139^{\circ}20'07''E$ GDA94, south to latitude $31^{\circ}37'00''S$ GDA94, east to longitude $139^{\circ}20'07''E$ GDA94, and north to the point of commencement.

Area: 486 km² approximately.

Description of Area-GEL 489

All that part of the State of South Australia, bounded as follows:

Commencing at a point being the intersection of latitude $31^{\circ}54'52''S$ GDA94 and longitude $139^{\circ}30'36''E$ GDA94, thence east to longitude $139^{\circ}41'00''E$ GDA94, south to latitude $32^{\circ}11'11''S$ GDA94, west to longitude $139^{\circ}30'36''E$ GDA94 and north to the point of commencement.

Area: 493 km² approximately.

Description of Area-GEL 490

All that part of the State of South Australia, bounded as follows:

Commencing at a point being the intersection of latitude $31^{\circ}46'43''S$ GDA94 and longitude $139^{\circ}20'07''E$ GDA94, thence east to longitude $139^{\circ}41'00''E$ GDA94, south to latitude $31^{\circ}54'52''S$ GDA94, west to longitude $139^{\circ}20'07''E$ GDA94 and north to the point of commencement.

Area: 496 km² approximately.

Description of Area—GEL 497

All that part of the State of South Australia, bounded as follows:

Commencing at a point being the intersection of latitude $31^{\circ}10'00''S$ GDA94 and longitude $139^{\circ}20'07''E$ GDA94, thence east to longitude $139^{\circ}30'00''E$ GDA94, south to latitude $31^{\circ}26'00''S$ GDA94, west to longitude $139^{\circ}20'07''E$ GDA94 and north to the point of commencement.

Area: 464 km² approximately.

Dated 29 May 2009.

B. A. GOLDSTEIN, Director Petroleum and Geothermal Minerals and Energy Resources Primary Industries and Resources SA Delegate of the Minister for Mineral Resources Development

PETROLEUM ACT 2000

Grant of Geothermal Exploration Licence-GEL 498

NOTICE is hereby given that the undermentioned Geothermal Exploration Licence has been granted under the provisions of the Petroleum Act 2000, pursuant to delegated powers dated 28 March 2002, *Gazetted* 11 April 2002, page 1573.

No. of Licence	Licensee	Locality	Expiry
GEL 498	Geothermal Resources Limited	Otway Basin	26.5.2014

Description of Area—GEL 498

All that part of the State of South Australia, bounded as follows:

Area A

Commencing at a point being the intersection of latitude $37^{\circ}02'00''S$ GDA94 and longitude $140^{\circ}10'00''E$ GDA94, thence south to latitude $37^{\circ}04'00''S$ GDA94, west to longitude $139^{\circ}47'00''E$ GDA94, south to a line being High Water Mark (highest astronomical tide), Guitchen Bay, thence generally northwesterly and northerly along the said line to latitude $37^{\circ}02'00''S$ GDA94 and east to the point of commencement but excluding Guitchen Bay Conservation Park.

Area B

Commencing at a point being the intersection of latitude 37°10'00"S GDA94 and longitude 139°47'00"E GDA94, thence west to longitude 139°46'00"E GDA94, south to the northern boundary of Little Dip Conservation Park, thence generally westerly along the boundary of the said Conservation Park to a line being High Water Mark (highest astronomical tide), Cape Lannes, thence generally northerly and easterly along the said line to longitude 139°47'00"E GDA94 and south to the point of commencement.

Area C

Commencing at a point being the intersection of latitude 37°13'00"S GDA94 and longitude 139°54'00"E GDA94, thence south to latitude 37°23'00"S GDA94, east to longitude 139°57'00"E GDA94, south to a line being High Water Mark (highest astronomical tide), Southern Ocean, thence generally northwesterly along the said line to latitude 37°13'00"S GDA94 and east to the point of commencement but excluding Little Dip Conservation Park, Lake Robe Game Reserve and Beachport Conservation Park.

Area: 258 km² approximately.

Dated 27 May 2009.

BARRY A. GOLDSTEIN, Director Petroleum and Geothermal Minerals and Energy Resources Primary Industries and Resources SA Delegate of the Minister for Mineral Resources Development

POLICE SERVICE FEES AND CHARGES

	DESCRIPTION OF POLICE SERVICE			Current Fee 2008/09 \$	Proposed Fee 2009/10 \$
Aircraft Hire					
Anoran Inne	Aircraft operating charge (Cessna 402 This fee includes up to 1 pilot and 1 d per hour or part thereof		(Charge includes GST)	950.00	990.00
	Aircraft operating charge (Pilatus PC1 This fee includes up to 1 pilot and 1 d per hour or part thereof		(Charge includes GST)	1,394.00	1453.00
	Additional crew				
		Pilot Dropmaster/dispatcher per hour or part thereof	(Charge includes GST)	72.00 72.00	75.00 75.00
Audio/video-tapes			(Charge includes GST)		
	Audiotape or videotape recordings of Legal Services Commission and pra persons are exempt for audiotape re	actitioners acting for assisted	(15.00	16.00
Certificates	History checks/Clearance certificat	es	(GST exempt - Div 81)		
	Individuals (Full Fee)	5459	(GST exempt - Div 81)	48.00	50.00
	Individuals (Concession)		(GST exempt - Div 81)	34,50	36.00
	Government		(GST exempt - Div 81)	48.00	50.00
	Commercial		(GST exempt - Div 81)	54.00	56.50
	Volunteer (non-VOAN organisation)		(GST exempt - Div 81)	31.00	32.25
	Fingerprints		(GST exempt - Div 81)	99.50	104.00
	Fingerprints and history check (Individ	lual Full Fee)	(GST exempt - Div 81)	147.50	154.00
Copies of Reports			(GST exempt - Div 81)		
copies of Reports	Police Incident Reports		(OUT exempt - Div UT)	56.50	59.00
	Vehicle Collision Reports			56.50	59.00
Escorts			(Charge includes GST)		
	Overdimensional loads		,,		
	Labour charges				
		 Provided Monday to Friday: 			
		- During business hours		63.00	66.00
		- Outside of busines hours		86.00	90.00
		 All time exceeding 3 hours Provided on Saturdays, Sundays 	and Public Holidays	118.00	123.00
		- For initial 3 hours of escort	and Tublic Holidays	86.00	90.00
		- For any subsequent hours requ	uired	118.00	123.00
	Other inc cash etc	per hour or part thereof	(Charge includes GST)	59.00	61.00
Personnel	Destruction of resistration label (Man	her required to leave station)	(Charge includes GST)	50.00	C1.00
	Destruction of registration label (Mem	ber required to leave station)		59.00	61.00
	Bus driver- per hour or part thereof Deactivate firearms - inspection and c	ertification		59.00 59.00	61.00 61.00
	Police personnel - general	entilication		59.00	61.00
	Interviews by solicitors (per member in per hour or part interview	n presence of officer of police)		85.00	89.00
-					
Photocopies	A4 (297mm x 210mm)		(Charge includes GST)	0.90	0.90
	A3 (420mm x 297mm)		(Gharge mondes (GST)	1.55	1.60
	Postage			1.00	1.00
	Up to 50 photocopies within Australi			3.80	4.00

	DESCRIPTION OF POLICE SERVICE		Current Fee 2008/09 \$	Proposed Fee 2009/10 \$
Photographs		(Charge includes GST)		
	Black and white			
	12.7cm x 17.8cm (5" x 7")		15.20	15.80
	each additional print		13.40	14.00
	20.3cm x 25.5cm (8" x 10")		15.20	15.80
	each additional print		9.10	9.50
	40cm x 50cm (16" x 20")		30.20	31.50
	each additional print		22.60	23.50
	Colour			
	14cm x 18cm (5.5" x 7")		21.10	22.00
	each additional print		20.40	21.30
	15cm x 20cm (6" x 8")		30.20	31.50
	each additional print		24.10	25.10
	20cm x 25cm (8" x 10")		30.20	31.50
	each additional print		27.20	28.30
	40cm x 50cm (16" x 20")		45.10	47.00
	each additional print		37.20	38.80
	Postage			
	up to 50 negatives, slides or prints - within Australia		3.80	4.00
Storing Private Vehicles		(GST exempt - Div 81)		
	Collision damaged vehicles- per day			
	Motor cars, motor cycles, caravans or trailers			
	In open locked storage		8.90	9.30
	In covered locked storage		11.50	12.00
	Other vehicles- per day			
	In open locked storage		35.30	36.7
	In covered locked storage		39.30	41.00
	L I SAC MADA NEM CONTRACTO ANY BURGEN CAN I			

M. WRIGHT, Minister for Police

RAIL SAFETY ACT 2007

Appointment of Authorised Officers

THE following Authorised Officers are currently appointed under section 22 of the Rail Safety Act 2007 as of 1 July 2009:

Derek Heneker Phillip N. Scottney-Turbill Philip Burrows Susan Swincer Wayne Robertson Nicholas Doncaster Benjamin Hannant Kym Smith Angela Parry Justin Brown

The appointment of these Authorised Officers may be revoked or varied by me at any time.

Dated 25 May 2009.

P. T. ALLAN, Rail Safety Regulator

RESIDENTIAL TENANCIES ACT 1995

Exemption

TAKE notice that I, the Honourable Gail Gago, Minister for Consumer Affairs in the State of South Australia, pursuant to section 118 (*a*) of the Residential Tenancies Act 1995, (the Act) hereby grant an exemption to Common Ground Adelaide Limited from the provisions of sections 52, 55 (2) and 74 of the Act in respect of the premises at 91 Franklin Street, Adelaide, being premises situated on the land comprised in certificate of title volume 6013, folio 629, being Lot 3, Primary Community Strata Plan 24370 and certificate of title volume 6013, folio 630 being Lot 4, Primary Community Plan 24370.

Dated 16 December 2008.

GAIL GAGO, Minister for Consumer Affairs

ROADS (OPENING AND CLOSING) ACT 1991: SECTION 24

NOTICE OF CONFIRMATION OF ROAD PROCESS ORDER

Road Closure-Glynburn Road, Hazelwood Park

BY Road Process Order made on 25 March 2009, the City of Burnside ordered that:

1. Portion of Glynburn Road situate north of Cooper Place adjoining allotments 21 and 22 in Deposited Plan 74461, more particularly delineated and lettered 'A' and 'B' (respectively) in Preliminary Plan No. 08/0069 be closed.

2. The whole of the land subject to closure lettered 'A' be transferred to John Robert Sabine and Mary Ann Sabine in accordance with agreement for transfer dated 6 August 2008 entered into between the City of Burnside and J. R. and M. A. Sabine.

3. The whole of the land subject to closure lettered 'B' be transferred to Sabine Holdings Pty Ltd in accordance with agreement for transfer dated 6 August 2008 entered into between the City of Burnside and Sabine Holdings Pty Ltd.

On 26 May 2009 that order was confirmed by the Minister for Infrastructure conditionally upon the deposit by the Registrar-General of Deposited Plan 81014 being the authority for the new boundaries.

Pursuant to section 24 (5) of the Roads (Opening and Closing) Act 1991, NOTICE of the order referred to above and its confirmation is hereby given.

Dated 4 June 2009.

P. M. KENTISH, Surveyor-General

SEWERAGE ACT 1929

Addition of Land to Mount Gambier Country Drainage Area PURSUANT to section 18 of the Sewerage Act 1929, the South Australian Water Corporation:

- (*a*) adds to the Mount Gambier Country Drainage Area all the land contained in:
 - (i) Deposited Plan 39445.
 - (ii) Filed Plan 193590.
 - (ii) Thea Than 199990.
 - (iii) Deposited Plan 79872.
- (iv) Deposited Plan 79900; and(b) declares that this notice will have effect from 1 July

2009. Dated 25 May 2009.

Signed for and on behalf of the South Australian Water Corporation by a person duly authorised so to do:

A. SCHIRRIPA, Manager Billing and Collection In the presence of:

N. MORALES, Manager Billing

SAWATER 09/01133 D1393

SEWERAGE ACT 1929

Addition of Land to Port Pirie Country Drainage Area

PURSUANT to section 18 of the *Sewerage Act 1929*, the South Australian Water Corporation:

- (a) adds to the Port Pirie Country Drainage Area all the land contained in Deposited Plan 79645; and
- (b) declares that this notice will have effect from 1 July 2009.

Dated 25 May 2009.

Signed for and on behalf of the South Australian Water Corporation by a person duly authorised so to do:

A. SCHIRRIPA, Manager Billing and Collection

In the presence of:

N. MORALES, Manager Billing

SAWATER 08/12895 D1391

SEWERAGE ACT 1929

Addition of Land to Victor Harbor Country Drainage Area

PURSUANT to section 18 of the *Sewerage Act 1929*, the South Australian Water Corporation:

- (a) adds to the Victor Harbor Country Drainage Area all the land contained in:
 - (i) Deposited Plan 58731.
 - (ii) Filed Plan 104065.
 - (iii) Deposited Plan 79869.
 - (iv) Deposited Plan 75482.
 - (v) The portion of Greenhills Road, Victor Harbor abutting the allotments 201 and 202 in Deposited Plan 75482.
 - (vi) Filed Plan 165870.
 - (vii) Filed Plan 15871.
 - (viii) Filed Plan 15872; and

(b) declares that this notice has effect from 1 July 2009.

Signed for and on behalf of the South Australian Water Corporation by a person duly authorised so to do:

A. SCHIRRIPA, Manager Billing and Collection

In the presence of:

N. MORALES, Team Leader Billing

SAWATER 09/04737 D1403

SEWERAGE ACT 1929

Addition of Land to Adelaide Drainage Area

PURSUANT to section 18 of the *Sewerage Act 1929*, the South Australian Water Corporation:

- (*a*) adds to the Adelaide Drainage Area all the land contained in Deposited Plan 78175; and
- (b) declares that this notice has effect from the commencement of the financial year in which it is published in the *Gazette*.

Dated 26 May 2009.

Signed for and on behalf of the South Australian Water Corporation by a person duly authorised so to do:

A. SCHIRRIPA, Manager Billing and Collection

In the presence of:

N. MORALES, Team Leader Billing

SAWATER 09/04738 D1402

SEWERAGE ACT 1929

Addition of Land to Aldinga Drainage Area

PURSUANT to section 18 of the *Sewerage Act 1929*, the South Australian Water Corporation:

- (a) adds to the Aldinga Drainage Area all the land contained in:
 - (i) Deposited Plan 38725.
 - (ii) Allotment 2 in Deposited Plan 71576; and
- (b) declares that this notice has effect from 1 July 2009.

Signed for and on behalf of the South Australian Water Corporation by a person duly authorised so to do:

A. SCHIRRIPA, Manager Billing and Collection In the presence of:

the presence of.

N. MORALES, Team Leader Billing

SAWATER 09/04739 D1401

SEWERAGE ACT 1929

Addition of Land to Adelaide Drainage Area

PURSUANT to section 18 of the *Sewerage Act 1929*, the South Australian Water Corporation:

- (*a*) adds to the Adelaide Drainage Area all the land contained in Deposited Plan 77754; and
- (b) declares that this notice has effect from 1 July 2009.

Signed for and on behalf of the South Australian Water Corporation by a person duly authorised so to do:

A. SCHIRRIPA, Manager Billing and Collection In the presence of:

. . . .

N. MORALES, Team Leader Billing SAWATER 09/04724 D1397

SEWERAGE ACT 1929

Addition to Land to Stirling Country Drainage Area

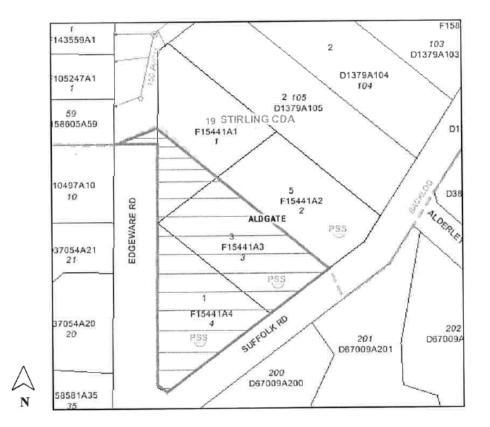
PURSUANT to section 18 of the Sewerage Act 1929, the South Australian Water Corporation:

- (a) adds to the Stirling Country Drainage Area the land shown on the plan in the Schedule; and
- (b) declares that this notice will have effect from 1 July 2009.

W1406 SA Water 09/04734 Mapsheet: 662703G

SCHEDULE

ALDGATE HUNDRED OF NOARLUNGA



NOT TO SCALE

BOUNDARY OF STIRLING COUNTRY DRAINAGE AREA PREVIOUSLY PROCLAIMED SHOWN AS DASHED LINE

LAND TO BE ADDED TO STIRLING COUNTRY DRAINAGE AREA SHOWN -

Dated 20 May 2009.

Signed for and on behalf of the South Australian Water Corporation by a person duly authorised so to do:

A. SCHIRRIPA, Manager Billing and Collections

In the presence of:

N. MORALES, Billing Manager

SA WATER 09/04734 W1406

NOTICE TO MARINERS

NO. 28 OF 2009

South Australia—Port Adelaide—Repairs to Birkenhead Bridge

MARINERS are advised that river traffic using the Birkenhead bridge will experience delays on the following dates due to maintenance works of the bascule machinery spaces:

Tuesday, 2 June 2009 to Friday, 5 June 2009—Times: 8 a.m. to 4 p.m.

Location: Northern and Southern Towers.

Only emergency bridge openings will be allowed while maintenance works are being undertaken. Delays will be experienced while the work crew make the bridge operational and vacate the bridge worksite to allow for the bridge to open.

A minimum of 30 minutes warning prior to opening the bridge shall be provided.

This may need to be extended depending upon the status of the work being undertaken.

The marine closure may need to be extended depending on the speed of repairs.

Charts affected: Aus 137.

Adelaide, 29 May 2009.

PATRICK CONLON, Minister for Transport.

DTEI 2009/00683

WATERWORKS ACT 1932

Addition to Land to Myponga Water District

PURSUANT to section 6 of the *Waterworks Act 1932*, the South Australian Water Corporation:

- (a) adds to the Myponga Water District all the land contained in allotment piece 204 inclusive in Deposited Plan 72893; and
- (b) declares that this notice will have effect from 1 July 2008.

Dated 25 May 2009.

Signed for and on behalf of the South Australian Water Corporation by a person duly authorised so to do:

A. SCHIRRIPA, Manager Billing and Collection

In the presence of:

N. MORALES, Team Leader Billing

SA WATER 08/06436 W1386

WATERWORKS ACT 1932

Variation of Notice

PURSUANT to section 6 (2) of the Waterworks Act 1932, the South Australian Water Corporation varies the Water District of Clayton to now be known as the Clayton Bay Water District.

A. SCHIRRIPA, Manager Billing and Collection

In the presence of:

N. MORALES, Billing Manager

SAWATER 09/04132 D1409

WATERWORKS ACT 1932

Removal of Land from Tod River Country Lands Water District and Addition to Cummins Water District

PURSUANT to section 6 of the Waterworks Act 1932, the South Australian Water Corporation:

(a) Removes from the Tod River Country Lands Water District and adds to the Cummins Water District all the land contained in Deposited Plan 78784; and (b) declares that this notice will have effect from 1 July 2009.

Dated 26 May 2009.

Signed for and on behalf of the South Australian Water Corporation by a person duly authorised so to do:

A. SCHIRRIPA, Manager, Billing and Collection

In the presence of:

N. MORALES, Team Leader, Billing

SAWATER 09/04736 W1399

WATERWORKS ACT 1932

Addition of Land to Adelaide Water District

PURSUANT to section 6 of the *Waterworks Act 1932*, the South Australian Water Corporation:

- (a) adds to the Adelaide Water District all the land contained in:
 - (i) allotment pieces 104 and 105 in Deposited Plan 53125;
 - (ii) section 133 in the Hundred of Macclesfield; and
- (b) declares that this notice will have effect from 1 July 2009.

Dated 25 May 2009.

Signed for and on behalf of the South Australian Water Corporation by a person duly authorised so to do:

A. SCHIRRIPA, Manager Billing and Collections

In the presence of:

N. MORALES, Team Leader Billing

SAWATER 09/04134 W1407

WATERWORKS ACT 1932

Removal of Land from Coonalpyn Downs Country Lands Water District and Addition to Tailem Bend Water District

PURSUANT to section 6 of the *Waterworks Act 1932*, the South Australian Water Corporation:

- (a) removes from the Coonalpyn Downs Country Lands Water District and adds to the Tailem Bend Water District all the land contained in:
 - (i) Deposited Plan 71144.
 - (ii) Community Plan 24083.
- (b) declares that this notice will have effect from 1 July 2009.

Dated 20 May 2009.

Signed for and on behalf of the South Australian Water Corporation by a person duly authorised so to do:

A. SCHIRRIPA, Manager Billing and Collections

In the presence of:

N. MORALES, Team Leader Billing

SAWATER 09/04131 W1404

WATERWORKS ACT 1932

Removal of Land from Beetaloo Country Lands Water District and Addition to the Port Pirie Water District

PURSUANT to section 6 of the *Waterworks Act 1932*, the South Australian Water Corporation:

- (a) removes from the Beetaloo Country Lands Water District and adds to the Port Pirie Water District all the land contained in Deposited Plan 79645; and
- (b) declares that this notice will have effect from 1 July 2009.

Dated 25 May 2009.

Signed for and on behalf of the South Australian Water Corporation by a person duly authorised so to do:

A. SCHIRRIPA, Manager Billing and Collections

In the presence of:

N. MORALES, Billing Manager

SAWATER 08/12892 W1390

WATERWORKS ACT 1932

Addition of Land to Port Augusta Water District

PURSUANT to section 6 of the *Waterworks Act 1932*, the South Australian Water Corporation:

- (a) adds to the Port Augusta Water District all the land contained in section 259 in the Hundred of Copley; and
- (b) declares that this notice has effect from 1 July 2009.

Dated 25 May 2009.

Signed for and on behalf of the South Australian Water Corporation by a person duly authorised so to do:

A. SCHIRRIPA, Manager Billing and Collections

In the presence of:

N. MORALES, Billing Manager

SAWATER 08/12122 W1392

WATERWORKS ACT 1932

Removal of Land from Tod River Country Lands Water District and Addition to Tumby Bay Water District

PURSUANT to section 6 of the *Waterworks Act 1932*, the South Australian Water Corporation:

- (a) removes from the Tod River Country Lands Water District and adds to the Tumby Bay Water District all the land contained in:
 - (i) Deposited Plan 73120.
 - (ii) Deposited Plan 51946.
 - (iii) Deposited Plan 72829; and
- (b) declares that this notice will have effect from 1 July 2009.

Dated 25 May 2009.

Signed for and on behalf of the South Australian Water Corporation by a person duly authorised so to do:

A. SCHIRRIPA, Manager Billing and Collections

In the presence of:

N. MORALES, Team Leader Billing

SAWATER 09/04743 W1408

WATERWORKS ACT 1932

Removal of Land from Streaky Bay Country Lands Water District and Addition to Streaky Bay Township Water District

PURSUANT to section 6 of the *Waterworks Act 1932*, the South Australian Water Corporation:

(a) removes from the Streaky Bay Country Lands Water District and adds to the Streaky Bay Township Water District all the land contained in:

(i) Deposited Plan 79035.

- (ii) The portion of AB Smith Road Streaky Bay abutting allotment 1004 in Deposited Plan 79035; and
- (b) declares that this notice will have effect from 1 July 2009.

Dated 26 May 2009.

Signed for and on behalf of the South Australian Water Corporation by a person duly authorised so to do:

A. SCHIRRIPA, Manager Billing and Collections In the presence of:

N. MORALES, Team Leader Billing

SAWATER 09/04722 W1400

WATERWORKS ACT 1932

Removal of Land from Encounter Bay Country Lands Water District and Addition to Port Elliot Water District

PURSUANT to section 6 of the *Waterworks Act 1932*, the South Australian Water Corporation:

- (a) removes from the Encounter Bay Country Lands Water District and adds to the Port Elliot Water District all the land contained in section 87 in the Hundred of Goolwa; and
- (b) declares that this notice will have effect from 1 July 2009.

Dated 26 May 2009.

Signed for and on behalf of the South Australian Water Corporation by a person duly authorised so to do:

A. SCHIRRIPA, Manager Billing and Collections In the presence of:

N. MORALES, Team Leader Billing

SAWATER 09/04723 W1396

WATERWORKS ACT 1932

Addition of Land to Paringa Township Water District

PURSUANT to section 6 of the *Waterworks Act 1932*, the South Australian Water Corporation:

- (a) adds to the Paringa Township Water District all the land contained in Deposited Plan 22812; and
- (b) declares that this notice will have effect from 1 July 2009.

Dated 26 May 2009.

Signed for and on behalf of the South Australian Water Corporation by a person duly authorised so to do:

A. SCHIRRIPA, Manager Billing and Collections

In the presence of:

N. MORALES, Team Leader Billing

SAWATER 09/04725 W1398

WATERWORKS ACT 1932

Addition of Land to Paringa Township Water District

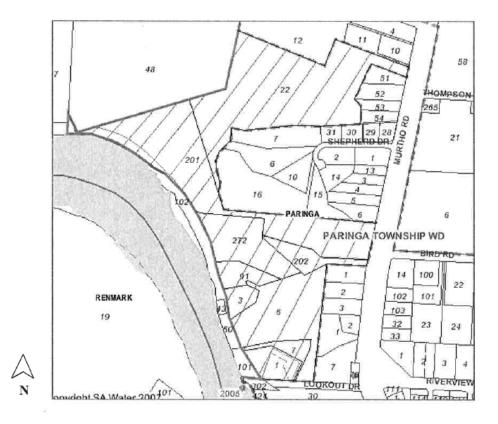
PURSUANT to section 6 of the Waterworks Act 1932, the South Australian Water Corporation:

- (a) adds to the Paringa Township Water District the land shown on the plan in the Schedule; and
- (b) declares that this notice will have effect from 1 July 2009.

W1411 SA Water 09/04730 Mapsheet: 702918E

SCHEDULE

PARINGA HUNDRED OF MURTHO



NOT TO SCALE

BOUNDARY OF PARINGA TOWNSHIP WATER DISTRICT PREVIOUSLY PROCLAIMED SHOWN AS DASHED LINE

LAND TO BE ADDED TO PARINGA TOWNSHIP WATER DISTRICT SHOWN AS -

- 7	-7	7	
1	1	1	Λ
1	1	1	/Ι

Dated 2 June 2009.

Signed for and on behalf of the South australian Water Corporation by a person duly authorised so to do:

A. SCHIRRIPA, Manager Billing and Collections

In the presence of:

N. MORALES, Billing Manager

SAWATER 09/04730 W1411

WATERWORKS ACT 1932

Addition of Land to Clayton Bay Water District

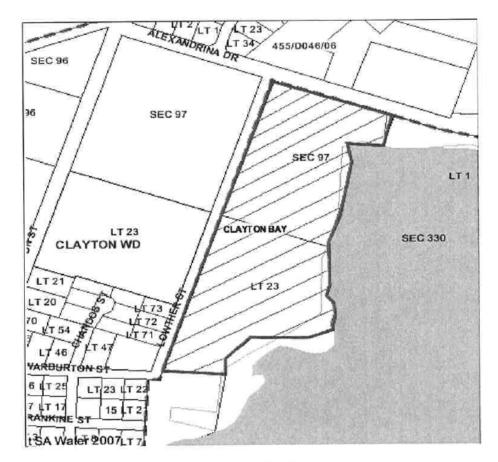
PURSUANT to section 6 of the Waterworks Act 1932, the South Australian Water Corporation:

- (a) adds to the Clayton Bay Water District sections 98, 100 and 192 in the Hundred of Alexandrina; and
- (b) declares that this notice will have effect from 1 July 2009.

W1395 SA Water 09/04119 Mapsheets: 662746R

SCHEDULE

CLAYTON



NOT TO SCALE

BOUNDARY OF CLAYTON WATER DISTRICT PREVIOUSLY PROCLAIMED

SHOWN AS DASHED LINES

LAND TO BE ADDED TO THE CLAYTON WATER DISTRICT SHOWN

Dated 25 May 2009.

Signed for and on behalf of the South Australian Water Corporation by a person duly authorised so to do:

A. SCHIRRIPA, Manager Billing and Collection

In the presence of:

N. MORALES, Billing Manager

SAWATER 09/04119 W1395

WATERWORKS ACT 1932

Addition of Land to Robe Water District

PURSUANT to section 6 of the Waterworks Act 1932, the South Australian Water Corporation:

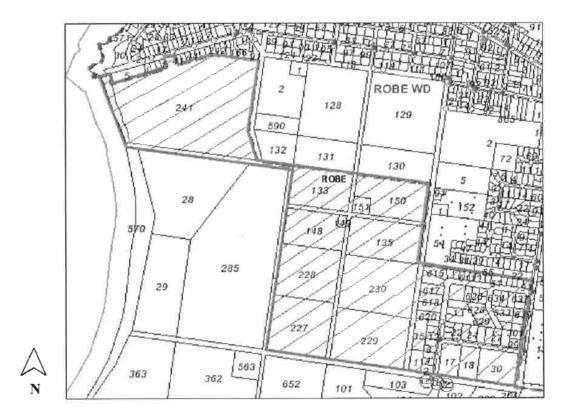
(a) adds to the Robe Water District the land shown on the plan in the Schedule; and

(b) declares that this notice will have effect from 1 July 2009.

W1405 SA Water 09/04742 Mapsheet: 682318F

SCHEDULE

ROBE HUNDRED OF WATERHOUSE



NOT TO SCALE

BOUNDARY OF ROBE WATER DISTRICT PREVIOUSLY PROCLAIMED SHOWN AS DASHED LINE

LAND TO BE ADDED TO PORT AUGUSTA WATER DISTRICT SHOWN -



Dated 20 May 2009. Signed for and on behalf of the South Australian Water Corporation by a person duly authorised so to do:

A. SCHIRRIPA, Manager Billing and Collection

In the presence of:

N. MORALES, Billing Manager

SAWATER 09/04742 W1405

WORKERS REHABILITATION AND COMPENSATION ACT 1986

IN exercise of the delegation provided under the Instrument of Delegation of the WorkCover Corporation of South Australia dated 31 March 2009 to the Chief Executive Officer, I, as delegate of the WORKCOVER CORPORATION OF SOUTH AUSTRALIA ('the Corporation') in accordance with those provisions of the **WORKERS REHABILITATION AND COMPENSATION ACT 1986** as amended ('the Act') identified in Item 1 of the Schedule hereto ('the Schedule') determine in the terms set out in Item 2 of the Schedule upon the grounds set out in Item 3 of the Schedule, if any, to come into effect on the date set out in Item 4 of the Schedule and determines further that notice of this determination shall be provided in the manner set out in Item 5 of the Schedule.

SCHEDULE

Item 1 Section Empowering Determination

Section 66

Item 2 Terms of Determination

2.1 Amendment to Levy Rates

That the Determinations of the Corporation as to the percentage of aggregate remuneration paid to an employer's workers payable as the levy made prior to the making of this Determination be and are hereby varied so that the percentage of aggregate remuneration paid to an employer's workers in each class of industry, referred to in Column No. 2 of the Appendix hereto, payable as the levy, shall be the corresponding percentage set out in Column No. 3 of the Appendix hereto plus 10% to allow for GST.

Item 3 Grounds of Determination

- 3.1 In respect of the levy applicable to the classes of industry that the percentages applicable take into account:
 - (a) the extent to which work carried on in a relevant class is likely to contribute to the cost of compensable disability; and
 - (b) the need to establish and maintain sufficient funds:
 - to satisfy the Corporation's future liabilities in respect of compensable disabilities attributable to traumas occurring from the date of commencement of this Determination until the 30th day of June 2010 from the levy raised from remuneration in that period; and
 - (ii) to make proper provision for administrative and other expenditure of the Corporation; and
 - (iii) to make up any insufficiency in the Compensation Fund resulting from previous liabilities or expenditures or from a reassessment of future liabilities.
- 3.2 That the percentages so determined in accordance with Section 66 (7) of the Act (not exceeding 7.5 per cent) are as follows:

1.90 per cent	3.40 per cent	4.90 per cent	6.40 per cent
2.00 per cent	3.50 per cent	5.00 per cent	6.50 per cent
2.10 per cent	3.60 per cent	5.10 per cent	6.60 per cent
2.20 per cent	3.70 per cent	5.20 per cent	6.70 per cent
2.30 per cent	3.80 per cent	5.30 per cent	6.80 per cent
2.40 per cent	3.90 per cent	5.40 per cent	6.90 per cent
2.50 per cent	4.00 per cent	5.50 per cent	7.00 per cent
2.60 per cent	4.10 per cent	5.60 per cent	7.10 per cent
2.70 per cent	4.20 per cent	5.70 per cent	7.20 per cent
2.80 per cent	4.30 per cent	5.80 per cent	7.30 per cent
2.90 per cent	4.40 per cent	5.90 per cent	7.40 per cent
3.00 per cent	4.50 per cent	6.00 per cent	7.50 per cent
3.10 per cent	4.60 per cent	6.10 per cent	
3.20 per cent	4.70 per cent	6.20 per cent	
3.30 per cent	4.80 per cent	6.30 per cent	
	2.00 per cent 2.10 per cent 2.20 per cent 2.30 per cent 2.40 per cent 2.50 per cent 2.50 per cent 2.60 per cent 2.70 per cent 2.80 per cent 2.90 per cent 3.00 per cent 3.10 per cent 3.20 per cent	2.00 per cent 3.50 per cent 2.10 per cent 3.60 per cent 2.20 per cent 3.60 per cent 2.20 per cent 3.70 per cent 2.30 per cent 3.80 per cent 2.40 per cent 3.90 per cent 2.50 per cent 4.00 per cent 2.60 per cent 4.10 per cent 2.60 per cent 4.20 per cent 2.60 per cent 4.30 per cent 2.70 per cent 4.20 per cent 2.80 per cent 4.30 per cent 2.90 per cent 4.40 per cent 3.00 per cent 4.50 per cent 3.10 per cent 4.60 per cent 3.20 per cent 4.70 per cent	2.00 per cent 3.50 per cent 5.00 per cent2.10 per cent 3.60 per cent 5.10 per cent2.20 per cent 3.60 per cent 5.10 per cent2.20 per cent 3.70 per cent 5.20 per cent2.30 per cent 3.80 per cent 5.30 per cent2.40 per cent 3.90 per cent 5.40 per cent2.50 per cent 4.00 per cent 5.50 per cent2.60 per cent 4.10 per cent 5.60 per cent2.70 per cent 4.20 per cent 5.70 per cent2.80 per cent 4.30 per cent 5.80 per cent2.90 per cent 4.40 per cent 5.90 per cent3.00 per cent 4.50 per cent 6.00 per cent 3.10 per cent 4.60 per cent 6.10 per cent 3.20 per cent 4.70 per cent 6.20 per cent

Item 4 Commencement Date of Determination

1st day of July 2009.

Item 5 Notice of Determination

That notice of this determination be published in the South Australian Government Gazette.

Confirmed as a true and correct record of the decision of the Corporation.

Dated 24 April 2009.

J. DAVISON, Board Delegate

Column	Column	Column	Column	Column C	Column
	2	3	1	2 3	
AWIC		Levy	SAWIC		levy
Code	Description	Rate	Code		Rate
Jumber	Description	per \$100	Number		ber \$100
luniou		p01 0100	11411001		
	AGRICULTURE, FORESTRY AND FIS				
	Poultry farming	6.00		Oil and fat manufacturing	5.80
13401	Grape growing	3.20	215101	Flour mill products manufacturing	7.00
12/01	(incl sun-drying)	5 10	21 2 2 3 1	(excl cornflour or rice flour)	
	Fruit growing	5.10	215201	Starch, gluten and starch sugars	7.50
	Vegetable growing	6.00		manufacturing (incl arrowroot and cornflour)	
	Grain growing Grain-sheep, grain-beef cattle farming	4.30 4.10	215301		4.60
	1.0	6.30	215501	manufacturing	4.00
		6.30		(incl rice flour, pasta, jelly crystals,	
	Beef cattle farming	7.10		custard powder)	
	Dairy cattle farming	6.90	216101	• •	7.50
	Pig farming	7.50		Cakes, pastries, pies, manufacturing	5.50
		7.50		Sugar manufacturing	7.50
	Cotton growing	7.50		Confectionery manufacturing	6.60
19501	Plant nurseries	4.60	217401	Seafood processing	5.10
19505	Cut flowers and flower seed growing	4.60	217501	Prepared animal and bird feed	5.90
	Agriculture nec	7.10		manufacturing	
	Shearing services	7.50		Food manufacturing nec	6.70
	Aerial agricultural services	5.20	218501	Soft drink, cordial and syrup	3.80
	Services to agriculture nec	5.40		manufacturing	
	Logging	7.50		Beer ale, stout or porter manufacturing	2.90
30401	Forestry and services to forestry	5.00	218701		2.90
	Rock lobster fishing	5.10	218801	Wine, brandy, fortifying spirits,	2.50
	Prawn fishing	5.20		fermented cider and wine vinegar	
	Ocean and coastal fishing nec Aquaculture	6.90	218001	manufacturing (incl blending)	2 50
	Hunting and trapping	4.80 6.00	218901	Alcoholic beverages manufacturing nec (incl blending)	2.50
44001	munting and trapping	0.00	219001		7.50
	MINING			Yarns and broadwoven fabrics	4.90
11101	Iron ore mining	5.10	254001	manufacturing	4.90
	5	3.10	234201	Wool scouring and top making	4.90
	Gold ore mining	4.90	201201	(incl fellmongering, scouring, carbonising,	1.50
	Mineral sand mining	5.20		carding, combing, manufacturing tops)	
12501	Nickel ore mining	5.20	234801	Narrow woven textiles manufacturing	4.80
	0	5.20		(30 cms or less in width) and elastic textiles	
	Metal ore mining nec	5.80		manufacturing	
	Black coal mining	5.20	234901		4.90
	Brown coal mining	5.20		printing, pleating or other finishing of thread	s,
	Oil and gas extraction	2.40		fabrics and other textiles)	
	Gravel and sand quarrying	5.40		Household textiles manufacturing	4.80
	Construction material mining nec	6.30		Textile floor covering manufacturing	4.20
	Salt production by evaporation, mining,	4.10	235301		4.80
	crushing, screening or washing Non-metallic minerals nec	4.70	235401	Canvas and associated products nec	5.20
	mining, quarrying, crushing or screening	4.70	235501	manufacturing Rope, cordage and twine manufacturing	4 40
	Petroleum exploration (own account)	6.00	235501	Textile products manufacturing nec	4.40
	Mineral exploration (own account)	3.90	235001		4.30 3.90
	Other mining services nec	3.10	245001	Footwear or footwear components	4.60
	Petroleum exploration services	3.90	270001	manufacturing	4.00
	Mineral exploration services	3.60	253101	Log sawmilling (incl softwood, wood	6.30
	•	-		chipping and chemically preserving timber)	0100
	MANUFACTURING		253201	Resawn and dressed timber manufacturing	7.50
	Meat processing (except livestock)	7.50		(incl kiln drying or seasoning)	
	Livestock processing	7.50	253301	Veneers and manufactured boards of	7.50
	Poultry processing	7.50		wood manufacturing (incl laminations of	
	Bacon, ham and smallgoods	7.50		timber with non-timber materials)	
	manufacturing		253501	Wooden structural component n.e.c	6.30
	Milk and cream processing	5.20		manufacturing (excl on-site fabrication	
12101				with installation)	
12101 12301	Dairy products manufacturing nec	4.20		,	
12101 12301 12401	Dairy products manufacturing nec Ice cream, frozen confections	4.20 4.40	253601	Wooden containers manufacturing	7.50
12101 12301 12401	Dairy products manufacturing nec Ice cream, frozen confections Manufacturing	4.40		Wooden containers manufacturing (incl pallets or staves)	
12101 12301 12401 13101	Dairy products manufacturing nec Ice cream, frozen confections		253601 253701 253801	Wooden containers manufacturing (incl pallets or staves)	7.50 7.50 7.50

Column 1	Column 2	Column	Column		Column
	2	3	1	2 3	
SAWIC		Levy	SAWIC		Levy
Code	Description	Rate	Code		Rate
Number		per \$100	Number		per \$100
53805	Selected wood products manufacturing	3.70	295701	Secondary recovery and alloying of	7.50
	Furniture manufacturing, reupholstery,	6.00	295701	non-ferrous metals nec from scrap	7.50
	french polishing, shop fitting manufacture and installation nec (excl sheet metal)			(incl tin solder, liquid soldering or welding flux manufacturing)	
254201	Mattresses, pillows, cushions	6.20	296101	8,	7.50
	manufacturing (excl rubber)		296201	Non-ferrous metal nec rolling, drawing,	7.50
263101	Pulp, paper or paperboard manufacturing	5.60	206201	extruding	7.50
263201 263401	Paper bags manufacturing (incl textile bags) Paperboard containers or sheeting	7.50 7.40	296301 314101	0 0 0	7.50 7.50
00401	manufacturing	7.40	514101	prefabricated steel buildings manufacturing)	7.50
263501	Paper product manufacturing nec	3.40	314201	Architectural aluminum product	4.90
264101		1.00		manufacturing	
264201	Printing and publishing	1.10		Structural metal product manufacturing nec	7.50
264301	Paper stationery manufacturing	3.50		Metal container manufacturing	7.50
	(excl commission printing)	2.20		Sheet metal furniture manufacturing	7.50
	Printing and bookbinding Services to printing	2.20 1.30		Sheet metal product manufacturing nec Cutlery and hand tool manufacturing nec	7.00 5.90
	Fertiliser manufacturing	4.50	310101	(excl wood, pneumatic or power tools)	5.90
	Industrial gas manufacturing	4.40	316201	Spring and wire product manufacturing	7.50
	Synthetic resins, rubber and plastic	7.50		Nut, bolt, screw and rivet manufacturing	4.40
	materials manufacturing			Metal coating and finishing	7.50
275501	Industrial chemicals manufacturing nec	3.50	316501	Non-ferrous pipe fitting manufacturing	7.50
276101	Explosives, fireworks and matches	4.60	316601	1	7.50
	manufacturing			(incl installation of factory assembled	
	Paint manufacturing	3.80	21/701	industrial or commercial boilers)	4.50
276301	Medicinal and pharmaceutical product manufacturing	3.30	316701	Metal blinds and awnings manufacturing (incl venetian blinds of any material)	4.50
276401	Pesticide manufacturing	4.50	316801	Fabricated metal products manufacturing ne	c 7.50
	Soap and other detergent manufacturing	2.60		Motor vehicle manufacturing	4.70
	Cosmetic and toiletry preparation	2.50		Motor vehicle body manufacturing	7.50
	manufacturing nec			Automotive electrical and instrument	6.10
	Ink manufacturing	2.40		manufacturing (excl batteries)	
	Chemical product manufacturing nec	4.40	323401		5.70
	Petroleum refining	2.10	224101	nec (excl motor vehicle engine reconditionin	
278001	Petroleum and coal product manufacturing nec	2.90	324101	Ship building Submarine building, converting, refitting	7.50 2.70
285001	Glass and glass products manufacturing	4.30	524105	or repairing	2.70
	Clay brick manufacturing	7.40	324201		5.70
	Refractory product and industrial ceramic manufacturing	7.50	324301	Railway equipment manufacturing or repairing	7.20
86301	Ceramic tiles and pipes or other	4.70		Aircraft manufacturing	2.60
	ceramic construction goods manufacturing			Transport equipment manufacturing nec	5.60
286401	(excl vitreous china or porcelain) Ceramic goods nec manufacturing	5.40	534101	Photographic equipment or supplies and optical instruments or equipment	2.40
	Cement manufacturing	5.40 4.70		manufacturing	
	Concrete slurry manufacturing	6.30	334201		1.50
	Concrete products manufacturing nec	7.50	334301	Professional and scientific equipment	2.40
288101	Plaster products and expanded minerals manufacturing	7.00	334305	manufacturing nec	2.60
	Stone products manufacturing (incl installation of headstones)	7.50	335101		1.60
	Glass wool and mineral wool products manufacturing	7.10	22.000	equipment manufacturing (incl records, tapes, compact discs and video tapes)	0.00
	Non-metallic mineral products manufacturing nec	7.50		Electronic equipment or parts manufacturing nec	0.90
	Basic iron and steel manufacturing Iron and steel casting and forging	7.50		Household appliance manufacturing	6.20
	Steel pipe and tube manufacturing	7.50 4.70		Water heating systems manufacturing Electric cable and wire manufacturing	6.00 6.00
	(excl cast or forged)	4.70		Battery manufacturing	6.50
	Silver, lead, zinc smelting, refining	5.40		Electrical equipment manufacturing nec	4.50
95401	Aluminium smelting recovery	5.40		General engineering with activities in	6.30
	Basic non-ferrous metal manufacturing nec	7.50		more than three industrial machinery and equipment manufacturing codes and less than twenty employees	

Column	Column	Column	Column		Column
	2	3	1	2	3
SAWIC		Levy	SAWIC		Levy
ode	Description	Rate	Code		Rate
umber	-	per \$100	Number		per \$10
36101	Agricultural machinery manufacturing	6.00		Fire or security systems services	3.20
	Construction or earthmoving machinery, equipment or attachments manufacturing	7.50	424906	Window or door replacement services	6.60
	Lifting and material handling equipment manufacturing	6.40	471001	WHOLESALE AND RETAIL TRADE General wholesaling dealing in combination	3.20
36401	Machine tool manufacturing	5.50	191000	of goods in three or more industry groups	
36501 36601	Pump and compressor manufacturing Commercial space heating and cooling	5.80 5.30	471002	General agents dealing in combination of goods in three or more industry groups	1.10
	equipment or parts manufacturing			- not physically handling any stock	
36701	Machine tool parts manufacturing	3.70	472701	Timber dealing	4.70
36801	Food processing machinery manufacturing	4.70	472702		1.00
36901	Industrial machinery and equipment	4.50	150000	- not physically handling any stock	
45101	manufacturing nec	5.00		Building supplies wholesaling nec	2.80
45101 45201	Leather tanning and fur dressing Leather and leather substitute product	5.90 4.20	472802	Building supplies agents nec - not physically handling any stock	2.00
15201	manufacturing nec	4.20	472805		7.50
46101	Rubber tyre manufacturing	7.50		(incl cutting, bevelling or coating flat glass)	7.50
46201	Rubber product manufacturing nec	7.50	473101	Farm machinery dealing (incl repairing)	2.80
47101	Flexible packaging and plastic coated	5.30	473102	Farm, agricultural, construction and	1.00
	and abrasive papers manufacturing			Earth moving machinery and parts agents	
47201	Rigid plastic sheeting manufacturing	5.30		- not physically handling any stock	
47301	Hard surface floor coverings	7.50	473105	Agricultural machinery wholesaling	3.10
47401	manufacturing nec Plastic products manufacturing nec	6.40	472106	(incl. repairing)	2 50
48101	Ophthalmic articles manufacturing	2.60	473106	Construction and earthmoving machinery equipment and parts wholesaling	3.50
10101	(incl grinding spectacle lenses)	2.00		(incl. repairing)	
48201	Jewellery and silverware manufacturing	1.80	473201	Motor vehicle new part wholesaling	2.70
48301	Brooms and brushes, coir mats and	7.50		Motor vehicle new part agents	0.90
	matting manufacturing			- not physically handling any stock	
48401	Signs and advertising displays	3.00		Professional equipment wholesaling	0.90
	manufacturing (incl sign or ticket writing)		473302	Professional equipment agents	1.00
48501	Sporting equipment manufacturing	4.90		 not physically handling any stock 	
18601	Writing and marking equipment manufacturing nec	1.50		Business machines wholesaling	1.00
48701	Selected manufacturing	2.90	475402	Business machines agents - not physically handling any stock	0.90
10/01	Selected manufacturing	2.90	473501	Electrical and electronic equipment	1.10
	ELECTRICITY, GAS AND WATER			wholesaling nec	
61001	Electricity supply	1.10	473502	Electrical and electronic equipment	0.80
52001	Gas supply	1.20		agents nec - not physically handling any stor	
70101	Water supply	1.80	473601	Machinery and equipment wholesaling n.e.c	
70201	(incl operating irrigation systems) Water and sewerage systems	6.10	473602	Machinery and equipment agents nec	0.90
,0201	mater and sewerage systems	0.10	473701	 not physically handling any stock Computer wholesaling 	0.40
	CONSTRUCTION			Computer agents	0.40
11101	House construction	3.30	475702	- not physically handling any stock	0.00
11201	Residential building construction nec	7.50	474101	Petroleum product wholesaling	1.80
11301	Non-residential building construction	3.40		Petroleum product agents	1.10
11302	Local Capital Works Program	7.50		- not physically handling any stock	
12101	Road and bridge construction (or	4.50		Metal wholesaling	5.70
12201	general repair)	4.20	474202	Metal agents	0.90
	Non-building construction nec Concreting services	4.20 7.50	474401	- not physically handling any stock	2.10
23201	Bricklaying services	7.50		Mineral and metal wholesaling nec Mineral and metal agents nec	3.10 1.00
3301	Roofing services	7.50	7/4402	- not physically handling any stock	1.00
3401	Tiling and carpeting services	5.40	474501	Chemical wholesaling nec	1.60
4101	Structural steel erection	7.50		Chemical agents nec	1.00
	Plumbing services	5.50		- not physically handling any stock	
	Electrical services	2.90		Wool selling, farm supply wholesaling	0.80
4401	Air conditioning and heating services	4.40	475102	Wool selling brokers and stock and	1.00
	(excl motor vehicle air conditioning)	7.50		station agents	
	Plastering and ceiling services	7.50		- not physically handling any stock	
	Corportry convices				
24601	Carpentry services	7.50		Wool buying and wholesaling	5.20
24601 24701	Carpentry services Painting and decorating services Site preparation services	7.50 6.60 5.90	475201 475202	Wool buying and wholesaling Wool buying and selling agents - not physically handling any stock	5.20 1.00

1	Column 2	Column 3	Column 1		Column 3
SAWIC		Levy	SAWIC		Levy
Code	Description	Rate	Code	Description	Rate
Number	, 	per \$100	Number		per \$100
			120200		
175302	Cereal grain agents - not physically handling any stock	0.80	479302	Toy and sporting good agents - not physically handling any stock	0.90
475401	Farm produce wholesaling nec	2.60	479401	Pulp, paper, paper products and books	2.00
	Farm produce agents nec	1.00		wholesaling	
	 not physically handling any stock 		479402		1.10
	Meat wholesaling Meat agents	6.00		agents	
/0102	- not physically handling any stock	1.00	479403	 not physically handling any stock Office and business equipment, 	1.40
76201	Poultry and smallgoods produce wholesaling	4.50	477405	stationery and supplies wholesaling	1.40
76202	Poultry, smallgood and dairy produce	1.00	479404		0.80
	agents			stationery and supplies agents	
76205	- not physically handling any stock	4.60	170501	- not physically handling any stock	1.00
	Dairy produce wholesaling Fish wholesaling	4.60 4.60	479501	Pharmaceutical and toiletry wholesaling Pharmaceutical and toiletry agents	1.00 1.20
	Fish agents	0.80	479302	- not physically handling any stock	1.20
	- not physically handling any stock		479601	Wholesaling nec	2.20
	Fruit and vegetable wholesaling	6.50	479602	Agents nec	1.00
76402	Fruit and vegetable agents	0.80		- not physically handling any stock	
76501	 not physically handling any stock Egg wholesaling 	5.50		Salvage and recycling (incl paper) Department stores	7.50
	Egg agents	1.00		General/variety stores	2.50 3.40
	- not physically handling any stock	1.00		Clothing or clothing accessories retailing	1.50
76601		3.00		(incl tailoring, dressmaking, repairing	
76602	Confectionery and soft drink agents	0.90		or altering)	
76701	- not physically handling any stock	2.80		Footwear retailing	1.30
	Liquor wholesaling Liquor agents	3.80 0.80	484601	Shoe repairing Fabric and other soft goods retailing	1.70 3.20
10102	- not physically handling any stock	0.00		Floor covering retailing	2.70
76801	Tobacco product wholesaling	2.30		Furniture retailing	3.40
76802		1.00		Domestic hardware and house ware retailing	
76001	- not physically handling any stock	4.20	485401	Watch and jewellery retailing	0.90
	Grocery wholesaling nec Grocery agents nec	4.30 1.00	485501	(incl repairing) Recorded music and musical instruments	0.50
10902	- not physically handling any stock	1.00	465501	retailing (incl repairing)	0.50
76905	Fruit juice vendors	1.30	485601	Domestic appliance retailing	1.70
	Clothing wholesaling	1.00	485605	Video hire and retailing	1.20
77102	Clothing agents	0.80		Household equipment repair services n.e.c	2.60
77201	 not physically handling any stock Footwear wholesaling 	1.00	486101	New motor vehicle dealing	2.40
	Footwear agents	1.00	486102	(passenger/light commercial) New motor vehicle parts or accessories	2.30
	- not physically handling any stock	1.00	400102	retailing nec	2.50
	Textile product wholesaling	1.20	486105	New commercial vehicle dealing	5.00
77402	Textile product agents	0.80		Automotive repair and services nec	4.00
70101	 not physically handling any stock Household appliance wholesaling 	2.10		Automotive electrical services	3.10
	Household appliance agents	2.10 1.00		Automotive radiator services Used motor vehicle dealing	3.70 3.30
70102	- not physically handling any stock	1.00		Automotive fuel retailing	3.50
78201	Household good wholesaling nec	1.60		Smash repairing (incl towing services)	4.40
78202	Household good agents	1.10		Motor trimming	4.40
70201	- not physically handling any stock	1.20		Motor cycle dealing	2.30
	Furniture wholesaling Furniture agents	1.30 1.10		Trailer and caravan dealing Marine equipment dealing	3.10
78302	- not physically handling any stock	1.10		Tyre retailing	3.10 5.10
78401	Floor covering wholesaling	1.90	487801	Bread vending	1.10
78402	Floor covering agents	0.80		Milk vending	3.20
	- not physically handling any stock		488101	Supermarket and grocery stores	2.60
	Photographic equipment wholesaling	1.10		Confectioners and tobacconists	2.00
79102	Photographic equipment agents - not physically handling any stock	1.00		Fresh meat and poultry retailing	4.80
	Jewellery, watches, precious stones or	1.40		Fruit and vegetable retailing Liquor retailing	2.60 2.40
79201	, marches, providuo atomos di				2.40
79201	silverware or parts wholesaling		488501	bread and cake retaining	
	silverware or parts wholesaling Jewellery, watches, precious stones or	1.00		Bread and cake retailing Fish and take away food retailing	2.40
79201 79202		1.00	488601		

Column 1	Column 2	Column 3	Column 1	Column 2	Column 3
SAWIC		Levy	SAWIC		Levy
Code	Description	Rate	Code	Description	Rate
Number	-	per \$100	Number	-	per \$10
489301		0.90	624001		0.60
	Toy and game retailing	0.90		Real estate agents	0.50
	Newspaper, book and stationery retailing	1.20	632201	Property operators and developers nec	1.70
	Antique and used good retailing	3.80	(22.40.1	(excl provision of accommodation service	
	Coin and stamp dealing Plant and flower retailing	0.80	633401		0.40
189701	0	3.10 1.50	633501 633601	, .	1.20 0.40
	Party hire	5.80		Legal services	0.40
		0.00	637201	•	0.40
	TRANSPORT AND STORAGE		638101		0.70
511101	Road freight transport	7.50	638105	Information storage, retrieval services	0.50
511401		5.70	638106	Computer maintenance services	0.60
	Long distance bus transport	5.80		Computer consultancy services	0.40
512201		5.10	638201		0.50
12201	(incl tramway)	5 (0	638301		0.40
512301	Taxi and other road passenger transport	5.60	638401		2.00
512305	Radio base operation (taxi-cab, taxi-truck and courier)	2.20	638501		1.20
520001		4.00		Pest control services Cleaning services	5.50 7.50
530801	•	5.70		Contract packing services nec	4.70
530901		5.70	638901		3.30
540601		2.80		Interior design	0.60
540701	Non-scheduled air and space transport	1.40	638906	Quantity surveying	0.50
550001	Transport nec (incl pipeline operation nec)	2.10	638907	Security and investigative services	6.30
571101		1.80	638908		1.90
571201	0	2.20	638910	Đ	3.20
571301		4.00	639001	Plant hire or leasing nec	6.30
572101	0	5.40			
572201 572301	Water transport terminals Shipping agents - handling goods	5.70	711201	PUBLIC ADMINISTRATION AND D	
572302	Shipping agents - not physically	2.00 0.50	711201	State government administration (excl locations engaged in	0.60
72302	handling any goods	0.50		identifiable industry activity)	
572401		2.80	711301		5.40
573001		1.60		(excl locations engaged in	5.10
574101	Travel agency services	0.50		identifiable industry activity)	
	Freight forwarding (except road)	3.20	712001	Justice	0.70
	Freight forwarding agents (except road) - not physically handling any goods	0.90	713001	Foreign government representation	0.70
	Customs agency services	1.50		COMMUNITY SERVICES	
	Services to transport nec	5.30	814101	Hospitals	4.60
	Grain storage Cold storage (including cool or	5.10	014201	(except psychiatric hospitals)	2.20
00201	controlled atmosphere)	7.50		Psychiatric hospitals Personal care services	3.20 7.50
580301	Storage nec	5.50		General practice medical services	0.50
				Specialist medical services	0.60
	COMMUNICATION			Pathology services	0.90
590001	Telecommunication services	1.00		Dental services	0.60
590002	Unofficial post office (80 percent	1.60	815301	Dental laboratories	0.70
	of revenue is from commission from Australia Post or Telecom)		815401	Optometry and optical dispensing (incl dispensing hearing aids)	0.50
				Ambulance services	5.50
	FINANCE, PROPERTY AND BUSINESS			Community health centres (medical)	2.40
14201	SERVICES Banks	0.50		Community health centres (paramedical)	5.50
	Building societies	0.50 0.50		Health services n.e.c Nursing (own account and agencies)	1.20 4.70
	Credit unions	0.50		Physiotherapy services	4.70
	Money market dealers	0.40		Chiropractic services	1.00
	Other financiers nec	0.40		Veterinary services	2.00
	Asset investor services	0.60		Preschool education	2.20
	Stock exchanges	0.60	823201	Primary education	1.20
	Services to finance and investment nec	0.40	823301		1.40
	Life insurance	0.40	823501		2.70
	Superannuation funds	0.60	824101	0	0.90
	Health insurance	0.70	824301	Technical and further education	2.10
23401	General insurance	0.70	824401	Education nec	1.50

Column	Column	Column	Column	Column	Column
l	2	3	1	2	3
SAWIC		Levy	SAWIC		Levy
Code	Description	Rate	Code	Description	Rate
Number		per \$100	Number		per \$100
	Libraries	1.60	913606	Performing arts venues	2.60
	Museums and art galleries	2.00	913701	Creative arts	0.50
830401	Residential care services n.e.c	5.20	913801	Services to the arts n.e.c	2.90
30501	Welfare and charitable services nec	3.90	914101	Parks and zoological gardens	4.10
30505	Child care services	3.40	914201	Lotteries	1.60
	Charities and community services	2.90	914301	Gambling services nec	1.30
30507	Sheltered workshop operation n.e.c	7.50	914305	Casinos	3.00
330601	Religious organisations	1.20	914401	Sport and recreation nec	2.40
346101	Scientific research	0.40	914402	Sport and recreation promotion and	1.00
46201	Meteorological services	0.40		development	
47101	Business and professional associations	1.00	914405	Horse related recreation and sport	7.50
347201	Labour associations	1.80	914406	Other recreation services	2.80
348101	Political parties	0.70	923101	Cafes and restaurants	3.40
48201	Community organisations nec for promotion	2.10	923201	Pubs, taverns and bars	3.50
	of community or sectional interests		923301	Accommodation	4.10
349101	Employment services - Category 1	7.50	923305	Caravan parks/camping grounds	3.20
349102	Employment services - Category 2	4.10	924101	Clubs (hospitality)	3.20
49103	Employment services - Category 3	1.00	934001		7.50
49105	Employment placement services	1.30		(incl nappy or linen hire)	
49106	Employment programs	3.00	934005	Dry cleaning services	4.90
349201	Police	4.20	934006	Carpet cleaning services	5.30
349301	Corrective centres	7.50		Hairdressing & beauty salons	1.90
49401	Fire brigade services	6.10	936101		1.40
49501	Waste disposal services	7.50	936201	Funeral directors	2.80
			936301	Crematoria and cemeteries	7.50
	RECREATIONAL, PERSONAL AND OT	HER	936401	Personal services	2.20
	SERVICES		936405	Pet care services	5.30
13101	Film and video production	1.20		(excl veterinary services)	
13201	Film and video distribution	0.70	936406	Domestic services on a contract or	7.50
13301	Motion picture exhibition	1.90		fee basis	
13401	Radio services	0.40	940001	Private households employing staff	4.80
13501	Television services	0.70		LASSIFIABLE	
13601	Music and theatre productions	4.00		Non-classifiable economic units	1.70
13605	Sound recording studios	0.50			

Note: "n.e.c" means not elsewhere classified

South Australia

Aquaculture (Zones—Lower Eyre Peninsula No 2) Amendment Notice 2009

under section 14(1)(a) of the Aquaculture Act 2001

Part 1—Preliminary

1—Short title

This notice may be cited as the Aquaculture (Zones—Lower Eyre Peninsula No 2) Amendment Notice 2009.

2—Commencement

This notice comes into operation on the day on which it is made.

3—Amendment provisions

In this notice, a provision under a heading referring to the amendment of a specified policy under the *Aquaculture Act 2001* amends the policy so specified.

Part 2—Amendment of Aquaculture (Zones—Lower Eyre Peninsula No 2) Policy 2007

4—Amendment of clause 7—Prescribed criteria

(1) Clause 7(1)(b)—delete "283" and substitute:

308

(2) Clause 7(1)(f)(i)—delete "1 850" and substitute: 1825

Made by the Minister

South Australia

Public Sector Management (Shared Services SA (12)) Proclamation 2009

under section 7 of the Public Sector Management Act 1995

1—Short title

This proclamation may be cited as the *Public Sector Management (Shared Services SA (12)) Proclamation 2009.*

2—Commencement

This proclamation will come into operation on 9 June 2009.

3—Transfer of employees to Department of Treasury and Finance (for Shared Services SA)

- (1) The employees referred to in Schedule 1 are transferred from the Department of Education and Children's Services to the Department of Treasury and Finance.
- (2) The employees referred to in Schedule 2 are transferred from the Department for Environment and Heritage to the Department of Treasury and Finance.
- (3) The employees referred to in Schedule 3 are transferred from the Department for Families and Communities to the Department of Treasury and Finance.
- (4) The employees referred to in Schedule 4 are transferred from the Department of the Premier and Cabinet to the Department of Treasury and Finance.
- (5) The employees referred to in Schedule 5 are transferred from the Department of Primary Industries and Resources to the Department of Treasury and Finance.
- (6) If an employee whose employment is subject to a contract under section 34 or 40 of the *Public Sector Management Act 1995* is transferred to the Department of Treasury and Finance under this clause, the provisions of the contract will continue to apply in relation to the employee's employment in the Department as if the contract had been entered into between the employee and the Chief Executive of the Department, subject to any necessary modifications or further agreement between the employee and the Chief Executive.

Schedule 1—Employees being transferred from Department of Education and Children's Services to Department of Treasury and Finance

Antonio DiStefano Rod Foran Bill Giagtzis Karen Hurst Kay Johnson Helen Kings Meredith Mead David Mikutta Karen Reinhardt

Schedule 2—Employees being transferred from Department for Environment and Heritage to Department of Treasury and Finance

Michelle Finch

Kevin Halligan

John Harrison

Stephen Janes

Geoff Kirby

Yew Nicholson

Stephen Walding

Josephine Weigl

Schedule 3—Employees being transferred from Department for Families and Communities to Department of Treasury and Finance

Harry Aslanidis Glenn Chapman Rocco Grillo Nick Kavvathas Phyllis Kourtidis Marie Krawczuk Zoe Li Timothy Materne Zayd Matti Elizabeth Moran Margaret Mudge Geoffrey Rowe Jason Warhurst

Schedule 4—Employees being transferred from Department of the Premier and Cabinet to Department of Treasury and Finance

Jonathan Adamou Benjamin Carroll Melanie Fazio Adam Fowler Michelle Fridd Ximena Fuentes John Humphries Sharmila Kelly Deborah Kotz Yen Ly Clara Morony Iolanda Pirotta Miranda White

Schedule 5—Employees being transferred from Department of Primary Industries and Resources to Department of Treasury and Finance

- Beng Keen Chan
- Wayne Dowling
- Anastasia Economides
- Gregory Gray
- Julie Howe
- Dmitri Khassinevitch
- Barbara Nunan
- Graham Snashall
- Christine Wauchope

Made by the Governor

with the advice and consent of the Executive Council on 4 June 2009

T&F09/032CS

South Australia

Tobacco Products Regulation (Exemption) Proclamation 2009

under section 71 of the Tobacco Products Regulation Act 1997

1—Short title

This proclamation may be cited as the *Tobacco Products Regulation (Exemption) Proclamation 2009.*

2—Commencement

This proclamation comes into operation on the day on which it is made.

3—Interpretation

In this proclamation—

Act means the Tobacco Products Regulation Act 1997;

prescribed production means the stage production of *Duel* produced by Note Productions and performed during the period ending 20 June 2009.

4—Application of proclamation

This proclamation applies to the following persons:

- (a) a person employed by, or in relation to, the prescribed production;
- (b) an occupier of the Adelaide Festival Centre;
- (c) an employer with responsibility for a workplace consisting of the Adelaide Festival Centre in relation to the prescribed production.

5—Exemption from section 46 of the Act

- (1) A person to whom this proclamation applies is exempt from the operation of section 46 of the Act in relation to smoking occurring in the course of a performance, or rehearsal, of the prescribed production.
- (2) An exemption under this clause is subject to the following conditions:
 - (a) smoking may only occur on a stage on which the prescribed production is being performed or rehearsed, or in a rehearsal room used in relation to the prescribed production;
 - (b) the area in which smoking may occur under the exemption must be well ventilated;
 - (c) a person may only smoke a tobacco product of a kind contemplated by paragraph (g) of the definition of *tobacco product* in section 4 of the Act.
- (3) If a person contravenes or fails to comply with a condition of an exemption specified in subclause (2), the exemption does not, while the contravention or non-compliance continues, operate in that person's favour.

Made by the Governor

with the advice and consent of the Executive Council on 4 June 2009

HEACS09/005CS

South Australia

Mental Health Variation Regulations 2009

under the Mental Health Act 1993

Contents

Part 1—Preliminary

- 1 Short title
- 2 Commencement
- 3 Variation provisions

Part 2—Variation of Mental Health Regulations 1995

4 Variation of regulation 14—Interpretation

Part 1—Preliminary

1—Short title

These regulations may be cited as the Mental Health Variation Regulations 2009.

2—Commencement

These regulations come into operation on the day on which they are made.

3—Variation provisions

In these regulations, a provision under a heading referring to the variation of specified regulations varies the regulations so specified.

Part 2—Variation of Mental Health Regulations 1995

4—Variation of regulation 14—Interpretation

(1) Regulation 14, definition of *corresponding law*—after paragraph (b) insert:

or

- (c) the Mental Health Act 1986 of Victoria;
- (2) Regulation 14, definition of *Ministerial agreement*—after paragraph (b) insert:

or

(c) the agreement entered into on 16 April 2009 between the Minister for Mental Health for the State of Victoria and the Minister for Mental Health and Substance Abuse for the State of South Australia providing for the administration of Part 5A of the *Mental Health Act 1986* of Victoria and these regulations;

Note—

As required by section 10AA(2) of the *Subordinate Legislation Act 1978*, the Minister has certified that, in the Minister's opinion, it is necessary or appropriate that these regulations come into operation as set out in these regulations.

Made by the Governor

with the advice and consent of the Executive Council on 4 June 2009

No 71 of 2009

HEACS05/067; HEACS09/004

South Australia

Dental Practice (General) Variation Regulations 2009

under the Dental Practice Act 2001

Contents

Part 1—Preliminary

- 1 Short title
- 2 Commencement
- 3 Variation provisions

Part 2—Variation of *Dental Practice (General) Regulations 2007*

- 4 Variation of regulation 3—Interpretation
- 5 Variation of regulation 7—Meaning of supervision
- 6 Variation of regulation 8—Authority conferred by registration as dental prosthetist (section 31(c) of Act)
- 7 Variation of regulation 10—Authority conferred by registration as dental therapist (section 31(f) of Act)

Part 1—Preliminary

1—Short title

These regulations may be cited as the *Dental Practice (General) Variation Regulations 2009.*

2—Commencement

These regulations will come into operation on 1 July 2009.

3—Variation provisions

In these regulations, a provision under a heading referring to the variation of specified regulations varies the regulations so specified.

Part 2—Variation of Dental Practice (General) Regulations 2007

4—Variation of regulation **3**—Interpretation

Regulation 3, definition of *child*—delete the definition

5—Variation of regulation 7—Meaning of supervision

(1) Regulation 7(1)—after "dental practitioner" first occurring insert:

(the *supervising practitioner*)

(2) Regulation 7(1)(a)—before "practitioner" insert:

supervising

(3) Regulation 7(1)(b)—before "practitioner's" insert:

supervising

(4) Regulation 7(1)(c)—before "practitioner" insert:

supervising

(5) Regulation 7(1)(d)—before "practitioner" insert:

supervising

- (6) Regulation 7(1)—delete paragraph (f) and substitute:
 - (f) the treatment is provided in accordance with a supervision agreement between the person and the supervising practitioner.
- (7) Regulation 7(2)—delete subregulation (2) and substitute:
 - (2) In this regulation—

supervision agreement means an agreement approved by the Board that specifies—

- (a) the dental treatment that a person may provide only if a dental practitioner whose registration authorises the provision of the treatment of the kind concerned is present on the premises where the treatment is being provided and is available—
 - (i) to advise or assist the person in the provision of the treatment; or
 - (ii) to intervene in the provision of the treatment,

as may be necessary in the circumstances of the case; and

(b) the dental treatment that a person may provide only if a dental practitioner whose registration authorises the provision of the treatment of the kind concerned is contactable by telephone, fax, email or other electronic means to provide advice or instruction to the person, if necessary, while the person is providing the treatment.

6—Variation of regulation 8—Authority conferred by registration as dental prosthetist (section 31(c) of Act)

Regulation 8(d)(i)-delete "but no implants"

7—Variation of regulation 10—Authority conferred by registration as dental therapist (section 31(f) of Act)

- (1) Regulation 10(1)—delete subregulation (1) and substitute:
 - (1) For the purposes of section 31(f) of the Act, registration on the register of dental therapists authorises—
 - (a) a dental therapist employed in the public sector or by a prescribed body in accordance with the conditions of the therapist's employment; or
 - (b) a dental therapist employed in the private sector (other than by a prescribed body) under the supervision of a registered dentist or registered specialist,

to provide-

- (c) dental treatment of a kind prescribed by subregulation (2) to any person; and
- (d) dental treatment consisting of the diagnosis of oral conditions and planning of dental treatment to a person under the age of 18 years.
- (2) Regulation 10(2)(b)—delete paragraph (b)

Note—

As required by section 10AA(2) of the *Subordinate Legislation Act 1978*, the Minister has certified that, in the Minister's opinion, it is necessary or appropriate that these regulations come into operation as set out in these regulations.

Made by the Governor

with the advice and consent of the Executive Council on 4 June 2009

No 72 of 2009

HEACS/08/309

FAXING COPY?

IF you fax copy to **Government Publishing SA** for inclusion in the *Government Gazette*, there is **no need** to send a Confirmation Copy to us as well.

This creates confusion and may well result in your notice being printed **twice.**

Please use the following fax number:

Fax transmission:	(08) 8207 1040
Phone Inquiries:	(08) 8207 1045

Please include a contact person, phone number and order number so that we can phone back with any queries we may have regarding the fax copy.

NOTE: Closing time for lodging new copy (fax, hard copy or email) is 4 p.m. on Tuesday preceding the day of publication.

Government Gazette notices can be E-mailed.

The address is:

governmentgazette@dpc.sa.gov.au

Documents should be sent as attachments in Word format.

When sending a document via E-mail, please confirm your transmission with a faxed copy of your document, including the date the notice is to be published.

Fax transmission:	(08) 8207 1040
Enquiries:	(08) 8207 1045

NOTE: Closing time for lodging new copy (fax, hard copy or email) is 4 p.m. on Tuesday preceding the day of publication.

CITY OF BURNSIDE

Declaration of a Public Road

Erratum

IN THE *South Australian Government Gazette*, dated 19 March 2009, page 1064, being a Declaration of a Public Road, pursuant to section 210 of the Local Government Act 1999, *should* read pursuant to section 208 of the Local Government Act 1999.

N. JACOBS, Chief Executive Officer

RURAL CITY OF MURRAY BRIDGE

ROADS (OPENING AND CLOSING) ACT 1991

Road Opening and Closing— Gazzola Road and Jervois Road, Jervois

NOTICE is herby given, pursuant to section 10 of the Roads (Opening and Closing) Act 1991, that the Rural City of Murray Bridge proposes to make a Road Process Order to:

- (i) Open as road portion of Section 836, Hundred of Brinkley, as delineated and numbered '1' on Preliminary Plan No. 09/0040, forming a realignment of Gazzola Road.
- (ii) Close portion of Gazzola Road west of Francis Street and merge with adjoining Section 837, Hundred of Brinkley, as delineated and lettered 'B' on Preliminary Plan No. 09/0040.
- (iii) Close portion of Jervois Road north of Francis Street and merge with adjoining Section 836, Hundred of Brinkley, in exchange for land taken for new road '1' (above), as delineated and lettered 'C' on Preliminary Plan No. 09/0040.

A copy of the plan and a statement of persons affected are available for public inspection at the Local Government Centre, 2 Seventh Street, Murray Bridge, S.A. 5253 and the Adelaide Office of the Surveyor-General, 101 Grenfell Street, Adelaide, during normal office hours.

Any application for easement or objection must contain the full name and address of the person making the submission together with the details of the submission and must be fully supported by reasons.

The application for easement or objection must be made in writing to the Council, P.O. Box 421, Murray Bridge, S.A. 5253 within 28 days of this notice and a copy must be forwarded to the Surveyor-General, G.P.O. Box 1354, Adelaide, S.A. 5001. Where a submission is made, the Council will give notification of a meeting at which the matter will be considered.

Dated 4 June 2009.

K. MILLER, Acting Chief Executive Officer

PORT AUGUSTA CITY COUNCIL

DEVELOPMENT ACT 1993

Port Augusta Urban Growth and Regional Town Centre DPAS Public Consultation

NOTICE is hereby given that the Port Augusta City Council, pursuant to sections 24 and 25 of the Development Act 1993, has prepared two Development Plan Amendment Reports (DPA) to amend its Development Plan.

The Urban Growth DPA will change the Development Plan by proposing:

- A significant expansion of residentially zoned land around Stirling North.
- A modest expansion of residential land to the west of Addison Road in Port Augusta West.
- The identification of two sites for 'bulky goods' retail development along National Highway One.
- The introduction of a Deferred Urban Zone to the south of the Davenport Aboriginal Community.
- The introduction of a Commercial Zone along parts of Stirling Road and National Highway One.
- The introduction of buffers between residential development and arterial roads, industrial development and high voltage electricity lines.

The Regional Town Centre DPA will change the Development Plan by proposing:

- The introduction of the recommendations from the May 2003 Urban Design Framework and CBD Traffic Study.
- The replacement of the current District Centre Zone with a Regional Town Centre Zone which better reflects the strong population growth anticipated for Port Augusta.
- The introduction of Desired Character statements for all zones together with a review of the appropriateness of zone policies and boundaries, particularly those relating to the Town Centre.

The DPA reports will be on public consultation from 3 June 2009 until 3 August 2009.

Copies of the DPA reports are available during normal office hours at the Civic Centre, 4 Mackay Street, Port Augusta. Alternatively the DPA reports can be viewed on the Council's Website at <u>www.portaugusta.sa.gov.au/goto/consultation</u>.

Written submissions regarding the DPA's should be submitted no later than 5 p.m. on 3 August 2009. All submissions should be addressed to Greg Perkin, City Manager and should clearly indicate whether you wish to be heard in support of your submission at the public meeting.

Copies of all submissions will be available for inspection at the Civic Centre, 4 Mackay Street, Port Augusta from 4 June 2009 until the conclusion of the public meeting.

A public meeting will be held on Wednesday, 12 August at 6 p.m. at the Council Chambers, 4 Mackay Street, Port Augusta at which time interested persons may be heard in relation to the DPA's and the submissions. The public meeting will not be held if no submissions are received or if no submission makes a request to be heard.

If you would like further information about the DPA's, contact Lee Heron, Council's Director, City and Cultural Services, on 8641 9115 or <u>lheron@portaugusta.sa.gov.au</u>.

G. PERKIN, City Manager

PORT AUGUSTA CITY COUNCIL

PUBLIC CONSULTATION

Periodical Review of Elector Representation

NOTICE is hereby given that the Port Augusta City Council has undertaken a review to determine whether alterations are required in respect to elector representation, including ward boundaries and the composition of Council.

As an outcome of this review Council proposes to retain the office of Mayor (elected by the whole of the community) as its principal member, not divide the City into Wards and comprise of nine area councillors.

Representation Review Report

Council has prepared a report which details the review process, public consultation undertaken and the proposal Council considers should be carried into effect. A copy of this report is available from the Council Offices and Public Library, 4 Mackay Street, Port Augusta and at Council's website at:

www.portaugusta.sa.gov.au/goto/consultation or

by contacting Lee Heron, Director, City and Cultural Services on 8641 9100.

Written Submissions

Written submissions are invited from interested persons and should be directed to Greg Perkin, City Manager, Port Augusta City Council, P.O. Box 1704, Port Augusta, S.A. 5700, or via facsimile on 86410357, or email to <u>admin@portaugusta.sa.gov.au</u> by close of business on Tuesday, 30 June 2009.

Any person(s) making a written submission will be given the opportunity to appear before a meeting of Council or Council Committee to be heard in support of their submission.

Please note that details of submissions will be included in a report within Council's public agenda and copies of all submissions will be provided to Elected Members for perusal.

G. PERKIN, City Manager

[4 June 2009

CITY OF SALISBURY

Road Name Change

NOTICE is hereby given, pursuant to section 219 of the Local Government Act 1999, the City of Salisbury at its meeting held on 25 May 2009, resolved the following:

• Deposited Plan 43373 dated 29 June 2005, be amended to show portion of Levels Road, Mawson Lakes as Mary Street and Dan Street and the necessary statutory notifications take place.

S. HAINS, City Manager

CORPORATION OF THE TOWN OF WALKERVILLE

PUBLIC CONSULTATION

Periodical Review of Elector Representation

NOTICE is hereby given that the Council has undertaken a review to determine whether alterations are required in respect to elector representation, including ward boundaries and the composition of Council.

As an outcome of this review Council proposes to:

1. Remove its ward structure and reduce the composition of Councillors from nine to eight.

2. Retain the office of Mayor.

Report

Council has prepared a report which details the review process, public consultation undertaken and the proposal Council considers should be carried into effect. A copy of this report is available from the Council Offices and Library, 66 Walkerville Terrace, Gilberton and at Council's website at <u>www.walkerville.sa.gov.au</u> or contacting Deb Bria on 8344 7711.

Written Submissions

Written submissions are invited from interested persons and should be directed to the Chief Executive Officer, P.O. Box 55, Walkerville, S.A. 5081, fax. (08) 8269 7820 or email:

walkervl@walkerville.sa.gov.au

by close of business on Thursday, 25 June 2009.

Any person(s) making a written submission will be given the opportunity to appear before a meeting of Council or Council Committee to be heard in support of their submission.

K. MAGRO, Chief Executive Officer

DISTRICT COUNCIL OF ELLISTON

Road Naming and Street Numbering System

NOTICE is hereby given that Council at its meeting held on 18 May 2009 resolved, pursuant to section 219 of the Local Government Act 1999, to name two un-named roads in Venus Bay township, Weyland Drive and Ocean View Road, as designated below. Council also resolved to adopt a new Street Numbering System for Venus Bay, pursuant to section 220 of the Local Government Act 1999, a copy of which is available from the Council Office, 29 Beach Terrace, Elliston.



R. GREGOR, Chief Executive Officer

NARACOORTE LUCINDALE COUNCIL

PUBLIC CONSULTATION

Periodical Review of Elector Representation

NOTICE is hereby given that pursuant to the provisions of section 12 (9) of the Local Government Act 1999, the Council has undertaken a review to determine whether alterations are required in respect to elector representation, including ward boundaries and the composition of Council.

As an outcome of this review Council proposes to:

- retain a Mayor elected at-large as its principal member;
- not introduce a ward structure;
- retain a body of ten members elected for the whole Council area.

Report

A report detailing the review process, public consultation undertaken and the proposal Council considers could be carried into effect is available from Council's Principal Office, DeGaris Place, Naracoorte during office hours, the Council website: <u>www.naracoortelucindale.sa.gov.au</u> or contact Andrew Evans by telephone on (08) 8760 1100.

Written Submissions

Written submissions are invited from interested perons from 5 June 2009 and should be directed to:

Representation Review,

Chief Executive Officer,

Naracoorte Lucindale Council, P.O. Box 555,

Naracoorte, S.A. 5271

or email <u>council@nlc.sa.gov.au</u>, to be received by close of business on 10 July 2009.

Any person(s) making a written submission will be given the opportunity to appear before a meeting of Council or Council Committee to be heard in support of their submission.

A. EVANS, Chief Executive Officer

PORT PIRIE REGIONAL COUNCIL

ROADS (OPENING AND CLOSING) ACT 1991

Road Closing—Redhill/Merriton

NOTICE is hereby given, pursuant to section 10 of the Roads (Opening and Closing) Act 1991, that the Port Pirie Regional Council proposes to make a Road Process Order to close:

1. The whole of the public road adjoining National Highway One and the southern boundaries of Allotment 8 in Deposited Plan 21134, Sections 848 and 849, Hundred of Crystal Brook and Allotment 226 in Filed Plan 188358, more particularly delineated and lettered 'A' and 'B' in Preliminary Plan No. 09/0037.

2. The whole of the public roads adjoining National Highway One and the southern boundaries of Allotment 1019 in Deposited Plan 47116 and Allotment 1002 in Deposited Plan 46313, more particularly delineated and lettered 'C' and 'D' in Preliminary Plan No. 09/0037.

3. The whole of the public roads adjoining National Highway One and the southern boundaries of Allotments 1006 and 1008 in Deposited Plan 46313 and Sections 816 and 848, Hundred of Redhill, more particularly delineated and lettered 'E' and 'F' in Preliminary Plan No. 09/0037.

Closed roads 'A', 'B', 'C', 'D', 'E' and 'F' to be transferred to Benjamin Max Mumford.

A copy of the plan and a statement of persons affected are available for public inspection at the offices of the Port Pirie Regional Council, 115 Ellen Street, Port Pirie and the Adelaide Office of the Surveyor-General during normal office hours.

Any application for easement or objection must set out the full name, address and details of the submission and must be fully supported by reasons. The application for easement or objection must be made in writing to the Port Pirie Regional Council, P.O. Box 45, Port Pirie, S.A. 5540 within 28 days of this notice and a copy must be forwarded to the Surveyor-General, G.P.O. Box 1354, Adelaide, S.A. 5001. Where a submission is made, the Council will give notification of a meeting at which the matter will be considered.

DR A. K. JOHNSON, Chief Executive Officer

IN the matter of the estates of the undermentioned deceased persons:

Coff, Elizabeth Florence, late of 28 Arura Road, Salisbury North, home duties who died on 20 January 2009.

Coombes, Edith Emily, late of 10 Airport Road, Cleve, retired catering officer, who died on 29 November 2008.

Crawford, George Parker, late of 67 Ascot Avenue, Vale Park, retired business proprietor, who died on 20 February 2009.

Crimes, Lucy Frances, late of 1 Myzantha Street, Lockleys, widow, who died on 22 March 2009.

Elliott, Ada Margaret, late of 2 Todd Place, West Lakes Shore, home duties, who died on 5 March 2009.

Hodges, Noel George, late of 63 Warren Avenue, Blair Athol, retired divisional officer, who died on 1 December 2008. Hughes, Mary Flora, late of 47 Glen Osmond Road, Eastwood,

of no occupation, who died on 8 December 2008. Lonsdale, Raymond Charles, late of 12A Coventry Drive,

Athelstone, retired council worker, who died on 29 December 2008.

Maguire, Roland Leslie, late of 7 Salisbury Highway, Salisbury,

retired wheelwright, who died on 30 November 2008. Mathews, Blanche Agnes Mary, late of 10 Cockburn Street, Port Pirie West, of no occupation, who died on 11 December 2008

Schebella, Rita Mary, late of 86 Oaklands Road, Glengowrie, widow, who died on 29 March 2009.

Smith, Avenel, late of 17 Andrea Avenue, Newton, home duties, who died on 3 February 2009.

Stirling, Robin Varain, late of 16 Gadd Avenue, Crystal Brook, retired plumber, who died on 25 February 2009

Wojtowicz, Jan, late of 11 Alfreda Street, Athol Park, retired carpenter and joiner, who died on 23 March 2009.

Woodards, Ellen Člare, late of 655-671 Burbridge Road, West Beach, retired bank officer, who died on 1 March 2009.

Notice is hereby given pursuant to the Trustee Act 1936, as amended, the Inheritance (Family Provision) Act 1972, and the Family Relationships Act 1975, that all creditors, beneficiaries, and other persons having claims against the said estates are required to send, in writing, to the Public Trustee, 25 Franklin Street, Adelaide, S.A. 5000, full particulars and proof of such claims, on or before 3 July 2009, otherwise they will be excluded from the distribution of the said estate; and notice is also hereby given that all persons who are indebted to the said estates are required to pay the amount of their debts to the Public Trustee or proceedings will be taken for the recovery thereof; and all persons having any property belonging to the said estates are forthwith to deliver the same to the Public Trustee.

Dated 4 June 2009.

M. I. BODYCOAT, Public Trustee

ATTENTION

CUSTOMERS requiring a proof of their notice for inclusion in the *Government Gazette*, please note that the onus is on you to inform **Government Publishing SA** of any subsequent corrections by **10 a.m. on Thursday**, which is our publication deadline.

For any corrections to your notice please phone 8207 1045 or Fax 8207 1040 **before** 10 a.m. on Thursday.

If we do not receive any communication by 10 a.m. on Thursday (day of publication) we will presume the notice is correct and will print it as it is.

Remember—the onus is on you to inform us of any corrections necessary to your notice.

NOTE: Closing time for lodging new copy (electronically, fax or hard copy) is 4 p.m. on Tuesday preceding the day of publication. Phone 8207 1045—Fax 8207 1040. Email: governmentgazette@dpc.sa.gov.au