

# Victoria Government Gazette

No. S 116 Wednesday 27 March 2019 By Authority of Victorian Government Printer

## Transport (Compliance and Miscellaneous) Act 1983

**CONDITIONS UNDER SECTION 220D** 

I, Paul Younis, Secretary to the Department of Transport, pursuant to section 220D(1) of the **Transport (Compliance and Miscellaneous) Act 1983**, hereby determine the conditions contained in the Victorian Fares and Ticketing Manual (effective 28 March 2019) to which entitlements to use the public transport services specified in that manual are to be subject (the March 2019 Conditions).

The March 2019 Conditions take effect from and including 28 March 2019 and replace the conditions determined under section 220D(1) of the **Transport (Compliance and Miscellaneous) Act 1983** contained in the Victorian Fares and Ticketing Manual (effective 1 January 2019), published in the Victoria Government Gazette No. S 588 dated Thursday 27 December 2018, which are revoked on the March 2019 Conditions taking effect.

Dated 26 March 2019

PAUL YOUNIS Secretary

## Transport (Compliance and Miscellaneous) Act 1983

## VICTORIAN FARES AND TICKETING MANUAL

(effective 28 March 2019)

#### **CHAPTER 1: LEGAL STATUS**

#### LEGAL STATUS AND APPLICATION

This manual sets out the conditions (the Conditions) that have been determined under section 220D(1) of the **Transport (Compliance and Miscellaneous) Act 1983**, except for:

- the contents of Chapters 1 to 15 and 17 and 18 that are in green text, which are for explanatory purposes and do not comprise conditions; and
- the contents of Chapter 16.

The Conditions take effect from and including 28 March 2019 and as in force from time to time, apply to the classes of tickets specified below and govern the entitlement to use the public transport services specified in the Conditions, in respect of which those tickets are issued.

In the immediately preceding paragraph, 'entitlement' means an entitlement that is able to be exercised on or after the commencement of the conditions in this manual, including an entitlement that existed, but had not been exercised, before the conditions were published in the Government Gazette.

The Conditions apply to the following classes of tickets:

- myki;
- V/Line tickets;
- Regional Bus Tickets;
- Travel Passes;
- Student Passes:
- Free Passes and authorities.

This manual, as amended from time to time, may be downloaded from ptv.vic.gov.au

# ROLE OF THE SECRETARY TO THE DEPARTMENT OF TRANSPORT AND PUBLIC TRANSPORT VICTORIA

The role of the Secretary to the Department of Transport is to determine and publish the Conditions and undertake enforcement-related functions.

Public Transport Victoria is a statutory authority whose role is to administer Victoria's train, tram and bus services and provide a single point of contact and information for customers on public transport services, fares, tickets and initiatives.

## **CHAPTER 2: TICKETING IN VICTORIA**

## TICKETING IN VICTORIA

#### Introduction

Ticketing in Victoria depends on which public transport service a customer uses:

- myki metropolitan trains, trams and buses, bus route number 684, V/Line commuter trains,
   V/Line Night Coach network services, V/Line parallel coach services and some regional town buses;
- V/Line tickets V/Line coach and long distance train services;
- Travel Passes metropolitan trains, trams and buses and some regional town buses;
- Regional Bus Tickets some regional town buses.

Concession eligibility is consistent across all public transport services.

## myki

myki is used to pay for travel on metropolitan trains, trams and buses, V/Line commuter trains and myki enabled regional buses. There are two types of myki available:

- myki Smartcard is a reusable plastic smartcard; and
- Mobile myki is a reusable digital card available through a software application.

For information about eligibility criteria for use of myki Smartcard and Mobile myki, please see conditions under the heading 'Use of tickets' later in this Chapter.

Both frequent and infrequent travellers can use myki. The best option for people who travel often is a myki Pass. This can be purchased for 7, or 28 to 365 consecutive days (some additional conditions apply to the purchase of myki Passes for Mobile myki – see Chapter 6). Customers who travel occasionally can use myki Money for one-off trips.

## Metropolitan

Metropolitan Melbourne consists of two zones. Within these zones, myki can be used to pay for travel on trains, buses or trams.

## Premium railway stations

Currently there are 83 Premium stations in metropolitan Melbourne that are staffed from first to last train, seven days a week. Premium stations have a customer service centre, where customers can obtain tickets, timetables, information and change for vending machines.

Most Premium Stations have customer facilities such as enclosed waiting areas and toilets.

## V/Line commuter trains

myki is valid for travel by train between metropolitan Melbourne and:

- Wendouree;
- Eaglehawk;
- Epsom;
- Seymour;
- Traralgon;
- Waurn Ponds.

## Regional bus

Many regional town buses use myki. More information about these services is detailed in Chapter 9.

## Combining myki and V/Line tickets

Customers with a myki Pass, who want to travel beyond their pass zone, but still within a myki zone, can use myki Money for the additional zones.

If customers travel beyond the myki zones boundary and have a myki Pass, a V/Line ticket will need to be purchased to cover the journey between the last station in a zone for which the myki Pass is valid and their destination.

Victoria Government Gazette

The combination of myki Money and a V/Line ticket cannot be used as there is no facility to touch on or touch off in the non-myki area.

## Non-myki - regional town bus

Some regional town bus services do not accept myki. Regional bus tickets must be purchased from the driver to have a valid ticket for travel on these services. Weekly and monthly tickets may also be purchased from the bus depot for some operators.

#### **FARES**

A customer who undertakes a journey in a passenger vehicle, or makes an entry to a compulsory ticket area, for which a fare is required, must pay at least the correct fare in accordance with the Conditions for the travel in a passenger vehicle that consists of or includes the journey or for the entry.

If a customer uses myki Money to pay the fare for the whole or part of a journey or for an entry to a compulsory ticket area, but does not touch off the myki in accordance with the conditions contained in Chapter 8, and a default fare referred to in Chapter 8 is charged, the default fare is deemed to be the correct fare for the journey or part or for the entry, subject to any applicable concession entitlements or daily caps.

## **COMPULSORY TICKET AREAS**

The correct fare for travel in a passenger vehicle in a zone or to, from or through a location, at a particular time is deemed to be the correct fare for an entry to a compulsory ticket area in that zone, or at that location, at that time.

If a ticket is valid for travel in a passenger vehicle in a zone or to, from or through a location, at a particular time, the ticket is valid for an entry to a compulsory ticket area in that zone, or at that location, at that time.

## VALIDITY OF TICKETS

#### mvki

A myki is valid for a journey in a passenger vehicle or an entry to a compulsory ticket area:

- (a) if the myki has been touched on and touched off in accordance with the conditions contained in Chapter 8; and
- (b) if the myki is being used for a journey in more than two zones, there is recorded on the myki a myki Pass, or a myki Money balance, or a combination of these, in accordance with the applicable conditions set out under the heading 'Minimum requirements for travel' in Chapter 8; and
- (c) if the myki is a concession ticket, it either itself constitutes, or is accompanied by, evidence of a current concession entitlement to rely on that ticket; and
- (d) if the myki is used in accordance with all other conditions for its use.

Despite subparagraph (a) of the immediately preceding paragraph, if a myki has been touched on but has not yet been touched off, and if the myki otherwise complies with the requirements of that paragraph, the myki is to be treated as valid for the relevant journey or entry until such time as the obligation to touch off the myki arises.

Despite the immediately preceding two paragraphs, a myki is not invalid for a journey in a passenger vehicle or an entry to a compulsory ticket area solely because the myki was not touched off in accordance with the conditions contained in Chapter 8 if:

- (a) the myki was touched on for that journey or entry in accordance with those conditions; and
- (b) after the myki was touched on, there was recorded on the myki either:
  - (i) a myki Pass or other product that authorised that journey or entry; or
  - (ii) a default fare at least equal to the correct fare for that journey or entry.

### **Travel Passes**

Travel Passes are valid for a journey in a passenger vehicle or an entry to a compulsory ticket area if:

- (a) the Travel Pass has been hole punched in accordance with the conditions contained in Chapter 12 under the heading 'Travel Passes'; and
- (b) in the case of a Day Travel Pass, the journey or entry is on the day the date of which has been hole punched on the Travel Pass; and
- (c) in the case of a 7 Day or a 30 Day Travel Pass, the journey or entry is on a day the date of which is within the applicable 7 day or 30 day period commencing on the date which has been hole punched on the Travel Pass; and
- (d) the Travel Pass is used in accordance with all other conditions for its use.

#### Other tickets

A ticket (other than a myki or a Travel Pass) is valid for a journey in a passenger vehicle or an entry to a compulsory ticket area if:

- (a) any fare for the journey or entry has been paid; and
- (b) the whole of the journey or the entry is authorised on the face of the ticket; and
- (c) in the case of a concession ticket, it either itself constitutes, or is accompanied by, evidence of a current concession entitlement to rely on that ticket; and
- (d) it is used in accordance with all other conditions for its use applicable in respect of that class of ticket.

## **USE OF TICKETS**

The conditions in the paragraphs under this heading set out who, subject to compliance with all other applicable conditions in this manual, is entitled to use a ticket for a journey or an entry to a compulsory ticket area. A ticket that is used for a journey or an entry to a compulsory ticket area in contravention of those conditions is invalid for that journey or entry.

## myki

If a myki Smartcard has been issued with a free travel pass loaded on it, only the person in respect of whom the myki was issued is entitled to use it for a journey or an entry to a compulsory ticket area. Free travel passes cannot be loaded onto a Mobile myki.

If a registered myki (other than a myki Smartcard issued with a free travel pass loaded on it) does not have a myki Pass loaded on it, only –

- (a) the person who is registered as the account holder in respect of the myki; and
- (b) any other person who has the consent of the person registered as the account holder in respect of the myki -

is entitled to use the myki for a journey or an entry to a compulsory ticket area.

If a registered myki (other than a myki Smartcard issued with a free travel pass loaded on it) does have a myki Pass loaded on it, only whichever of -

- (a) the person who is registered as the account holder in respect of the myki;
- (b) another person who has the consent of the person registered as the account holder in respect of the myki -

who first uses the myki for a journey or an entry to a compulsory ticket area so as to activate the pass is entitled to use the myki for that journey or entry to a compulsory ticket area and any subsequent journey or entry to a compulsory ticket area authorised by the myki while the myki Pass is loaded on it.

If a myki that is not registered has a myki Pass loaded on it, only the person who first uses the myki for a journey or an entry to a compulsory ticket area so as to activate the pass is entitled to use the myki for that journey or entry to a compulsory ticket area and any subsequent journey or entry to a compulsory ticket area authorised by the myki while the myki Pass is loaded on it.

If a myki that is not registered does not have a myki Pass loaded, any person lawfully in possession of the myki may use it for a journey or an entry to a compulsory ticket area.

A myki may be used by more than one person but must be used by only one such person for the whole of any journey and any related entries to a compulsory ticket area or for the whole of any other entry to a compulsory ticket area.

## Mobile myki

Mobile myki may only be used by a person who –

- (a) is 16 years of age or older; and
- (b) has an Australian-issued MasterCard or Visa credit or debit card available to them for payment that is able to be used with Google Pay; and
- (c) has a personal electronic device that complies with the hardware and software requirements listed on PTV's website.

The hardware and software requirements that apply to the use of Mobile myki may be subject to change from time to time. Customers can visit **ptv.vic.gov.au** for the most up-to-date hardware and software requirements.

#### **Travel Passes**

A Day, 7 Day or 30 Day Travel Pass may only be used by the person for whom it is issued.

#### Other tickets

Unless otherwise specified in another chapter in this manual, only the person who first uses a ticket (other than a myki or a Travel Pass) for a journey or an entry to a compulsory ticket area is entitled to use that ticket for that journey or entry and any subsequent journey or entry to a compulsory ticket area authorised by the ticket.

## Damaged tickets and concessions

A ticket is invalid if:

- (a) it has been altered, defaced or mutilated in any material particular; or
- (b) it becomes, or has been made, illegible in any material particular; or
- (c) information stored in an electronic chip in or on the ticket (or, in the case of Mobile myki, information contained in an imbedded computer microchip on the personal electronic device) has been altered or destroyed or made inaccessible in any material particular.

Evidence of a concession entitlement is invalid if the card or other document which constitutes that evidence (other than a ticket):

- (a) has been altered, defaced or mutilated in any material particular; or
- (b) becomes, or has been made, illegible in any material particular.

## V/LINE PICK UP AND SET DOWN RESTRICTIONS

A customer may only board a V/Line train at a metropolitan railway station if the V/Line train service ends at a railway station that is not a metropolitan railway station.

A customer may only alight from a V/Line train at a metropolitan railway station if the V/Line train service ends at a railway station that is a metropolitan railway station or with the permission of an authorised person.

If a customer boards, or alights from, a V/Line train at a metropolitan railway station in contravention of either of the two immediately preceding paragraphs, any ticket held by the customer is not, or ceases to be, valid for the customer's journey that consists of, or includes, the customer's travel in that V/Line train or for any entry to a compulsory ticket area associated with that journey.

In the three immediately preceding paragraphs, 'metropolitan railway station' means a railway station shown on the Melbourne Train Network Map in Chapter 9 (other than Ardeer, Caroline Springs, Deer Park, Rockbank, Melton, Sunbury and Pakenham railway stations).

For more information, please see V/Line time tables at vline.com.au

#### UNACCOMPANIED CHILDREN

Subject to special requirements for services operated by V/Line set out below, parents and guardians are responsible for the safety of children travelling alone on public transport services. Public transport staff cannot accept responsibility for unaccompanied children.

On V/Line services, children under 10 years old cannot travel alone. They must travel with a responsible person, except when travelling with other children to and from school. In circumstances where a child under 10 years of age is found travelling alone, V/Line staff or coach drivers will escort the child to the next staffed V/Line station and transfer them to station staff who will contact the police to have the child returned to their parent or guardian.

Children aged 10 to 15 years may travel alone on V/Line services but the sole responsibility for the safety of the child remains with the parent or guardian who has care of the child.

## **OWNERSHIP OF TICKETS**

A ticket (other than a Mobile myki) issued by or on behalf of an operator remains the property of the operator at all times. A ticket (other than a Mobile myki) issued by or on behalf of the Public Transport Ticketing Body or Public Transport Victoria is and remains the property of Public Transport Victoria.

#### DELAYED/DISRUPTED/REPLACED SERVICES

When replacement vehicles are provided, tickets are valid on the alternative services to the same extent as they applied on the original service.

#### OVERLAND SERVICES

Where V/Line tickets are accepted on the Overland train service, V/Line fares will apply, but the relevant operator's ticketing conditions will apply. Reservations are required.

## CONTRACT BETWEEN PASSENGERS AND OPERATORS

A ticket issued by or on behalf of one or more operators is evidence of a contract between the passenger who holds the ticket and each operator whose passenger services the passenger is entitled by the ticket to use.

## REFERENCES ON TICKETS

A reference on a ticket to 'Ticketing Conditions' or 'terms and conditions' is a reference to the Conditions.

#### LIABILITY OF OPERATORS

An operator whose passenger services are entitled to be used by a customer is not responsible to that customer for any loss, damage or delay caused by any failure by another operator in the provision of passenger services.

An operator shall not, in respect of any customer, be liable for any loss, damage or delay caused by or arising from an act of God or inevitable accident, riot, civil commotion, strike, lock-out, stoppage or restraint of labour, regardless of the cause and whether partial or general.

An operator may use any mode of transport to carry customers and may substitute the mode of transport used at any time, including during a journey.

An operator is not liable to a customer for:

- (a) any consequences arising from any variation in the time of arrival at or departure from any station or stop of any passenger vehicle; or
- (b) any loss or damage as a result of a cancellation of a passenger service or any variation of the time of arrival at or departure from any station or stop of any passenger vehicle.

An operator may cancel wholly or in part the scheduled passenger services shown in the operator's timetables or may vary the point at which passenger services will pick up and set down customers.

An operator does not guarantee the time of arrival or departure of its passenger services at the times published in its timetable.

A ticket which an operator is required to accept is subject to any alteration which the operator may make to any customer service to which that ticket relates during the currency of the ticket and the customer is not entitled to any allowance or compensation due to any change in the time of the service or any reduction in the service.

## NEW CONDITIONS FOR, AND ABOLITION OF, TICKET TYPES

If any conditions are published in accordance with section 220D of the **Transport (Compliance and Miscellaneous) Act 1983** which amend or replace these Conditions, any ticket specified in the Conditions that, immediately before the replacement conditions take effect –

- (a) has been issued but not used; or
- (b) has been used and is still able to be validly used

may be used or continue to be used (as relevant) after the replacement conditions take effect, subject to the replacement conditions.

If a class of ticket ceases to be a class of ticket in the replacement conditions, any ticket of that class ceases to be valid in any way for travel or entry to a compulsory ticket area when the replacement conditions take effect.

Any refund in relation to any unused travel to which the customer would otherwise be entitled must be applied for in writing to the relevant operator, enclosing the relevant ticket (other than in the case of a ticket that is a Mobile myki), no later than three months after the replacement conditions take effect or such longer period as Public Transport Victoria may specify in a notice published in the Government Gazette in relation to that class of ticket.

#### PRIVACY AND THE MYKI TICKETING SYSTEM

PTV understands and respects customers' right to privacy and is committed to privacy protection. The **Transport (Compliance and Miscellaneous) Act 1983**, the **Privacy and Data Protection Act 2014** and PTV's Privacy Policy regulate how we collect and handle personal information. For more information on terms and conditions and privacy, visit **ptv.vic.gov.au** or call **1800 800 007**.

## **CHAPTER 3: CONCESSIONS AND FREE TRAVEL**

#### **CONCESSION FARES**

Concession fares apply throughout Victoria on all public transport services.

Only a customer who is eligible for concession may use a concession ticket.

Children under 5 travel free on all public transport services in Victoria, but they must be accompanied by a responsible person.

The following customers are eligible to travel using a concession ticket:

- asylum seekers;
- Pensioner Concession Card holders with any Australian address;
- Victorian Carer Card holders;
- Children 18 years and under;
- eligible primary, secondary and tertiary students;
- Health Care Card holders with a Victorian address;
- Victorian and interstate Seniors Card holders;
- war veterans/war widow/ers.

Only certain concession categories are currently available as a Mobile myki, as specified later in this Chapter.

In the case of Pensioner Concession Cards and Health Care Cards, a customer will be taken to hold the relevant card if, instead of, or as well as, holding a physical card, they have access to an electronic representation of the card which is approved and provided by Centrelink (for example, a representation accessed via the Centrelink smartphone app). Where the customer has access to an electronic representation of a card of the relevant type which is currently valid and provided by Centrelink, it will be accepted as appropriate proof of concession entitlement if the customer accesses and displays that electronic representation on a mobile device.

Customers aged 17 years and over using a concession ticket must carry appropriate proof of concession entitlement.

The table on the following pages lists the concession categories, the benefits and the documentation required to be eligible for a concession fare. Forms are available online at **ptv.vic.gov.au**.

#### CONCESSION MYKI

Only a customer who is eligible for concession may use a Concession myki which must be encoded with a customer category that reflects the customer's eligibility. A Concession myki automatically calculates fares at the concession rate when customers touch on and off.

If a customer's entitlement to concession expires they will no longer be allowed to travel using a Concession myki and must obtain a Full Fare myki to travel. For this reason it is recommended that customers do not purchase a myki Pass with an expiry date beyond the expiry date of their concession entitlement.

Where a change in a customer's circumstance results in a requirement to carry a different myki card type (for example, a child changes to a Health Care Card holder, or a Health Care Card holder changes to a Victorian senior), the customer must obtain a new myki. A refund of any remaining balance on the old myki is available at no charge (see Chapter 13).

## **CONCESSION FOR MOBILE MYKI**

The following concession categories are currently available as a Mobile myki:

- Child (Code CH) customers aged 16-18 years only;
- Victorian Seniors Card holders (Code VS);
- General Concession (Code GC) Interstate Seniors Card and Interstate Pensioner Concession Card holders only.

For all other concession categories, Mobile myki is not currently available, and another type of concession ticket must be used.

#### CONCESSION CATEGORIES AND CODES

# Customer category (electronic myki code)

#### Benefits

## Eligibility criteria summary

## Asylum Seeker (Code A)



50 per cent of full fare

#### Customer must:

- hold a PTV ID printed with Code A;
- be aged 17 or over;
- hold or be applying for a bridging visa under the Migration Act 1958 (Cth);
- be receiving aid from a PTV recognised asylum seeker assistance provider;
- hold no other form of valid public transport concession entitlement.

## Pensioner Concession Card holder (Code PC)

50 per cent of full fare One Pensioner Free Travel Voucher annually to Victorian residents

First myki Smartcard free on application via the Free Weekend Travel form. Customer must hold a Pensioner Concession Card issued by Centrelink or the Department of Veterans Affairs.

Cards with interstate addresses are accepted.

This concession applies only to the concession cardholder and does not extend to any dependents named on the card.



Child (Code CH) 50 per cent of full fare

Interstate and international customers are eligible.

Children under 17 do not need proof of concession entitlement.

Customers must be aged 5–18 years inclusive. Child (Code CH) Mobile myki is only available to customers aged 16 to 18 years.

Customers aged 17 or 18 must carry proof of concession entitlement such as:

- Driver Licence,
- Learner Permit,
- Proof of Age card,
- Passport,
- Key Pass (issued by Australia Post),
- Health Care Card (with Victorian address),
- PTV School Student ID or,
- PTV Approved School Student ID.

Student identification cards issued by schools must be approved by PTV to be accepted as proof of entitlement to concession fares.

Children who wish to purchase a Victorian Student Pass must also carry a PTV School Student ID or PTV Approved School Student ID.

### Customer category Benefits Eligibility criteria summary (electronic myki code) Disability Support Pension 50 per cent of full fare Customer must: Carer Payment recipient Free weekend travel in hold a Pensioner Concession Card printed (Code DSP or CAR) one or two consecutive with Code DSP or CAR: zones - be aged less than 60 years; Two Victorian Free be a permanent Victorian resident. Off-peak Travel Vouchers This concession applies only to the concession per year. Apply via the cardholder and does not extend to any Free Weekend Travel dependents named on the card. form **Holders of Disability Support Pensioner** (Blind) Concession Cards should apply for a Vision Impaired (VI) free travel pass from PTV. 50 per cent of full fare Customer must hold a Victorian Carer Card plus Carer (Code CFS) one of: Free weekend travel in Victorian Seniors Card one or two consecutive zones PTV ID Two Victorian Free Off-Health Care Card (with a Victorian address) peak Travel Vouchers per Pensioner Concession Card year. (with a Victorian address). Carer Free weekend travel in Customer must hold a Victorian Carer Card (Code FFS) one or two consecutive zones Two Victorian Free Off-peak Travel Vouchers per year. Health Care Card holder 50 per cent of full fare Customer must hold a Centrelink Health Care (Code HC) Card with a Victorian address. The concession applies only to the concession cardholder and does not extend to any dependents named on the card. Confirmation of Concession Card Entitlement Vouchers can be used while a Health Care Card application is being processed.

Customer category (electronic myki code)	Benefits	Eligibility criteria summary		
Primary or Secondary School Student	50 per cent of full fare	Children under 17 do not need proof of concession entitlement.		
(Code S)		Customers aged 17 or 18 must carry proof of concession entitlement such as:		
		<ul><li>Driver Licence</li><li>Learner Permit</li></ul>		
		<ul> <li>Proof of Age Card</li> </ul>		
		- Passport		
		<ul> <li>Key Pass (issued by Australia post)</li> </ul>		
		<ul> <li>Health Care Card (with a Victorian address)</li> </ul>		
		<ul> <li>PTV School Student ID; or</li> </ul>		
		<ul> <li>PTV Approved School Student ID.</li> <li>To be eligible for a PTV School Student ID the customer must:</li> </ul>		
		<ul> <li>be a full-time primary or secondary school student residing in Victoria who attends a primary or secondary school in New South Wales or South Australia that is listed on the PTV website; or</li> </ul>		
			<ul> <li>be undertaking an approved full-time course (secondary students).</li> </ul>	
		Student identification cards issued by schools must be approved by PTV to be accepted as proof of entitlement to concession fares.		

Customer category (electronic myki code)	Benefits	Eligibility criteria summary		
Tertiary Student (Code T)	50 per cent of full fare First myki Smartcard free	Customer must hold a PTV Tertiary Student ID printed with Code T or T½. To be eligible for a PTV Tertiary ID (Code T or T½) the customer must:		
		<ul> <li>be full-time Victorian tertiary student who attends a college, TAFE or university listed in the Register of Approved Courses in Tertiary Institutions on the PTV website;</li> </ul>		
		<ul> <li>be undertaking an approved full time course that is delivered on campus;</li> </ul>		
		<ul> <li>be an Australian Citizen or a permanent resident of Australia or be an overseas exchange student, student with refugee status or student in receipt of an Australian Awards Scholarship.</li> </ul>		
		Except as described above, international students (including Special Category Visa holders) are not eligible for student concessions, however, may be eligible to purchase a discounted annual myki Pass from their tertiary institution – see Chapter 6.		
		Student identification cards issued by tertiary institutions are <b>not</b> accepted as entitlement to concession travel on public transport.		
		Students enrolled in courses of between 10 and 20 weeks can only obtain a half-yearly card (PTV Tertiary Student ID Code T½).		
		PTV Tertiary ID cards are <i>not</i> issued for courses of less than 10 weeks duration.		
Interstate Seniors (Code AS or GC)	50 per cent of full fare	Customer must hold an interstate Seniors Card.		
(code his or ge)		<ul> <li>international seniors are not eligible for concession.</li> </ul>		
		<ul> <li>holders of Commonwealth Seniors Health Care Cards are not eligible for concession.</li> </ul>		
Victorian Seniors	50 per cent of full fare	Customers must hold a Victorian Seniors Card.		
(Code VS)	Free weekend travel in one or two consecutive zones	SENIORS CARD		
	Two or four Victorian Free Off-peak Travel Vouchers annually	12347770 JANE CITIZEN		
	First myki Smartcard free when applying for Seniors Card. This free myki benefit only applies to a myki which is a myki Smartcard.	Seniors Business Cards do <i>not</i> entitle the holder to a Victorian Seniors myki card or to travel on concession fares.		

# Customer category (electronic myki code)

War Veterans/ War Widow/ers (Code V)



#### Benefits

50 per cent of full fare One Free Travel Voucher provided annually Free myki Smartcard

## Eligibility criteria summary

Customer must make an application and:

 hold a DVA Gold or White Card or previously be entitled to a DVA Victorian War Widow/er Transport Concession Card;





- have documentary evidence of their or their partner/spouse's overseas war/peacemaking service;
- not be entitled to any other type of concession card;
- be a permanent Victorian resident.

## PUBLIC TRANSPORT VICTORIA ID

## School students (Code S and CH)

To be eligible for a PTV School Student ID the customer must:

- be a full-time primary or secondary school student who attends a primary or secondary school in Victoria; or
- be a full-time primary or secondary school student residing in Victoria who attends a primary or secondary school in New South Wales or South Australia that is listed on the PTV website; or
- be undertaking an approved full-time course (secondary students).

All school students travelling with a Student Pass (see Chapter 6 and 11) must also carry a PTV School Student ID or PTV Approved School Student ID card.

School students under 17 do not need evidence of entitlement to use a concession ticket but may apply for a PTV School Student ID if desired.

Customers aged 17 or 18 (including interstate and international customers) are eligible for concession fares (Code CH or Code S) and must carry proof of concession entitlement such as a:

- Driver Licence.
- Learner Permit,
- Proof of Age card,
- Passport,
- Key Pass (issued by Australia Post),
- Health Care Card (with a Victorian address),
- PTV School Student ID; or
- PTV Approved School Student ID.

School student (Code S) Concession myki is not currently available as a Mobile myki.

Customers who are under 16 years of age cannot use a Mobile myki. Customers aged 16 to 18 years may use a Child (Code CH) Mobile myki but, if they are 17 to 18 years of age, must carry proof of concession entitlement as listed above.

Application forms for PTV School Student ID cards and Student Passes are available online at **ptv.vic.gov.au**, at PTV Hubs listed at the back of this manual or by calling the PTV call centre on **1800 800 007**.

Forms can be processed and Student Pass or PTV ID cards issued at most staffed railway stations, PTV Hubs or at regional bus operator offices where Student Passes are sold. A \$9 processing fee applies.

PTV Approved School Student ID cards contain the PTV logo. Schools wishing to have their ID cards approved by PTV, please contact ticketingservices@ptv.vic.gov.au

#### PTV School Student ID



## Tertiary students (Codes T and T½)

Eligible full-time Victorian undergraduate tertiary students may access concession fares using a Concession myki and must carry a PTV Tertiary ID card or Health Care Card.

When applying for a PTV Tertiary ID card, a \$9 processing fee applies. The fee for the student's first Concession myki Smartcard is waived.

If this myki is lost or stolen, a replacement myki must be purchased (unless the lost or stolen myki was registered- see Chapter 13 for more information about myki replacement processes).

Tertiary student (Codes T and T½) myki are not currently available as a Mobile myki.

Application forms are available online at **ptv.vic.gov.au**, at PTV Hubs or by calling the PTV call centre on **1800 800 007**.

Forms for PTV Tertiary Student ID card/s can be processed at most staffed railway stations and at PTV Hubs.

## PTV Tertiary Student ID Full Year



# PTV Tertiary Student ID Half Year



#### Asylum seekers (Code A)

Eligible asylum seekers may access concession fares using a concession myki and must carry a PTV Asylum Seeker ID.

Asylum seekers 16 years old and under can use a Child myki and no additional proof of concession entitlement is required.

Asylum seekers aged 17 and 18 can use a Child (Code CH) myki and must carry proof of concession entitlement identification as listed under 'School students' in this Chapter.

Asylum Seeker (Code A) myki are not available as a Mobile myki.

Application forms are available online at **ptv.vic.gov.au**, by calling the PTV call centre on **1800 800 007** and at PTV Hubs listed on the last page of this manual and may be available from asylum seeker assistance providers.

Application forms may be submitted by post to PO Box 4724, Melbourne 3001 or in person at the PTV Hub, 750 Collins Street, Docklands

## PTV Asylum Seeker ID



#### PTV APPROVED SCHOOL STUDENT ID

A PTV Approved School Student ID card is an ID card issued by a Victorian primary or secondary school that meets certain criteria set by PTV and is approved by PTV to be printed with the PTV logo.

Schools may contact PTV at **ticketingservices@ptv.vic.gov.au** to enquire about seeking PTV approval of their ID cards.

Student ID cards issued by schools must be approved by PTV to be accepted as proof of entitlement to concession travel.

#### Free Travel Passes

The Victorian Government provides Free Travel Passes to specific categories of public transport customers. These are described in the table below.

Unless otherwise indicated Free Travel Passes are loaded onto a myki Smartcard with a Full Fare card design and personalised with the customer's name and photograph. A personalised myki Smartcard with a Free Travel Pass may only be used for a journey, or an entry to a compulsory ticket area, by the person whose name and photograph appear on it.

Free Travel Passes cannot be loaded onto a Mobile myki.







On V/Line reserved services, seats for free travel pass holders and infants may be reserved free of charge.

Free travel categories (CODE)	Eligibility
Bus Driver Travel Pass (AB)	For eligibility criteria, contact PTV on (03) 9027 4930.
Redeployee Travel Pass (AE)	No new applications being accepted.
Access Travel Pass (ATP)	The customer must:
ACCESS TRAVEL PASS	<ul> <li>be able to travel independently on Victoria's public transport network; and</li> </ul>
0 00000 0000 0000 0 FIRSTNAME SURNAME RENEWAL: 05 MAR 2009	<ul> <li>be unable to use the ticketing system due to a permanent physical or cognitive disability; and</li> </ul>
For more information with proving govular or and 1800 800 0077  TRANSPORT TRANSPORT TO TRANSPORT	<ul> <li>have their application certified by an appropriate medical professional; and</li> </ul>
	<ul> <li>be a permanent Victorian resident.</li> </ul>
	Customers using an Access Travel Pass are not required to touch on and touch off but are encouraged to if able.
Charitable Organisations Travel Pass (CO)	No new applications being accepted.
Employee Travel Pass (AE)	For eligibility criteria, contact PTV on (03) 9027 4930.
	The Employee Travel Pass may be issued on a myki Smartcard with a grey card design.
First Class Pass (FC)	For eligibility criteria, contact PTV on (03) 9027 4930.
	Issued on a paper ticket.
Federal Parliamentarian Travel Pass (FP)	For eligibility criteria, contact PTV on (03) 9027 4930.
Governor's Travel Pass (GM)	For eligibility criteria, contact PTV on (03) 9027 4930.
Gold Pass Elite (GP)	No new applications being accepted.
Gold Pass Travel Card (GT)	No new applications being accepted.
Federal Police Travel Pass (RA)	For eligibility criteria, contact PTV on (03) 9027 4930.
Judge's Travel Pass (GE)	For eligibility criteria, contact PTV on (03) 9027 4930.
Red Book Travel Pass (RB)	No new applications being accepted.
Retired Employee Dependent Travel Pass (RD)	For eligibility criteria, contact PTV on (03) 9027 4930.
Retired Employee Travel Pass (RE)	For eligibility criteria, contact PTV on (03) 9027 4930.
State Parliamentarian Travel Pass (SP)	For eligibility criteria, contact PTV on (03) 9027 4930.
Scooter/Wheelchair Travel Pass (SW)	The customer must:  have a permanent and severe disability; and  depend on a scooter or wheelchair for mobility outside the home; and  have their disability certified by an appropriate medical professional; and
	<ul> <li>be a permanent Victorian resident.</li> <li>Customers using a Scooter/wheelchair Travel Pass are not required to touch on and touch off but are encouraged to if able.</li> </ul>

Free travel categories (CODE)	Eligibility		
Transit Police Travel Pass (TP)	For eligibility criteria, contact PTV on (03) 9027 4930.		
Travel Trainer Pass (TT)	The Travel Trainer Pass is issued to an organisation and is transferrable between employees or agents of that organisation. It is only valid for travel on a journey during which the employee or agent of the organisation is engaged in training a client of the organisation to use public transport.		
	The Travel Trainer Pass is issued on a myki Smartcard which includes the organisation's name.		
	The organisation must:		
	<ul> <li>be a registered not-for-profit organisation; and</li> </ul>		
	<ul> <li>have a primary focus of providing rehabilitation, education or employment programs for people with a disability; and</li> </ul>		
	<ul> <li>provide and deliver travel training to persons with a disability; and</li> </ul>		
	<ul> <li>service multiple clients.</li> </ul>		
EDA/TPI Ex-service Personnel Travel	The customer must:		
Pass (TV)	<ul> <li>hold a Department of Veterans' Affairs Gold Card embossed with 'EDA' or 'TPI', and</li> </ul>		
	<ul> <li>be a permanent Victorian resident.</li> </ul>		
Victorian Black Book Travel Pass (BB)	For eligibility criteria, contact PTV on (03) 9027 4930.		
Victoria Police Travel Authority	There is no myki for this free travel. Officers show their current Victoria Police Identification Authority to access free travel. This is also available to Protective Service Officers.		
	Example On V		
	Note, a green coloured Victorian Police identification is not valid for free travel.		
Vision Impaired Travel Pass (VI)	The customer must:		
TRAVEL PASS	<ul> <li>be assessed as permanently and legally blind by an ophthalmologist or optometrist; and</li> </ul>		
0 00000 0000 0000 0 FIRSTNAME SURNAME RENEWALL 05 MAR 2009	<ul> <li>be a permanent Victorian resident.</li> </ul>		
Person with Vision Impairment*	The Vision Impaired Travel Pass is issued on a myki Smartcard with a separate card design.		
Test be marking of permanent for decaration for Schold Security Act, 1997 East,	Customers using a Vision Impaired Travel Pass are not required to touch on and off, but must show the card to public transport staff when requested.		
	<ul> <li>Other states' and territories travel passes are accepted.</li> </ul>		

Free travel categories (CODE)	Eligibility			
War Veteran's Travel Pass	The customer must:			
(WV)	<ul> <li>have undertaken war/peacemaking/peacekeeping service overseas, and</li> </ul>			
	<ul> <li>provide a copy of one of the following:</li> </ul>			
	<ul> <li>Department of Veterans' Affairs (DVA) Gold or White card, or</li> </ul>			
	<ul> <li>evidence of ongoing compensation from DVA for an injury/ illness related to this service or</li> </ul>			
	<ul> <li>lump sum compensation from DVA for an injury/illness related to this service, and</li> </ul>			
	<ul> <li>have their treating doctor sign the application form confirming the illness/injury is due to service and that mobility is significantly limited</li> </ul>			
	<ul> <li>be a permanent Victorian resident.</li> </ul>			
Widow of WWI Veteran	The customer must have a DVA Gold Card embossed with 'War Widow' and:			
	<ul> <li>have documentary evidence of their partner/spouse's overseas war service;</li> </ul>			
	<ul> <li>be a permanent Victorian resident.</li> </ul>			

#### **Benefits**

The free travel passes are issued in respect of, and may be used on:

- metropolitan services;
- V/Line services;
- regional town bus services; and
- regional services that have a contract or service agreement with Public Transport Victoria.

Customers should check if their free travel pass is accepted before travelling with an interstate or private operator. These include NSW TrainLink, Great Southern Railway, airport services, tourist railways, privately run bus services and chartered trains, trams and buses.

In order to travel on a V/Line service for which a reservation is required, the free travel pass customer should phone 1800 800 007 to reserve a seat before travel.

## **Application process**

Customers who do not currently have a free travel pass and who may be eligible should contact the PTV Hub on (03) 9027 4930.

A summary of the eligibility criteria and documentation/verification required for some common free travel passes is shown in the table earlier in this chapter.

A customer who is eligible for a Free Travel Pass will have their first pass provided on a free myki Smartcard.

## How to use a Free Travel Pass

A customer using a myki Smartcard with a Free Travel Pass must touch on and touch off to travel in the usual way (except for Vision Impaired Travel Pass, Scooter/Wheelchair and Access Travel Pass, which may be used as a flash pass to receive free travel and do not need to be touched on and off).

If a myki Smartcard loaded with a Free Travel Pass stops working or is lost or stolen, the customer should contact the PTV Hub on (03) 9027 4930 immediately to report this and to obtain a replacement myki.

## Free Travel Pass expiry

If entitlement to a Free Travel Pass expires, the myki Smartcard will be blocked and is no longer valid for travel.

In many cases, free travel entitlement does not expire. However, customers will still be required to obtain a new myki when the card expires. PTV will contact pass holders before the expiry date to advise of the free travel pass renewal process.

#### FREE TRAM ZONE

Travel on metropolitan trams wholly within the free tram zone is free. For journeys on a tram that are wholly within the free tram zone, a ticket is not required. Customers using a myki whose journeys commence in and extend beyond the free tram zone must touch on their myki before the tram leaves the free tram zone (see Chapter 8).

#### COMPANION CARD

The Companion Card is issued by the Department of Health and Human Services to people who require the assistance of a companion.

It provides free travel for the carer/companion of the Companion Card holder on all public transport services.

A Companion Card does not entitle the Companion Card holder to concession fares or free travel – the Companion Card holder must have a valid ticket or free travel pass.

The carer/companion and the Companion Card holder must travel together and the Companion Card holder must show their Companion Card to staff on request and indicate who their carer/companion is for that trip.

The carer/companion to the Companion Card holder must be able to provide all necessary assistance to the Companion Card holder (including personal hygiene tasks). Companions who are not capable of assisting the Companion Card holder must pay the appropriate fare for the journey.

To use the Companion Card on V/Line services, Companion Card holders must ask for a 'Companion Ticket' when buying or reserving their own ticket and show their Companion Card.

Companion Cards issued in other states are accepted in Victoria.

For more information, contact the Victorian Companion Card Information Line on 1800 650 611.

## Companion card



#### CARER CARDS

Customers with a Victorian Carer Card issued by the Department of Health and Human Services will receive:

- two Victorian Free Off-peak Travel Vouchers annually for Victorian residents; and
- free travel on weekends in one or two consecutive zones.

S 116

#### Full fare

Customers who do not hold a form of eligibility for concession fares, can purchase a Full Fare myki Smartcard (electronically coded FFS) which allows access to the above benefits.

For more information on the Carer Card, contact the Carer Card Information Line on 1800 901 958.

#### **Concession fare**

Customers who also hold either:

- a Victorian Seniors Card;
- PTV ID;
- a Pensioner Concession Card, or
- a Health Care Card with a Victorian address



#### FREE TRAVEL VOUCHERS

The Victorian Government provides free travel vouchers each year as listed in the table below.

Concession category	Annual free travel vouchers
Victorian Pensioners	1 x Victorian Pensioner Free Peak Travel Voucher
Victorian Seniors Card  - Melbourne metropolitan area  - Regional Victoria.	2 x Victorian Free Off-peak Travel Vouchers 4 x Victorian Free Off-peak Travel Vouchers
Victorian Carer Card	2 x Victorian Free Off-peak Travel Vouchers
Disability Support Pension and Carer Payment recipients (if the Concession myki is registered in the name of the recipient).	2 x Victorian Free Off-peak Travel Vouchers
War Veterans/Widow/ers	1 x Victorian War Widow/er Free Peak Travel Voucher

## FREE TRAVEL VOUCHER REDEMPTION

The Free Travel Vouchers can be exchanged for the following types of tickets:

- a 1 Day Travel Pass; or
- an Economy class V/Line daily ticket (see below for conditions); or
- two Economy class V/Line single tickets (to return on a different day) (see below for conditions).

Free Travel Vouchers can be exchanged for a 1 Day Travel Pass at metropolitan Premium Stations and the PTV Hub at 750 Collins Street, Docklands. For more information on 1 Day Travel Passes, see Chapter 12. The customer must present the voucher when redeeming or booking their ticket.

Customers must present the voucher when booking their ticket at a V/Line station or agent.

Customers travelling on V/Line-ticketed services where reservations are required must go to a staffed V/Line station, selected Premium Station or V/Line agent in advance of travelling.

Another person may redeem a ticket on behalf of the customer as long as the Free Travel Voucher is signed by the recipient and the signed entitlement card is presented at the time of ticket collection.

Free Travel Vouchers must be redeemed and used for travel on or before the expiry date on the voucher.

The Family Traveller ticket is not available if an adult is using a free travel voucher.



## Victorian Pensioner and War Widow/er Peak Free Travel Vouchers

Victorian pensioners and war widow/ers can use their vouchers for interstate travel wholly on NSW TrainLink (CountryLink) or Great Southern Railway (the Overlander) services by paying the appropriate fare from the Victorian border to their interstate destination as well as for any change of class.

If lost, stolen or expired, vouchers will not be replaced or re-issued.

## Victorian Free Off-Peak Travel Vouchers

Vouchers can be redeemed for Off-peak Economy class V/Line tickets and may be upgraded to First class by paying the appropriate fee. Travel must be entirely within Victoria. Vouchers cannot be redeemed as part of an interstate journey. Vouchers cannot be exchanged for NSW TrainLink or GSR tickets.

Holders of Off-peak tickets may not travel on weekday services scheduled to arrive in Melbourne (Southern Cross, Flinders Street, Richmond or Footscray) before 8.59 am, or depart Melbourne between 4 pm and 6 pm.

These vouchers cannot be upgraded to peak travel. Standard ticket conditions apply.

Lost, stolen or expired free travel vouchers will not be replaced or re-issued.

#### FREE WEEKEND TRAVEL

Victorian Seniors Card holders, Disability Support Pensioners, Carer Payment recipients (DSP/CAR) and Victorian Carer Card holders are eligible for a free myki Smartcard which contains a free weekend travel entitlement.

Customers must carry both a myki and a valid Victorian Seniors Card or DSP/CAR Pensioner Concession Card or Victorian Carer Card in order to travel free on weekends.

Please note: if a customer is entitled to free weekend travel in two consecutive zones and has a myki pass and travels beyond the pass zone/s for which the pass is valid on a weekend, they may be charged for the entire journey.

For eligible services see below.

Metropolitan	Available on all metropolitan services (train, tram and bus) within two consecutive zones.	
V/Line	Available on V/Line rail services within two consecutive myki zones.  For journeys crossing more than two zones, the fare for the entire journey is charged.	
	Not available on V/Line rail services outside the myki zones.	
	Not available on V/Line Coach services.	
Regional Town Bus (myki enabled)	Available within two consecutive myki zones. Locations listed in Chapter 9, under the heading 'myki on the regional town bus network'.	
Regional Town Bus (non-myki)	Available on regional town bus services listed in Chapter 11, under the heading 'Regional Town Bus Fares', Category A and B, by using a valid Victorian Seniors Card or DSP/CAR, Pensioner Concession Card or Victorian Carer Card as a flash pass.	
	Not available on any other regional town bus service not listed in Chapter 11, under the heading 'Regional Town Bus Fares', Category A and B.	
Ferry	Available on the Western Point Ferry service by using a valid Victorian Seniors Card, as a flash pass.	
	Not available on the Westgate Punt ferry service.	

## FREE TRAVEL DAYS

## Christmas Day and New Year's Eve

On the following listed days and times, all customers will be entitled to free travel on all public transport services in Victoria, including:

- Metropolitan trains, trams and buses
- V/Line Regional trains (economy class only) and coaches
- Regional town and intertown buses (both myki and non-myki)

**Christmas Day** on 25 December 2019 from the first to the last service.

New Year's Eve from 6 pm on 31 December 2019 to 6 am on 1 January 2020

Free travel entitlements apply to travel within Victoria only.

On the above listed days –

- customers using a myki are not required to touch on and off and will not be charged if they do touch on and off;
- customers travelling on non-myki V/Line services must obtain a free ticket for the service prior to travelling. Reservations are required on some non-myki V/Line train and coach services;
- no ticket is required for regional town and intertown bus services.
   myki Pass holders are not eligible for reimbursement for the above free travel days.

#### Extended Free Tram Zone - AFL Grand Final

On **25 September to 28 September 2019** (inclusive) the Free Tram Zone will be extended to the Melbourne Cricket Ground (MCG). The additional stops included in the Extended Free Tram Zone are as follows:

Tram route	Extended Free Tram Zone stops
48 and 75	Stop 9 (Lansdowne Street), Stop 10 (Jolimont Road), Stop 11 (Jolimont Station/MCG)
70	Stop 7a (William Barak Bridge), Stop 7b (Rod Laver Arena) and Stop 7c (MCG/Melbourne Arena)

For journeys on a tram that are wholly within the Extended Free Tram Zone, a ticket is not required. Customers are not required to touch on and touch off in the Free Tram Zone, however if they do, they will be charged a fare.

# CHAPTER 4: MYKI TICKETING WHAT IS MYKI?

myki is a reusable ticket used to pay for travel on metropolitan trains, trams and buses, V/Line commuter trains and myki enabled regional buses.

A myki Smartcard is a plastic travel card which contains an imbedded computer chip on which the ticket is stored.

A Mobile myki is a digital myki purchased through and stored in a software application on a personal electronic device (see required hardware and software requirements on PTV's website at ptv.vic.gov.au.) Mobile myki is currently only available through Google Pay.

myki may store myki Money and/or myki Passes. myki Smartcards can also store Free Travel Passes

myki Money (see Chapter 5) is suitable for daily or occasional travellers. Customers simply need to top up their myki with money before travelling and then touch on and off for each trip so that myki can automatically calculate the correct fare (for exceptions relating to use of myki on trams see Chapter 8 'Touch on/Touch off'). The fare will then be deducted from the myki balance at the end of each trip.

A myki Pass (see Chapter 6) can be purchased for 7 or between 28 and 365 consecutive days to make travel easier and cheaper for regular travellers. Customers still need to touch on and off for each trip (for exceptions relating to use of myki on trams see Chapter 8 'Touch on/Touch off'). Some additional conditions apply to the purchase of myki Passes for Mobile myki – see Chapter 6.

A myki can store both myki Money and myki Passes. The myki Pass covers travel in the zone(s) for which it is valid, and myki Money is charged to pay for any travel outside of the myki Pass zone(s).

#### WHERE IS MYKI VALID?

myki is issued in respect of the public transport services specified in the next succeeding paragraph and may be used on those services subject to all other relevant conditions in this manual.

The public transport services on which a myki can be used are:

- the train services provided by Metro Trains Melbourne Pty Ltd [trading as Metro] (ACN 136 429 948) operating on the railway lines shown as being in Metropolitan fare zones 1 and 2 on the Melbourne train network map in Chapter 9.
- the tram services provided by KDR Victoria Pty Ltd [trading as Yarra Trams] (ACN 138 066 074) operating on the tramways depicted as Zone 1 or Zone 2 on the Melbourne tram network map in Chapter 9.
- the bus services operating on the bus routes specified in the paragraphs and tables under the headings 'Melbourne bus zones', 'Metropolitan bus routes extending outside the Melbourne metropolitan area', 'Other bus routes' and 'Night Bus network routes' in Chapter 9.
- the V/Line commuter train services operating on the railway lines depicted as myki zones on the Regional train myki zones map in Chapter 9.
- V/Line parallel coach services operating between railway stations on the railway lines depicted as myki zones on the Regional train myki zones map in Chapter 9.
- Night Coach network services operating between railway stations on the railway lines depicted as myki zones on the Regional train myki zones map in Chapter 9.
- bus services operating on the bus routes depicted on a map under the heading 'myki on the regional town bus network' in Chapter 9, including:

Bacchus Marsh
 Ballarat
 Bellarine
 Bendigo
 Geelong
 Kilmore
 Moe
 Wallan
 Warragul.

ChurchillMorwell

#### HOW TO USE A MYKI

Once a myki is purchased and topped up with myki Money or a myki Pass, to use the myki, customers need to touch on to a myki reader at a railway station or on a bus or a tram and touch off as required.

S 116

A successful touch on or touch off is indicated by the myki reader showing a green light.

A myki must be touched on in order for it to be valid for a journey or entry to a compulsory ticket area. A myki must be touched off in accordance with the conditions in Chapter 8.

Also, when using myki Money, failure to touch off will result in a default fare being applied, which may be higher than the fare that would have been paid had touch off occurred. More information on default fares can be found in Chapter 8.

For travel in three zones or more, customers who are using myki Money, either on its own or in conjunction with a valid myki Pass, must ensure that they have sufficient myki Money to pay the fare for all of the journey that is to be covered by myki Money.

#### WHERE TO BUY A MYKI

## myki Smartcard

A Full Fare or Concession myki Smartcard is available from the following locations:

- staffed metropolitan railway stations;
- myki enabled staffed V/Line railway stations;
- 7-Eleven and other myki retailers;
- V/Line myki agents;
- myki machines (Full Fare myki Smartcard only) at myki enabled railway stations, selected tram stops and bus interchanges, and the PTV Hubs listed on the last page of this Manual;
- online from ptv.vic.gov.au;
- by calling **1800 800 007**;
- on board myki enabled buses\*; and
- PTV Hubs.

When obtaining a myki Smartcard, customers can generally choose to have their myki Smartcard registered or leave it unregistered.

A myki Smartcard must be topped up with at least \$1 or a myki Pass at purchase (except when purchased online).

Customers who are purchasing a myki Smartcard on a bus must pay in denominations of \$20 or less. \$50 notes and \$100 notes will not be accepted.

Even when purchased, myki Smartcards remain the property of PTV (see Chapters 2 and 17)

Customers are strongly advised to purchase a myki only as set out in this Chapter to ensure the purchase is authorised and to avoid risk of fraud.

## Mobile myki

Full Fare Mobile myki and specified Concession myki that are available as a Mobile myki (see Chapter 3) can only be purchased and initially topped up through the Google Pay smartphone application using an Australian-issued MasterCard or Visa credit or debit card.

In Google Pay, a Mobile myki digital card is called a 'ticket'.

After purchasing a Mobile myki, customers can choose to register their Mobile myki or leave it unregistered. Mobile myki can only be registered online at **ptv.vic.gov.au**.

A Mobile myki must be topped up with at least \$10 or a myki Pass at purchase.

Customers are strongly advised to purchase a myki only as set out in this chapter to ensure the purchase is authorised and to avoid risk of fraud.

<sup>\*</sup> except for Doncaster Park and Ride and on bus Routes 401 and 601.

#### MYKI EXPLORER

A myki Explorer is primarily designed to suit tourists and visitors to Melbourne and Victoria. The pack comprises a myki Smartcard, an amount of pre-loaded myki Money (providing one day's travel in Zone 1 + 2), instructions on how to use and manage the myki Smartcard, an inner Melbourne map, a protective wallet, and discount vouchers for popular visitor attractions. It is available from selected hotels and visitor accommodation, and the PTV Hubs at Southern Cross Station and 750 Collins Street, Docklands.

#### MYKI STARTER PACK

myki Starter Packs are available from Australia Post outlets in selected regional towns in which myki is valid on local town buses.

A Starter Pack includes a myki Smartcard with an amount of pre-loaded myki Money.

## MYKI SMARTCARD PURCHASE PRICE

The price of a myki Smartcard is shown below.

	Price
Full Fare myki	\$6.00
Concession myki (Child, Senior, General Concession)	\$3.00

There is no cost to purchase a Mobile myki but a minimum top up amount of \$10 or a myki Pass applies at purchase.

## myki Explorer

	Card	Pre-loaded myki Money	Total price
Full Fare myki	\$6.00	\$9.00	\$15.00
Concession myki (Child, General Concession)	\$3.00	\$4.50	\$7.50

## myki Starter Pack

	Card	Pre-loaded myki Money	Total price
Full Fare myki	\$6.00	\$5.00	\$11.00
Concession myki (Child, Senior and General Concession)	\$3.00	\$3.00	\$6.00

## V/LINE PRE-LOADED MYKI SMARTCARDS

A customer travelling on a V/Line commuter train service who does not have a ticket that is valid for the journey may, at the discretion of the conductor, be offered the opportunity to purchase a myki Smartcard with an amount of pre-loaded myki Money.

The cost of a Full Fare pre-loaded myki Smartcard is \$30 (\$6 for the cost of the card and \$24 myki Money). The cost of a Concession pre-loaded myki Smartcard is \$15 (\$3 for the cost of the card and \$12 myki Money).

When purchased, the myki Smartcard will be touched on by the conductor for that journey.

#### WHERE TO TOP UP A MYKI

For maximum convenience, customers are encouraged to use Auto Top Up for myki Money. myki Smartcard can also be topped up:

S 116

- at staffed metropolitan railway stations;
- at staffed myki-enabled V/Line railway stations;
- at 7-Eleven stores, other myki retailers and V/Line myki agents;
- at myki machines at railway stations, selected tram and bus stops and the PTV Hubs listed on the last page of this manual;
- by calling **1800 800 007**;
- on board myki-enabled buses\*<sup>^</sup>; and
- at PTV Hubs.

\*except for Doncaster Park and Ride and on bus routes 401 and 601.

^\$50 notes and \$100 notes not accepted.

Mobile myki can only be topped up using Auto Top Up or:

- through Google Pay (including the Auto Load feature);
- by calling **1800 800 007**;
- via the PTV website.

Mobile myki cannot be topped up at customer service desks at railway stations (metropolitan or V/Line), quick top up machines, myki retailers or agents, myki machines at railway stations, trams or bus stops, PTV Hubs or on board buses.

## Auto Top Up

Registered account holders can choose to set an automatic top up of any amount between \$10 and \$250 onto their myki from a nominated bank account or credit card when the myki Money balance falls to or below a minimum threshold.

The minimum threshold for a myki account balance (or amount below which an automatic top up will be triggered) is selectable and can be any amount from \$10 to \$250. Auto Top Up cannot be used to top up a myki Pass.

Auto Top Up is only available for registered myki and must be set up online at ptv.vic.gov.au or through the PTV call centre on 1800 800 007.

When an Auto Top Up is initially set up, \$1 will be deducted from the customer's bank account or credit card and credited to the myki Money balance regardless of the balance on the myki. After this time the myki is topped up by the chosen amount as soon as the myki Money balance falls to or below the specified level and is generally deducted from the customer's bank account or credit card overnight.

If sufficient funds are not available in the bank account or credit card to cover the Auto Top Up, the amount credited to the myki Money balance will be deducted from the balance and the Auto Top Up cancelled.

Customers are advised to update their Auto Top Up settings in the event their bank account or credit card details change.

If a myki has a negative myki balance and an Auto Top Up does not take the balance up to the applicable minimum balance required for travel (see Chapter 8), the myki is not valid for travel or entry to a compulsory ticket area until the balance has been topped up to at least that level.

Note that customers using Auto Top Up and travelling in more than two zones (for example, on V/Line commuter train services) need to ensure they have enough myki Money to pay for the fare for their trip before travelling in order to have a valid ticket. Customers may choose to set the Auto Top Up threshold at an amount at least equal to the fare for the most expensive trip they take in order to ensure they always have a valid ticket.

#### Auto Load

Mobile myki users also have the option of topping up using Auto Load which is a feature of Google Pay. Auto Load is available to Mobile myki users, whether or not their myki is registered with PTV.

The Mobile myki account holder can set an automatic top up amount of an amount selected from the following options: \$10, \$15, \$20, \$25, \$30, \$40 and \$50.

Where Auto Load is set, if the myki account balance drops below the selected minimum threshold amount, it will be topped up by the chosen amount as soon as the myki Money balance falls to or below the specified level.

The minimum threshold amount is selectable and can be any amount that is a multiple of 10 from \$10–\$50.

The top up amount and minimum balance threshold amounts for Google Pay must be whole dollar amounts.

Auto Load cannot be used to top up a myki Pass.

Customers are advised to update their Auto Load settings in the event their credit card or debit card details change.

If a myki has a negative myki balance and an Auto Load does not take the balance up to the applicable minimum balance required for travel (see Chapter 8), the myki is not valid for travel or entry to a compulsory ticket area until the balance has been topped up to at least that level.

Note that customers using Auto Load and travelling in more than two zones (for example, on V/Line commuter train services) need to ensure they have enough myki Money to pay for the fare for their trip before travelling in order to have a valid ticket.

## TIME TAKEN TO CREDIT MYKI BALANCE

## Instant top up for myki Smartcard

When customers top up myki Money or load a myki Pass onto a myki Smartcard at a myki machine, staffed railway station, PTV Hub, 7-Eleven or other myki retailer, V/Line myki agent or on board a bus, the myki Money or myki Pass is recorded on the myki Smartcard immediately.

#### Mobile myki top up

When a customer tops up myki Money or loads a myki Pass via Google Pay onto a Mobile myki, the myki Money or myki Pass is recorded on the Mobile myki generally within 10 minutes, subject to the availability of a sufficient data connection for the software application on the personal electronic device.

## Website and call centre top up

When customers top up myki Money or load a myki Pass onto a myki via the myki website or by calling the PTV call centre, the amount to be topped up or pass to be loaded is downloaded to myki equipment so it can be recorded on the customer's myki when it is next presented to a myki machine or myki reader.

Customers are advised it may take up to 24 hours for online and call centre top ups to process and be downloaded to equipment. The myki Money or myki Pass will be added to the customer's myki when they next touch on or use a myki machine.

If a myki is not used within 90 days, the funds will be sent to archive. To retrieve funds from archive, the customer must:

- for a myki Smartcard, touch on or top up at a myki machine, retailer or myki enabled railway station.
- for a Mobile myki, touch on.

Archived funds will take 24 hours to be reallocated to the myki.

#### **BPay**

Top ups via BPay must first be processed by the customer's bank and may take up to five days for the myki Money or myki Pass to be able to be recorded on the myki.

## **Auto Top Up**

An Auto Top Up amount is credited to a customer's myki immediately the first time a customer touches on or uses a myki machine after the myki Money balance falls to or below the specified threshold level.

## Top up must be recorded to travel

Unless the value of a top up is recorded on the myki, it does not form part of the card's myki Money balance and cannot be used for travel. Unless a myki Pass is recorded on the myki, the Pass cannot be used for travel.

#### REGISTERED MYKI

Customers may apply to register their myki at **ptv.vic.gov.au** or by calling the PTV call centre on **1800 800 007**.

Registering allows customers to:

- protect their myki Money or myki Pass balance if their myki (including Mobile myki contained on personal electronic devices) is reported as lost or stolen;
- top up their myki and set up Auto Top Up via an online account.

A lost or stolen myki should be reported to the PTV call centre on **1800 800 007** as soon as possible.

Registering is free and customers are required to supply some personal details during the registration process.

Registration is recommended for all myki customers, particularly customers who use myki Pass, so that the value on the myki is protected if it is lost or stolen.

#### PERSONALISATION WITH NAME

When applying for a registered myki Smartcard via the website or PTV call centre, a customer may choose to have their name printed on their myki Smartcard. This option is free and is only available at the time of purchase.

#### UNREGISTERED MYKI

Customers do not need to supply any details to obtain and use an unregistered myki except to allow a myki Smartcard to be posted if purchased via the website or call centre – personal details will then be removed.

An unregistered myki is not covered for myki Money balance or myki Pass protection if lost or stolen. An unregistered myki can be registered at any time.

#### MANAGING A MYKI FOR SOMEONE ELSE

A person may manage a myki on behalf of someone else – for example, a parent/guardian may manage a child's account. This should be set up at the time of applying for a myki.

The account holder can manage up to eight active myki (including their own) online and through the PTV call centre on **1800 800 007**. These may be a combination of myki Smartcard and/or Mobile myki.

#### MYKI SMARTCARD DESIGNS AND CUSTOMER CATEGORIES

A myki is electronically encoded with a customer category which reflects eligibility for Full Fare, Concession fare or free travel and any other applicable benefits. Only one category can be stored on a myki at any one time and this is used by the system to calculate the correct fare.

Customer categories which are available for myki Smartcards and Mobile myki are detailed in Chapter 3.

Most myki Smartcards are one of six card designs.

myki Smartcard designs are shown below.

A panel is provided on the charcoal myki Smartcard to allow the cardholder to write identifying information (e.g. the concession type or the name of the cardholder).

## Full Fare, Concession and most free travel passes





For all customer categories.

The picture of a Mobile myki in the software application will be of the standard charcoal design.

# Previous myki Smartcard designs still valid for use Full Fare





For customer categories CC, F, FFS and most free travel pass categories.

#### Child



For customer category CH.

## Seniors



For customer category VS.

## **General Concession**



For customer categories A, AS, CAR, CFS, DSP, GC, HC, PC, S and T.

#### NIGHT NETWORK

Night Network is all night public transport on weekends in the metropolitan area and includes all night trains and trams, late night buses, and a 2.00 am coach service to major regional centres.

Services will operate every Friday and Saturday night (ie, early Saturday and Sunday morning) regardless of public holidays. Night Network services will not operate on other nights, even when a Saturday timetable is in operation on a public holiday.

Trains run on all lines (except Stony Point and Flemington Racecourse) direct to and from Flinders Street. Southern Cross and City Loop stations are not open all night.

Trams run on routes 19, 67, 75, 86, 96 and 109.

Dedicated Night Bus routes operate and have replaced the previous NightRider routes.

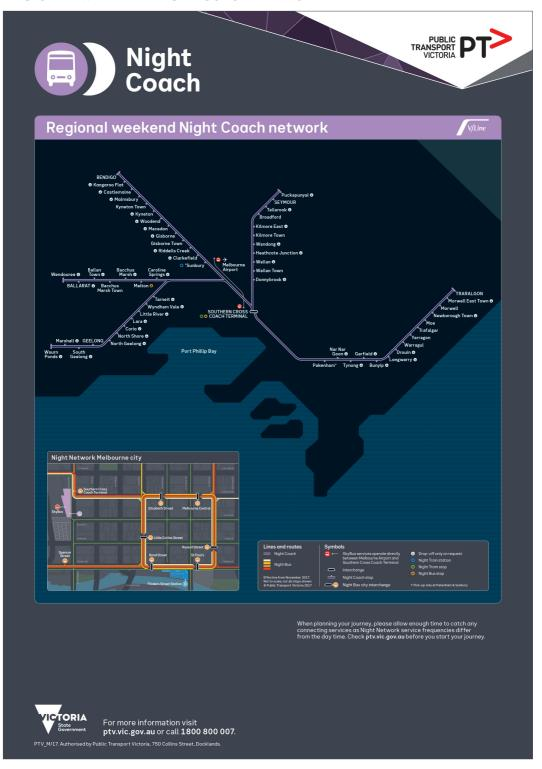
V/Line coaches operate from Southern Cross Station coach terminal to Geelong (Waurn Ponds), Bendigo, Ballarat (Wendouree), Seymour and Traralgon.

Although services are provided all night, this does not change the definition of a public transport day as a period commencing at 3 am and ending at the following 3 am. Fares for the services will continue to be calculated on that basis.

## MELBOURNE WEEKEND NIGHT BUS NETWORK MAP



## REGIONAL WEEKEND NIGHT COACH NETWORK MAP



## **CHAPTER 5: MYKI MONEY**

#### WHAT IS MYKI MONEY?

myki Money is the dollar amount paid to PTV and recorded as value on a myki.

In this manual, the process of paying money to PTV and having the amount paid recorded as a value on the myki is referred to as 'topping up' or 'loading' myki Money.

The value recorded on the myki at any given time forms the myki Money balance and can be used to pay for travel on public transport services.

With myki Money, the correct fare for any journey is automatically calculated after the customer has touched on and touched off public transport.

Fares are calculated according to where and when the customer travels and are automatically deducted from the myki Money balance when the customer touches off. In addition, daily caps apply for travel.

In order to guarantee the automatic calculation of the lowest fare for a trip, the customer must touch on and touch off their myki as in accordance with the conditions in Chapter 8. Otherwise, a default fare may be charged.

For a myki Smartcard, the myki Money balance can be checked at any time at any 7-Eleven and other myki retailers, myki machines, myki checks, the PTV Hubs and staffed railway stations.

For a Mobile myki, the myki Money balance can be checked through Google Pay or at a myki check.

Customers can also check myki Money balances by calling the PTV call centre or, if the myki is registered, at ptv.vic.gov.au

The remaining balance of a myki may be displayed on some myki readers when a customer touches on or off.

It is the customer's responsibility to maintain sufficient balance to cover all travel made.

#### TOPPING UP MYKI MONEY

## myki Smartcard

For a myki Smartcard, myki Money can be topped up as set out in the following table, using the payment methods shown. The nearest myki outlet can be found by accessing the myki location finder available from **ptv.vic.gov.au** 

	Payment methods						
Location	Minimum top up amount	Maximum top up amount	Notes	Coins	EFTPOS	Visa or MasterCard	Auto Top Up
Staffed metropolitan and V/Line myki enabled railway stations	\$1	\$250	Yes	Yes	Yes	Yes◊	No
myki machines at: railway stations, selected tram stops and bus interchanges, and the PTV Hubs (Docklands and Southern Cross Station)	\$1	\$250	Yes <sup>§</sup>	Yes <sup>§</sup>	Yes	Yes◊	No
7-Eleven and other myki retailers and V/Line myki agents	\$1	\$250	Yes	Yes	Yes*	Yes*	No
Online at ptv.vic.gov.au^	\$10	\$250	No	No	No	Yes◊	Yes
By telephone – PTV call centre on 1800 800 007^	\$10	\$250	No	No	No	Yes◊	Yes
On board myki enabled buses**	\$1	\$20	Yes~	Yes	No	No	No
PTV Hubs	\$1	\$250	Yes	Yes	Yes	Yes◊	Yes

- No change provided when topping up myki Money at a myki machine. 5 cent coins not accepted.
- \* Where facilities available.
- Australian-issued only.
- ^ myki Money will not be credited to the card immediately. See Chapter 4.
- \*\* except Doncaster Park and Ride and on bus routes 401 and 601.
- \$50 and \$100 notes are not accepted.

To avoid delaying buses, customers are encouraged to top up before boarding at a 7-Eleven or other myki retailer, railway station, or bus interchange where top up facilities are available.

Customers who are topping up a myki Smartcard on a bus must pay in denominations of \$20 or less. \$50 notes and \$100 notes will not be accepted.

Customers who board a bus at the Doncaster Park and Ride are not permitted to purchase or top up a myki on board the bus. myki cards are not available for purchase, and are not permitted to be topped up, on metropolitan bus route number 401 or 601.

Customers travelling on V/Line commuter train services must top up before boarding as there will be no top up facilities offered by the conductor.

The maximum myki Money balance a customer is permitted to have on their myki is \$999.99.

BPay is available through the customer's bank account.

Auto Top Up is available for registered myki only, providing extra convenience and security.

#### MOBILE MYKI

For Mobile myki, myki Money can be topped up as set out in the following table, using the payment methods shown.

	Payment methods							
Location	Minimum top up amount	Maximum top up amount	Notes	Coins	EFTPOS	Visa or MasterCard	Auto Top Up	Auto Load
Google Pay	\$10	\$50	No	No	No	Yes <sup>◊</sup>	No	Yes
Online at <b>ptv.vic.gov.au</b> ^	\$10	\$250	No	No	No	Yes <sup>◊</sup>	Yes	No
By telephone – PTV call centre on 1800 800 007	\$10	\$250	No	No	No	Yes <sup>◊</sup>	Yes	No

<sup>♦</sup> Australian-issued only.

The maximum myki Money balance a customer is permitted to have on their myki is \$999.99.

BPay is available through the customer's bank account.

A customer can top up myki Money through the Google Pay app with any amount from \$10 to \$50 (whole dollar amounts only).

Please note that the default top-up amount in Google Pay is set to \$10, but this can be changed by the customer.

Customers cannot top up a Mobile myki at a 7-Eleven, other myki retailers, myki machines, quick top up machines, PTV Hubs or staffed railway stations as the relevant readers and devices are not compatible with Mobile myki.

Auto Top Up is available for registered myki.

Auto Load is available for Mobile myki whether or not the Mobile myki is registered.

## **CALCULATING MYKI MONEY FARES**

myki Money fares are calculated automatically when the customer touches on and touches off their myki for each trip. However, should a customer wish to calculate the price to be paid when using myki Money for a single trip, the following steps apply:

- determine the zones required for travel (see Chapter 9);
- determine the full or concession fare based on the 2 hour fare for the zone(s) within which the travel takes place (see Chapters 3 and 7);
- apply any off-peak discounts (in this chapter) (note: if the travel does not include Zone 1 and is
  in three or more zones, the 2 hour fares shown in the relevant table in Chapter 7 include the offpeak discount);
- modify the fare for any existing products (in this chapter).

Daily travel is capped at a fixed daily price. Once a daily cap has been reached, a customer can make unlimited journeys across all modes of public transport within the applicable zone(s) until the end of the day and pay no more than the daily fare.

For some customers, or on certain days, additional caps may exist which will cap the fare at a lower daily rate than the standard daily cap (in this chapter).

Note that a reference to a day means the period commencing at 3 am and ending at the following 3 am, and a reference to a particular day (e.g. Sunday) means the period commencing at 3 am on that day and ending at 3 am on the following day.

<sup>^</sup> myki Money will not be credited to the card immediately. See Chapter 4.

### AUTOMATIC FARE CALCULATION

Fares are calculated automatically as a customer travels, and the appropriate deductions from the myki Money balance take place each time a customer touches off.

Where a discount (for example, for concession or off-peak travel) would result in a fare which includes a fraction of a cent, the fare will be rounded to the nearest whole cent.

When customers using myki Money have a valid 2 hour or Daily product for their zone(s) of travel, no further fares are deducted for travel in the relevant zone(s) while the product is valid.

If the deduction of a fare results in a customer's myki Money balance falling below \$0.00, the customer will not be permitted to use myki Money to touch on again until they have topped up the myki to at least \$0.00 (even if they are within a zone for which a current product exists on the myki).

## Single trip

The maximum fare for a single trip (other than a default fare) is the 2 hour fare for the zone(s) travelled in. When a myki is touched off, a 2 hour 'product' is created on the myki. A 2 hour product authorises unlimited travel in the zone(s) travelled in until two hours after the myki was first touched on, except where the first touch on is made between 6 pm and 12.59 am, in which case the product expires at the end of the day.

Where a trip is entirely within a zone overlap, the fare charged and product created will be for the zone for which the fare is lowest. Where fares are the same, the fare charged and product created will be for the lower numbered zone.

To ensure customers are able to complete long journeys on V/Line services and on bus route number 684, where touch off indicates that a journey consisting of travel in at least 3 zones has been made (since the last touch on), the expiry time of the product will be extended by an additional 30 minutes for every multiple of 3 zones travelled in. In these cases, references in this manual to '2 hour products' or '2 hour fares' mean products or fares for 2.5, 3, 3.5 or 4 hours (whichever is applicable).

Number of zones travelled in	Product duration			
1 – 2	2 hours			
3 – 5	2 hours 30 minutes			
6 – 8	3 hours			
9 – 11	3 hours 30 minutes			
12 – 13	4 hours			

Within the zone(s) covered by it, the product authorises travel that extends beyond the time of its expiry, as long as the myki is touched on before that expiry, subject to the conditions in Chapter 8 relating to touching on and touching off a myki.

## Daily capping

This is the maximum fare charged for unlimited travel in the zone(s) in which travel takes place on a single day. The daily cap for Concession is 50 per cent of the full fare daily cap.

myki keeps track of fares paid, and zones travelled in, during a day. When the total paid on a day reaches the daily cap for the zone(s) travelled in on that day, a daily product for the zone(s) is created on the myki.

A daily product is also created after a 2 hour fare is paid for a zone(s) in which a customer has previously travelled that day and for which the daily cap has been reached.

Within the zone(s) covered by it, the product authorises travel that extends beyond the time of its expiry, as long as the myki is touched on before that expiry, subject to the conditions in Chapter 8 relating to touching on and touching off a myki.

## Weekend and Public holiday daily cap

In addition to the normal daily cap, the following caps apply when using myki Money for certain customers or certain days of the week. Where more than one type of cap is applicable on a day, the lowest cap will apply.

Customers using myki to travel entirely within Zones 1 and 2 on a Saturday, Sunday or public holiday will pay no more than \$6.30 full fare or \$3.15 concession per day.

## Off-peak discounts

Fares for all journeys in three or more zones receive an off-peak discount, except where touch off occurs within Zone 1 before 8.59 am on a business day or touch on occurs within Zone 1 between 4 pm and 6 pm on a business day.

The discount for off-peak travel is 30 per cent (this is applied after any concession discount). Customers must touch on and touch off in accordance with the conditions in Chapter 8 to receive the applicable off-peak discount. Customers who do not touch on and off in accordance with those conditions will be charged a default fare that is a peak fare.

For customers travelling off-peak, the equivalent peak fare contributes toward the daily cap, even though a reduced fare is paid. For example, when a full fare customer travels in three zones off-peak, 100 per cent of the standard fare will be counted towards the daily cap even though only 70 per cent of the standard fare has been paid.

#### Free travel

The free travel listed below is applied automatically when a customer touches on and touches off:

Early Bird travel – all myki provide free travel for journeys on Melbourne train services between railway stations at which electrified trains stop when touch on and touch off both occur within 2 hours and before 7.15 am on a weekday. No product is created on the myki as a result of this travel. The policy intent is to provide free travel for those who touch off before 7.00 am. However, as trains scheduled to arrive close to 7.00 am may be delayed, an additional 15 minutes is allowed for customers to touch off. Where touch off occurs after 7.15 am, a normal fare will be charged.

To allow sufficient time to disembark and reach a myki reader to touch off, it is recommended that customers treat a 7.00 am arrival time as the cut off time for early bird;

 Free weekend travel – customers travelling using a myki coded VS (Victorian Seniors Card holders), DSP or CAR (Disability Support Pensioners and Carer Payment recipients) or CFS or FFS (Victorian Carer Card holders) receive free travel on Saturdays and Sundays for journeys in only one or two consecutive zones. For travel in more than two zones the fare for the entire journey will be charged;

For information regarding free off peak travel for primary school groups, see Chapter 12.

#### **Existing products**

Where a product already exists on a customer's myki (a 2 hour product, daily product or a myki Pass) that is valid for a zone(s) and the customer makes a journey that consists of, or includes, travel in a zone(s) for which the existing product is not valid, the fare for the journey is the 2 hour fare for all zones for which the existing product is valid combined with the zone(s) for which the existing product is not valid minus the 2 hour fare for all zones for which the existing product is valid. Where this occurs and the existing product is a 2 hour product, the product on the myki is changed to include the additional zone(s).

Customers who believe their fare has been incorrectly calculated should contact the PTV call centre on 1800 800 007.

#### **DEFAULT FARES**

If a customer fails to touch on and touch off in accordance with the conditions in Chapter 8, a default fare may be charged the next time they touch on. This fare assumes the customer took the longest possible trip on the service they used and is calculated according to the same rules as the fare that would have been charged had the customer touched on and touched off in accordance with those conditions.

The default fare may be higher than the customer would have otherwise paid if they had touched on and touched off their myki in accordance with those conditions. For more information on default fares, see Chapter 8.

#### TELEBUS SURCHARGE

There are eight Telebuses operating bus routes in the Mooroolbark, Lilydale, Croydon Hills, Chirnside Park and Rowville areas.

Customers can use the service in two ways: they may board or leave the bus at one of the fixed stops in the area (and pay the normal fare), or they may be picked up or dropped off at home (and pay a small surcharge).

To book a home pickup or make a permanent booking, phone the Telebus dispatcher on **(03) 9735 3133**. Bus drivers cannot accept bookings. Pickups at bus stops will be within 5 minutes of the time shown on the timetable (to allow for home pickups).

	Full fare	Concession
Telebus surcharge	\$1.00	\$0.50

# CHAPTER 6: MYKI PASS WHAT IS A MYKI PASS?

A myki Pass is an authority to travel within a zone or range of zones for a specified number of consecutive days. A myki Pass for 7 or between 28 to 365 consecutive days can be purchased.

Some restrictions apply when purchasing a myki Pass for a Mobile myki via Google Pay – see information in the 'Purchasing a myki Pass' section in this Chapter.

In this manual the process of paying money to PTV and having the product purchased recorded on the myki is referred to as 'topping up' or 'loading' a myki Pass.

A myki Pass can only be used if the myki Money balance is \$0.00 or greater.

Once purchased, a myki Pass will be activated the first time the customer touches the relevant myki on and off to travel, or to enter and exit a compulsory ticket area, or to enter a compulsory ticket area, within a zone for which the pass is valid and for which there is no other existing product (such as another myki Pass or where travel has been paid for by myki Money) on the myki. The myki Pass will be valid for the number of consecutive days authorised by it, commencing the day of activation.

Note that a public transport day begins at 3 am and ends at 3 am the following day. For example, a 28 day myki Pass that is activated on 1 May will expire at 3 am on 29 May. A myki with a myki Pass loaded on it must be touched on and off in the usual way to travel.

A myki Pass must be activated within 12 months of purchase, or the pass will cease to be able to be activated and will expire. However, if it is activated within that period, the pass remains valid as set out in the preceding paragraphs.

Only one pass may be active at a time, although two passes may be stored at any one time on a single myki. For example, a new pass can be purchased before the expiry of an existing pass, and will be activated when the customer touches on and off (in a zone for which the pass is valid) after the expiry of the existing pass.

**Important Note:** No refunds will be given if an unregistered myki is lost or stolen, even if the myki was paid for by credit card or EFTPOS.

Customers using myki passes are encouraged to register their myki to protect against loss. Registering a myki is free and can be done by visiting **ptv.vic.gov.au** or calling the PTV call centre on **1800 800 007**.

#### **PURCHASING A MYKI PASS**

#### myki Smartcard

For myki Smartcard, a myki Pass can be loaded at the following locations using the payment methods shown:

	Payment methods			
Location	Notes	Coins	EFTPOS	Visa or MasterCard
Staffed metropolitan and myki enabled V/Line railway stations	Yes	Yes	Yes	Yes <sup>†</sup>
myki machines at railway stations, selected tram stops and bus interchanges, and the PTV Hubs (Docklands and Southern Cross Station)	Yes§	Yes§	Yes	Yes†
7-Eleven and other myki retailers and V/Line myki agents	Yes	Yes	Yes*	Yes*
Online at ptv.vic.gov.au^	No	No	No	Yes <sup>†</sup>
By telephone – PTV call centre on <b>1800 800 007</b> ^	No	No	No	Yes†
PTV Hubs	Yes	Yes	Yes	Yes <sup>†</sup>

<sup>§ 5</sup> cent coins not accepted. Maximum change provided is \$10.

## Mobile myki

For Mobile myki, a myki Pass can be loaded at the following locations using the payment methods shown:

		Payment	methods	
Location	Notes	Coins	EFTPOS	Visa or MasterCard
Google Pay	No	No	No	Yes†
Online at ptv.vic.gov.au	No	No	No	Yes†
By telephone – PTV call centre on <b>1800 800 007</b> ^	No	No	No	Yes†

<sup>†</sup> Australian-issued only.

Only myki Passes for 7, 28, 30, 31, 35, 40, 60 or 365 days are available for purchase through Google Pay. If a customer wishes to purchase a myki Pass for a duration other than those available through Google Pay, they can purchase the relevant pass for another duration between 28 and 365 days at ptv.vic.gov.au or by calling PTV call centre.

Please note that in Google Pay a myki is called a ticket, and a myki Pass is called 'X-Day ticket', with X representing the number of days of the myki Pass.

<sup>†</sup> Australian-issued only.

<sup>\*</sup> Where facilities available.

myki Pass will not be loaded onto the card immediately.

<sup>^</sup> myki Pass will not be loaded onto the card immediately.

## Rounding

If a myki Pass fare is shown as, or is calculated to be, an amount ending in a multiple of one cent, that amount may be rounded up to the next 10 cents at the point of sale. In that case, the rounded amount is deemed to be the fare.

#### 7 DAY MYKI PASS

The 7 day myki Pass is valid within the zone(s) programmed on the pass from the day of activation until the end of the day six days after the day it was activated. For example, if a pass is first activated on a Tuesday, it expires at the end of the following Monday (3 am Tuesday).

Concession myki Pass fares are 50 per cent of the full fare.

#### 28-365 DAY MYKI PASS

The fare for a 28–365 day myki Pass can be calculated by multiplying the number of days required by the myki Pass daily rate.

When a myki Pass for 325–365 days is purchased, the fare will be the cost of a 325 day Pass (the equivalent of up to 40 days free).

Concession myki Pass fares are 50 per cent of the full fare.

#### **Commuter Club**

A Commuter Club scheme is available for employers or other organisations to purchase 365-day myki Passes on behalf of the organisation's employees/members/volunteers at a discount rate of 10 per cent. 365-day myki Passes (electronic myki code CC) purchased through the Commuter Club and loaded onto a myki Smartcard are valid for use on metropolitan trains, trams and buses. myki Passes purchased through the Commuter Club are not available as Mobile myki.

It is up to the organisation how they choose to offer employees a Commuter Club myki, for example, salary package, one-off payment etc. It is also at the discretion of the organisation whether they pass on all or part of the discount to their employees; for example, some organisations may choose to deduct a handling fee.

The myki Commuter Club is only available to organisations and is not open to individuals. An organisation requires a minimum of 10 people to register.

To report a lost or stolen Commuter Club myki, contact the PTV call centre on 1800 800 007.

For more information on how the myki Commuter Club works or to register an organisation, email **commuterclub@ptv.vic.gov.au**.

#### TRAVEL BEYOND MYKI PASS ZONE(S)

If a myki Pass holder wishes to travel outside the zone(s) for which the pass is valid, they should have sufficient myki Money on their myki, before travel, to pay for the additional travel.

The cost of the trip is the 2 hour fare for all zones for which the pass is valid combined with the additional zone(s), minus the 2 hour fare for all zones for which the pass is valid.

Daily capping will continue to apply for travel outside the zone(s) for which a myki Pass is valid in the usual way.

Customers travelling on a V/Line commuter train service whose journeys are entirely within the myki zones shown on the Regional train myki zone map in Chapter 9, must use a myki for the entire journey.

Customers travelling on a V/Line commuter train service whose journeys include travel within the myki zones shown on the Regional train myki zone map in Chapter 9, but commence or end beyond those zones, must either:

- (a) have a single valid V/Line ticket for the entire journey; or
- (b) use a myki Pass for all or part of the journey within the myki zones and have a valid Single or Daily V/Line ticket for the remainder of the journey. (Note: myki Money cannot be used for any part of such a journey.)

However, customers using Date-to-Date or Weekly V/Line tickets may extend their journey by purchasing a Single or Daily V/Line ticket for the additional travel to the new location. A myki cannot be used to extend travel on these tickets.

Please note: if a customer is entitled to free weekend travel in two consecutive zones and has a myki Pass and travels beyond the pass zone/s for which the pass is valid on a weekend, they may be charged for the entire journey.

## STUDENT PASSES - MYKI

Eligible full-time school students may purchase a Student Pass which is only valid when used in conjunction with a valid PTV School Student ID or PTV Approved School Student ID card.

A Student Pass is valid on weekdays and weekends (including school holidays and public holidays) for unlimited travel on all train, tram and bus services within the zone(s) of validity until the expiry of the pass. The pass is valid for economy class travel only on V/Line train and coach services.

Prices and travel entitlements vary depending on the type of pass purchased as shown in the table below.

A Student Pass and PTV School Student ID can be applied for together. Application forms are available online at **ptv.vic.gov.au**, PTV Hubs or by calling the PTV call centre on **1800 800 007**.

When purchased, the Student Pass is loaded onto a myki Smartcard (code S) and the fee for the myki Smartcard is waived. A \$9 processing fee applies for the PTV School Student ID. Student Passes are not available for Mobile myki.

Student Passes available are:

- First half year pass which expires on 31 July.
- Second half year pass which starts on 1 July and expires 28 February the following year.
- Year pass which expires on 28 February the following year.

When travelling on a service with myki equipment, the customer must touch on and touch off the Student Pass in the usual way. When travelling on a service without myki equipment, both the Student Pass and the associated PTV School Student ID or PTV Approved School Student ID card must be carried by the customer and shown on request to an authorised person.

Metro and Regional city transit student passes	Half-year	Year
Victorian Student Pass	317.00	607.00
Ballarat Student Pass (Zones 8/9)	167.00	333.00
Bendigo Student Pass (Zone 13)	118.00	235.00
Geelong Student Pass (Zones 4/5)	167.00	333.00

For other regional (non-myki) Student Pass prices see Chapter 11.

#### **International Undergraduate Student Education Pass**

Eligible international undergraduate tertiary students can purchase a 365 day myki Pass at a 50 per cent discount on the full fare (iUSEpass).

To be eligible, a student must be enrolled in and studying either a full-time undergraduate course (Bachelor Degree or Associate Degree) or a higher VET course (Advanced Diploma or Diploma), and at a participating institution. The iUSEpass will only be valid for use in specified myki zones which will be determined by reference to the location of the relevant participating institution.

International students who are not studying one of the Australian qualifications above are not eligible for the iUSEpass, except where International students have a Certificate of Enrolment in one of the above qualifications and are concurrently enrolled or studying one of the following Australian qualifications; Certificate I, Certificate II, Certificate III or Certificate IV.

Students eligible for one of the above courses and who first commence English language study may purchase and use an iUSEpass for up to 12 weeks before commencing their eligible qualification.

The pass is loaded onto a personalised Full Fare myki Smartcard which includes the cardholder's photograph. iUSEpasses are not available for Mobile myki.

Tertiary education institutions are able to opt-in to the scheme through PTV and should contact **iuse.pass@ptv.vic.gov.au** for more details.

International students should contact their tertiary institution to check their eligibility and obtain more details on how to purchase an iUSE pass.





# CHAPTER 7: MYKI FARES METROPOLITAN FARES myki Money

	2 hours		Daily	
	Full	Conc	Full	Conc
Zone 1	4.40	2.20	8.80	4.40
Zone 2	3.00	1.50	6.00	3.00
Zone 1 + 2	4.40	2.20	8.80	4.40

# myki Pass

	7 Day	Pass	28 – 365 day P	ass (daily rate)
	Full	Conc	Full	Conc
Zone 1	-	-	_	-
Zone 2	30.00	15.00	3.60	1.80
Zone 1+2	44.00	22.00	5.30	2.65

Note: Customers who wish to travel in Zone 1 should purchase a Zone 1 + 2 pass.

# Other daily caps

	Weekend/Public holiday cap		
	Full	Conc	
Zone 1+2	6.40	3.20	

FARES FOR TRAVEL TO/FROM ZONE 1 ON V/LINE SERVICES AND BUS ROUTE 684 myki Money

	2 hours				Da	nily		
	Pe	ak	Off-	peak	Pe	ak	Off-	peak
Travel between	Full	Conc	Full	Conc	Full	Conc	Full	Conc
Zone 1 – 2	4.40	2.20	_	-	8.80	4.40	_	-
Zone 1 – 3	12.00	6.00	8.40	4.20	24.00	12.00	16.80	8.40
Zone 1–4	13.40	6.70	9.38	4.69	26.80	13.40	18.76	9.38
Zone 1 – 5	15.60	7.80	10.92	5.46	31.20	15.60	21.84	10.92
Zone 1 – 6	17.80	8.90	12.46	6.23	35.60	17.80	24.92	12.46
Zone 1 – 7	19.60	9.80	13.72	6.86	39.20	19.60	27.44	13.72
Zone 1 – 8	22.20	11.10	15.54	7.77	44.40	22.20	31.08	15.54
Zone 1 – 9	24.40	12.20	17.08	8.54	48.80	24.40	34.16	17.08
Zone 1 – 10	26.40	13.20	18.48	9.24	52.80	26.40	36.96	18.48
Zone 1 – 11	29.00	14.50	20.30	10.15	58.00	29.00	40.60	20.30
Zone 1 – 12	31.20	15.60	21.84	10.92	62.40	31.20	43.68	21.84
Zone 1 – 13	33.40	16.70	23.38	11.69	66.80	33.40	46.76	23.38

# myki Pass

	7 day	Pass		day Pass rate)
Travel between	Full	Conc	Full	Conc
Zone 1 – 2	44.00	22.00	5.30	2.65
Zone 1 – 3	80.00	40.00	9.46	4.73
Zone 1–4	89.40	44.70	10.52	5.26
Zone 1 – 5	96.20	48.10	10.86	5.43
Zone 1 – 6	104.40	52.20	11.44	5.72
Zone 1 – 7	112.60	56.30	11.88	5.94
Zone 1 – 8	122.40	61.20	12.44	6.22
Zone 1 – 9	132.20	66.10	12.64	6.32
Zone 1 – 10	141.00	70.50	13.18	6.59
Zone 1 – 11	150.40	75.20	13.66	6.83
Zone 1 – 12	158.60	79.30	14.00	7.00
Zone 1 – 13	167.20	83.60	14.38	7.19

See Chapter 6 for more information on myki Passes, and Chapter 3 for more information on concessions.

FARES FOR ALL OTHER TRAVEL ON V/LINE SERVICES AND REGIONAL TOWN BUSES myki Money

	2 ho	ours	Da	ily
Number of zones travelled	Full	Conc	Full	Conc
1*	2.40	1.20	4.80	2.40
2	3.40	1.70	6.80	3.40
3	3.64	1.82	7.28	3.64
4	4.76	2.38	9.52	4.76
5	5.46	2.73	10.92	5.46
6	6.86	3.43	13.72	6.86
7	8.40	4.20	16.80	8.40
8	9.38	4.69	18.76	9.38
9	10.92	5.46	21.84	10.92
10	12.46	6.23	24.92	12.46
11	13.72	6.86	27.44	13.72
12	15.54	7.77	31.08	15.54

<sup>\*</sup> Does not apply to travel in Zone 1 or 2

The fares in the above table for travel in three or more zones include an off-peak discount of 30% off the peak fares for that travel. To calculate the peak fare, divide the relevant off-peak fare (in the table above) by 0.7. Default fares are calculated using the peak myki Money 2-hour fares (see Chapter 8).

myki Pass

	7 day	Pass	28 – 365 (daily	day Pass rate)
Number of zones travelled	Full	Conc	Full	Conc
1	22.40	11.20	3.12	1.56
2	34.00	17.00	4.70	2.35
3	36.40	18.20	5.10	2.55
4	47.60	23.80	6.66	3.33
5	54.60	27.30	7.10	3.55
6	68.60	34.30	8.64	4.32
7	80.00	40.00	9.46	4.73
8	89.40	44.70	10.52	5.26
9	96.20	48.10	10.86	5.43
10	104.40	52.20	11.44	5.72
11	112.60	56.30	11.88	5.94
12	122.40	61.20	12.44	6.22

## **CHAPTER 8: MYKI GENERAL CONDITIONS**

#### TOUCH ON/TOUCH OFF

A myki must be touched on and touched off for each journey in a passenger vehicle or entry to a compulsory ticket area for which the myki is used, in accordance with the conditions specified in the following paragraphs.

However, if a customer is not able to touch on or touch off the myki as required in those paragraphs because an operational myki reader is not available, the requirements set out in these paragraphs do not apply.

An operational myki reader is to be taken as being not available only if:

- (a) no myki reader near where the customer boards or leaves the vehicle or enters or leaves the compulsory ticket area (as is applicable) is able to be operated so as to enable the myki to be touched on or touched off and it would be unreasonable to require the customer to touch on or touch off the myki at a myki reader which is able to be so operated; or
- (b) the customer is unable to touch on or touch off the myki because of a physical or intellectual disability and is unable to have the myki touched on or touched off on their behalf by an accompanying person or an authorised person.

The conditions specified in the paragraphs under the headings 'Touch on/touch off – train', 'Touch on/touch off – bus' and 'Touch on/touch off – tram' must be read subject to the conditions specified in the paragraphs under the heading 'Touch on period'.

For Mobile myki, the personal electronic device containing the Mobile myki is used to physically touch on and off when travelling. For Mobile myki to operate, the personal electronic device must be in an awake state.

#### Touch on/touch off – train

For a journey on a train that commences from a platform which is not, or is not part of, a compulsory ticket area, a customer must touch on the myki before boarding the train.

For a journey on a train that ends at a platform which is not, or is not part of, a compulsory ticket area, a customer must touch off the myki as soon as there is a reasonable opportunity to do so after leaving the train.

For an entry to a compulsory ticket area and for a journey on a train that commences from a platform which is, or is part of, that compulsory ticket area, a customer must touch on the myki before, while or immediately upon, entering the compulsory ticket area.

For a journey on a train that ends at a platform which is, or is part of, a compulsory ticket area and for the entry to the compulsory ticket area that is made when a customer leaves the train, the customer must touch off the myki immediately before leaving, or while leaving, the compulsory ticket area.

For an entry to a compulsory ticket area if a customer leaves the compulsory ticket area without undertaking any travel, the customer must touch off the myki immediately before leaving, or while leaving, the compulsory ticket area.

If a replacement vehicle is provided for a train service and the replacement vehicle does not have any myki operating equipment on board, customers using a myki for travel must touch on using a myki reader at the departure railway station and touch off using a myki reader at the destination railway station. However, if the replacement vehicle is provided for a V/Line commuter train service and departs from the coach terminal at Southern Cross Railway Station, customers must touch on using the myki readers at that terminal.

## Touch on/touch off - bus

For a journey on a bus (other than a bus used for a Night Coach network service):

(a) unless subparagraph (b) applies, a customer must touch on the myki immediately upon boarding the bus:

- (b) if it is necessary for a myki to be purchased or for value to be loaded on a myki on board the bus in order for the myki to be able to be touched on, the customer must touch on the myki as soon as possible after the myki has been purchased or value has been loaded;
- (c) a customer must touch off the myki before leaving the bus, but not before the bus leaves the second-last bus stop in that journey.

### Touch on/touch off - tram

For a journey on a tram:

- (a) unless subparagraph (b) applies, a customer must touch on the myki immediately upon boarding the tram;
- (b) if the journey commences in and extends beyond the free tram zone, the customer must touch on the myki before the tram leaves the last boundary tram stop in that journey;
- (c) the customer is not required to touch off, but if the customer chooses to touch off, they must not do so before the tram leaves the second-last tram stop in that journey.

For a journey entirely within the Zone 1/2 overlap, if the customer does not touch off, the default fare they may subsequently pay may be higher than the fare they would have paid if they had touched off.

When using Mobile myki, the personal electronic device containing the Mobile myki must be in an awake state to successfully touch on to a myki reader and touch off as required.

#### Touch on period

The conditions specified in the paragraphs under this heading apply notwithstanding anything to the contrary in the conditions specified in the paragraphs under the headings 'Touch on/touch off – train', 'Touch on/touch off – bus' and 'Touch on/touch off – tram'.

If a customer using myki Money does not touch off the myki within the product duration (refer to the table under Chapter 5 – Automatic Fare Calculation),\* a default fare may be charged when the myki is next touched to a myki reader. Such a touch will also be treated as a touch on.

If a default fare is charged in these circumstances, the customer will not receive the benefit of any off-peak discount that would otherwise have been applicable.

To prevent this from happening, a customer may touch off the myki before the end of the journey (provided that it is within the product duration), but must then touch the myki on:

- (a) in the case of a journey on a tram or a bus, immediately after the myki was touched off; or
- (b) in the case of a journey on a train, before resuming the journey.

In the case of a journey on a train, if a customer wishes to touch off and touch on a myki in accordance with the immediately preceding paragraph at a railway station with ticket barriers, it is necessary for the customer to exit and re-enter the barriers.

If a myki is touched off, but is not touched on, in accordance with the fourth paragraph under this heading, the myki is no longer valid for the journey and any related entries to a compulsory ticket area.

If a myki is touched off and touched on in accordance with the fourth paragraph under this heading, the myki must then be touched off in accordance with the conditions specified in the paragraphs under the heading 'Touch on/touch off – train', 'Touch on/touch off – bus' or 'Touch on/touch off – tram' (whichever is applicable).

\* Special arrangements have been made to allow for the length of time it may take to complete a journey on bus route number 684.

### Touch on/touch off – Night Coach network services

For a journey on a bus being used for a Night Coach network service, a customer must touch on the myki:

(a) if the customer is boarding the bus at the Southern Cross railway station coach terminal, before boarding the bus, using the myki readers at that terminal; or

(b) in all other cases, before boarding the bus, using the myki readers at the railway station from which the bus is departing.

However, the immediately preceding paragraph does not apply if arrangements are in place to enable the myki to be touched on near or on board the bus and the myki is touched on accordingly.

For a journey on a bus being used for a Night Coach network service, a customer must touch off the myki, using the myki readers at the railway station where the customer leaves the bus, unless the myki has been touched off by staff onboard the bus.

### MINIMUM REQUIREMENTS FOR TRAVEL

#### Travel in one or two zones

In order to touch on and commence travel, customers travelling in only one or two zones must have on their myki a myki Money balance of at least \$0.00.

#### Travel in three or more zones

Except as set out in the next succeeding paragraph, customers travelling in three or more zones must have on their myki before travel:

- a myki Pass for their entire journey and a myki Money balance of at least \$0.00; or
- a sufficient myki Money balance to pay for the entire journey; or
- a myki Pass for part of the journey and a sufficient myki Money balance to pay for the remainder of the journey.

The requirements set out in the immediately preceding paragraph do not apply in respect of the initial journey authorised by a myki Smartcard purchased from a V/Line train conductor in accordance with the conditions under the heading 'V/Line pre-loaded myki Smartcards' in Chapter 4.

## Negative myki Money balances

If a customer's myki has a valid myki Pass or other valid product and a negative myki Money balance, the myki is not valid for travel or entry to compulsory ticket areas in zones for which the myki Pass or other product is valid until the myki Money balance has been topped up to at least \$0.00.

## myki on V/Line parallel coach services

myki Money cannot be used for any part of a journey on a V/Line parallel coach service.

A myki may be used for a journey on a V/Line parallel coach service only if:

- (a) there is on the myki a myki Pass that has been activated and is valid for all of the zones in which the customer will travel on that service; and
- (b) before the journey, the customer produces the myki to the coach driver for inspection, including electronic reading.

#### MYKI READER INDICATORS

When a customer touches on at a myki reader, lights on the reader and an audible tone will alert them to the status of the touch as set out in the table below.

When a myki is presented to a myki reader and no light or tone occurs, the ticket has not been read and is not valid for travel.

#### Touch on

For a successful touch on (at any type of myki reader), a myki must have a myki Money balance of at least \$0.00 (including if customers are using a myki Pass).

Single beep – full fare and free travel myki.

Two beeps – Concession myki and Commuter Club.

Light(s)	Tone	Outcome	Reason
Green	Positive	Successful touch on	
Green and orange	Positive	Successful touch on	low balance – myki Pass has 3 or fewer days remaining; or
together	ogether		myki Money balance below \$10; and/or
		action processed against the card since last touch on (eg Auto Top Up).	
Green and red together	Positive	Successful touch on	default fare applied for previous trip (this will occur where a customer failed to touch off at the end of their last trip).
Red	Three negative	Failed touch on	no valid pass for current zone; or
	beeps		blocked myki; or
			defective myki; or
			another reason (see 'myki reader messages' below).



## **Newer gates**





Light(s)	Tone	Symbol	Outcome
Green	Positive	Tick	Successful touch on
Red	Negative	Cross	Failed touch on

## **Touch off**

A successful touch off is indicated by a green light and one or two positive beeps.

A red light and three negative beeps indicates the touch off failed, and a message on the screen will indicate the reason (see 'myki reader messages').

#### MYKI READER MESSAGES

Where a touch is unsuccessful, the following messages may be displayed by the myki reader:

Message	Description	Customer action
Already touched on Already touched off	The myki has been touched on/off already within the passback period.	No action necessary.
Declined – contact	The myki has been blocked from use or has a	Use another myki.
myki (or PTV) call centre	fault.	Contact the PTV call centre on 1800 800 007.
Multiple cards detected – try again	Multiple cards have been presented to the reader at the same time. Readers can only read a single card at a time.	Present a single myki to the reader.
Please touch again	The myki has been removed from the reader too quickly and has not been read.	Re-present the myki to the reader.
Expired – time to get	The myki has reached the end of its life span and	Use another myki.
another myki	must be replaced.	Have your myki replaced on-the-spot at a staffed station.
Please top up your myki	myki has a negative balance.	Top up myki to access travel.
Missing touch-on	myki was not touched-on.	Seek assistance to pass through the gates at gated stations.

When touching a Mobile myki on or off with a personal electronic device, it is recommended that customers look at the myki reader for an indication of whether the action is successful.

## FAILURE TO TOUCH ON AND TOUCH OFF CORRECTLY

## Default fares – myki Money

In order for the myki ticketing system to calculate the lowest fare, customers must touch on and touch off in accordance with the conditions earlier in this chapter relating to touching on and touching off a myki. If a customer using myki Money does not touch off in accordance with those conditions, then a default fare may be charged to protect against fare evasion. The default fare is the myki Money 2 hour fare for the relevant zone or zones. The concession discount (50 per cent) for customers using a Concession myki is applied.

On V/Line commuter train services the conductor may reset the default fare up to the 2 hour fare for the zones of the entire route of the service in which the customer is travelling.

However, for a rail replacement coach service for any of these services that departs from the coach terminal at Southern Cross Railway Station, when a customer touches on at the myki readers at that terminal, the default fare will be the 2 hour fare for the longest route of those services (Zone 1-13).

Customers who fail to touch off will not receive the benefit of any off-peak discounts that would otherwise have been applicable.

The system will recognise a failure to touch off by the next touch immediately following a touch on being:

- on a different mode of transport from the touch on;
- on a different vehicle (tram or bus) from the touch on;
- after the expiry of the touch on period referred to earlier in this chapter.

Where a customer fails to touch off and a default fare is payable, it will be deducted from the myki Money balance at the next touch on. If this results in a negative balance, the customer will be unable to successfully touch on and must top up their myki Money to a balance of at least \$0.00 to travel.

Where no product existed for the trip to which the default fare applies, the default fare will create a product for the appropriate zone(s) based on the time of the touch on to which the default fare applies, and permit travel until the expiry of this product.

The amount of any default fare deducted will count towards a daily cap for the day on which the touch on took place.

Notwithstanding anything in the above paragraphs under this heading, if –

- (a) a customer touches on at a railway station and fails to touch off; and
- (b) the customer touches on again on a tram or a bus less than two hours after the original touch on (modified or extended in accordance with the rules in Chapter 5); and
- (c) either touch on occurs in Zone 1 –

a default fare will not be charged for the first journey and the system will perform a normal touch off for that journey based on the location of the second touch on and charge a normal fare for that journey.

In the event that no operational myki reader is available for a customer to touch off, the customer should contact the PTV call centre on **1800 800 007** for a reimbursement of any amount charged in excess of the correct myki Money fare.

## Metropolitan services default fares

Service	Full fare	Concession	2 hour product created on myki
TRAIN			
Railway stations in Zones 1 or 2	4.40	2.20	Zone 1 + 2
TRAM			
All trams	4.40	2.20	Zone 1
BUS			
Metropolitan bus	2 hour myki Money fare between where a customer boards and the zone at the end of the service.		All zones between and including the zone where the customer touches on and the zone at the end of the service.

#### V/Line train services default fares

The conductor will reset the default fare for each customer's myki to reflect the end of the commuter train services zone boundary or Zone 1, depending on the direction of travel.

To ensure the customer is charged the lowest fare, they must touch off in accordance with the conditions earlier in this chapter relating to touching off a myki. If the customer does not touch off, the default fare will be applied.

V/Line train service*	Maximum default fare	
	Full fare	Concession
Ballarat line	22.20	11.10
Bendigo line	33.40	16.70
Geelong line	13.40	6.70
Seymour line	17.80	8.90
Traralgon line	31.20	15.60

<sup>\*</sup> For a rail replacement coach service for any of these services that departs from the coach terminal at Southern Cross Railway Station, the default fare is \$32.60 (full fare) or \$16.30 (concession).

## Regional bus default fares

Regional bus	Maximum default fare	
	Full fare	Concession
One zone bus route	2.40	1.20
Two zone bus route	3.40	1.70
Three zone bus route	5.20	2.60
Four zone bus route	6.80	3.40
Five zone bus route	7.80	3.90
Six zone bus route	9.80	4.90
Seven zone bus route	12.00	6.00
Eight zone bus route	13.40	6.70
Nine zone bus route	15.60	7.80
Ten zone bus route	17.80	8.90
Eleven zone bus route	19.60	9.80
Twelve zone bus route	22.20	11.10

#### Default fares - myki Pass

Customers using a myki with a myki Pass will not be charged a default fare unless they are commencing their journey outside the zone(s) for which their pass is valid.

Normal myki Money rules apply for travel outside the zone(s) covered by the pass (including default fares).

If the customer wants to travel beyond the zone(s) covered by the myki Pass, they should ensure there is a sufficient myki Money balance recorded on their card to cover the additional travel.

#### Failure to touch on

Where a customer attempts to touch off but did not touch on in accordance with the conditions earlier in this chapter relating to touching on a myki, the touch will be processed by the system as a touch on. In this case a default fare may subsequently be charged.

If a default fare is charged, the customer will not receive the benefit of any off-peak discount that would otherwise have been applicable.

A customer who has not touched on in accordance with the conditions earlier in this chapter relating to touching on a myki will not be able to exit via the ticket barriers at railway stations and must see a member of staff for assistance. A customer who did not touch on in accordance with the conditions earlier in this chapter must, at the request of an authorised person, touch on at the ticket barrier and may subsequently be charged a default fare.

Note: that if a myki is not touched on it is not valid for travel and the customer may be fined.

#### PASSBACK AND CHANGE OF MIND

**Passback** is a time period following touch on or touch off, during which time a myki presented at a myki reader will be rejected. This will prevent a customer inadvertently touching off (or on) again immediately.

- On board trams passback is 5 seconds.
- On board buses passback is 30 seconds.
- At railway stations without ticket barriers passback is 30 seconds.
- At railway stations with ticket barriers passback is 5 seconds.

At a railway station with ticket barriers, a ticket may only be touched off at the paid area side of the barrier. If a customer touches on at a ticket barrier and does not pass through the barrier at the time the ticket is touched on, the customer will not be able to use the myki to touch on or enter through the barrier.

**Change of mind** is a second time period beginning immediately after the end of the passback period (after touch on only). This allows customers using a myki at a railway station to change their mind and touch off within the change of mind period without paying a myki Money fare if they have not actually used a service.

At all railway stations change of mind ends 15 minutes after touch on.

There is no change of mind period on buses and trams.

#### **CHAPTER 9: MYKI ZONES**

#### **ZONES**

For the purposes of the conditions contained in this manual, the routes of public transport services on which myki can be used are divided into zones, and fares are based on the zones in which travel occurs.

The zones for Melbourne trains are defined by the Melbourne train network map. The zones for trams are indicated by the Melbourne tram network map. These maps are shown in this chapter.

The zones for Melbourne buses are defined in this chapter under the heading 'Melbourne bus zones'.

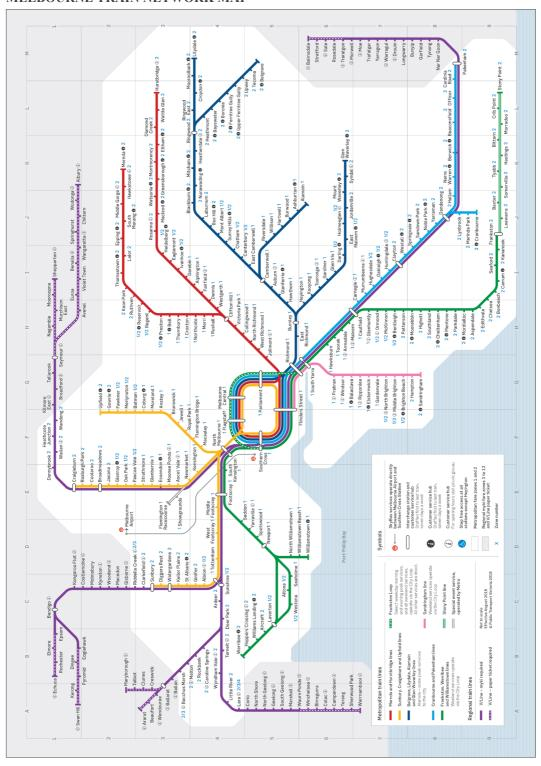
The zones in regional areas are based on –

- (a) the tables under the headings 'Metropolitan bus routes extending outside the Melbourne metropolitan area' and 'Other bus routes' in this chapter; and
- (b) the maps shown in this chapter under the heading 'myki on the regional town bus network'; and
- (c) the map shown in this chapter under the heading 'Regional train myki zones map'.

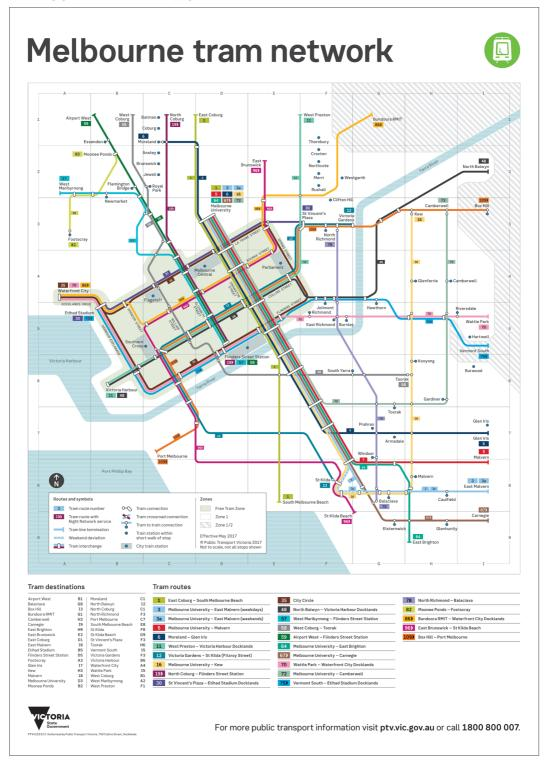
When a customer uses myki Money, zones will automatically be taken into account and the correct fare calculated.

If a customer uses a myki Pass, the pass must be valid for travel in the relevant zone(s).

## MELBOURNE TRAIN NETWORK MAP



#### MELBOURNE TRAM NETWORK MAP



## FREE TRAM ZONE MAP



# FREE TRAM ZONE STOP TABLE

Free Tram Zone between these tram stops				
Tram route	Boundary tram stop		Boundary tram stop	
1	Melbourne Central Station	Stop 8	Federation Square	Stop 13
3	Melbourne Central Station	Stop 8	Federation Square	Stop 13
3a	Melbourne Central Station	Stop 8	Federation Square	Stop 13
5	Melbourne Central Station	Stop 8	Federation Square	Stop 13
6	Melbourne Central Station	Stop 8	Federation Square	Stop 13
8	Melbourne Central Station	Stop 8	Federation Square	Stop 13
11	Spring Street & Collins Street	Stop 8	Victoria Harbour	Tram terminus
12	Spring Street & Collins Street	Stop 8	Batman Park	Stop 124
16	Melbourne Central Station	Stop 8	Federation Square	Stop 13
19	Queen Victoria Market	Stop 7	Elizabeth Street	Tram terminus
30	Victoria Parade & Nicholson Street	Stop 10	Etihad Stadium	Tram terminus
48	Spring Street & Flinders Street	Stop 8	Victoria Harbour	Tram terminus
55	Victoria Street & Peel Street	Stop 10	Flinders Street & Queens Bridge Street	Stop 1
57	Peel Street & Victoria Street	Stop 8	Elizabeth Street	Tram terminus
59	Queen Victoria Market	Stop 7	Elizabeth Street	Tram terminus
64	Melbourne Central Station	Stop 8	Federation Square	Stop 13
67	Melbourne Central Station	Stop 8	Federation Square	Stop 13
70	Russell Street & Flinders Street	Stop 6	Docklands Drive	Tram terminus
72	Melbourne Central Station	Stop 8	Federation Square	Stop 13
75	Spring Street & Flinders Street	Stop 8	Etihad Stadium	Tram terminus
86	Parliament Station & Nicholson Street	Stop 10	Docklands Drive	Tram terminus
96	Parliament Station & Nicholson Street	Stop 10	Batman Park	Stop 124
109	Spring Street & Collins Street	Stop 8	Batman Park	Stop 124

#### **MELBOURNE BUS ZONES**

Maps showing the bus routes specified below are available for inspection at PTV Hubs, on the PTV website **ptv.vic.gov.au** or by calling PTV on **1800 800 007**.

To find the locations of zone boundaries refer to the map or list below.

## The following bus routes are entirely within Zone 1:

223, 232, 234, 235, 236, 237, 246, 251, 401, 402, 403, 404, 406, 407, 409, 431, 432, 467, 468, 472, 475, 503, 504, 505, 506, 508, 509, 510, 512, 526, 605, 606, 609.

## The following bus routes are entirely within Zone 2:

```
150, 151, 153, 160, 161, 166, 167, 170, 180, 181, 190, 191, 192, 201, 270, 271, 273, 279, 280, 281, 282, 284, 293, 295, 343, 356, 357, 358, 364, 370, 380, 381, 382, 383, 384, 385, 386, 387, 388, 389, 417, 418, 419, 421, 423, 424, 425, 426, 439, 441, 443, 453, 455, 457, 458, 459, 460, 461, 462, 481, 484, 485, 486, 487, 488, 489, 494, 495, 496, 497, 498, 511, 518, 528, 529, 532, 533, 537, 538, 540, 541, 543, 544, 554, 557, 559, 564, 569, 570, 577, 578, 579, 580, 582, 631, 663, 664, 670, 671, 672, 673, 675, 676, 677, 679, 680, 681, 682, 685, 686, 687, 688, 689, 690, 691, 693, 694, 695, 695 F, 696, 697, 699, 705, 706, 708, 709, 732, 735, 736, 737, 738, 740, 745, 745, A-D, 753, 754, 755, 757, 758, 765, 768, 770, 771, 772, 773, 774, 775, 776, 777, 778, 779, 780, 783, 789, 790, 791, 792, 795, 796, 798, 799, 813, 814, 815, 821, 823, 824, 825, 828, 831, 832, 833, 834, 835, 836, 837, 838, 839, 840, 841, 842, 843, 844, 845, 846, 847, 848, 849, 850, 857, 858, 861, 863, 885, 890, 891, 892, 893, 894, 895, 897, 898, 899, 901, 925, 926, 927, 928, 929, TeleBus 1, 2, 3, 4, 7, 8, 9.
```

The following bus routes are entirely within the overlap between Zones 1 and 2: 301, 490, 550, 551, 553, 601.

# The following bus routes are within Zone 1 and include the Zone 1/2 overlap on the portions of the route indicated:

Route	
216	Overlaps with Zone 2 for all stops along the route west of Ashley Street (Sunshine) and east of Bay Street (Brighton).
219	Overlaps with Zone 2 for all stops along the route west of Ashley Street (Sunshine).
220	Overlaps with Zone 2 for all stops along the route west of and including Duke Street (Sunshine).
250	Overlaps with Zone 2 for all stops along the route north-east of and including Bell Street (Heidelberg West).
350	Overlaps with Zone 2 for all stops along the route north of and including Bell Street (Heidelberg West).
410	Overlaps with Zone 2 for all stops along the route west of Caroline Chisholm College and south of Duke Street/Hampshire Road intersection (Braybrook).
411	Overlaps with Zone 2 for all stops along the route west of and including Pier Street (Altona).
412	Overlaps with Zone 2 for all stops along the route west of and including Pier Street (Altona).
414	Overlaps with Zone 2 for all stops along the route west of and including Grieve Parade (Brooklyn).
415	Overlaps with Zone 2 for all stops along the route west of and including Pier Street (Altona).
465	Overlaps with Zone 2 for all stops along the route west of Knighton Avenue (Airport West).
471	Overlaps with Zone 2 for all stops along the route west of and including Duosa Road (Altona North).

Route	
501	Overlaps with Zone 2 for all stops along the route between Airport West Shoppingtown and Niddrie terminus.
527	Overlaps with Zone 2 for all stops along the route north of and including Gaffney Street (Pascoe Vale).
534	Overlaps with Zone 2 for all stops along the route south of Sydney Road (Coburg).
546	Overlaps with Zone 2 for all stops along the route north of Banksia Street (Heidelberg).
548	Overlaps with Zone 2 for all stops along the route north of Bell Street (Heidelberg Heights).
549	Overlaps with Zone 2 for all stops along the route north of Bell Street (Heidelberg West).
567	Overlaps with Zone 2 for all stops along the route north of and including Murray Road (Preston).
625	Overlaps with Zone 2 for all stops along the route east of and including Poath Road (Hughesdale).
626	Overlaps with Zone 2 for all stops along the route south of and including North Road (Ormond).
630	Overlaps with Zone 2 for all stops along the route east of and including Ormond Railway Station.

# The following bus routes are within Zone 2 and include the Zone 1/2 overlap on the portion of the route indicated:

Route	
285	Overlaps with Zone 1 for all stops along the route north, west and south of Doncaster Road/Walnut Road intersection (Balwyn North).
400	Overlaps with Zone 1 for all stops along the route south of Westgate Drive (Laverton North) and east of Kororoit Street (Sunshine) intersection.
420	Overlaps with Zone 1 for all stops along the route east of Anderson Road and Glengala Road (Sunshine) intersection.
422	Overlaps with Zone 1 for all stops along the route east of Sydney Road (Sunshine).
427	Overlaps with Zone 1 for all stops along the route east of the Forrest and Sydney Streets (Sunshine) intersection.
428	Overlaps with Zone 1 for all stops along the route east of the Wright Street and Fairburn Road (Sunshine) intersection.
456	Overlaps with Zone 1 for all stops along the route east of Sydney Street and Ballarat Road intersection (Sunshine).
478	Overlaps with Zone 1 for all stops along the route south of Westfield Drive (Airport West).
479	Overlaps with Zone 1 for all stops along the route south of Westfield Drive (Airport West).
482	Overlaps with Zone 1 for all stops along the route south of Westfield Drive (Airport West).
517	Overlaps with Zone 1 for all stops along the route west of Lower Plenty Road/Waiora Road (Heidelberg Heights).
531	Overlaps with Zone 2 for all stops along the route south of Fawkner Railway Station.

Route	
536	Overlaps with Zone 1 for all stops along the route west of Widford and Melbourne Street intersection (Glenroy).
542	Overlaps with Zone 1 for all stops along the route south of and including Clovelly Avenue (Glenroy).
555	Overlaps with Zone 1 for all stops along the route south of and including The Broadway (Reservoir).
556	Overlaps with Zone 1 for all stops along the route south of Carrol Street (Reservoir).
558	Overlaps with Zone 1 for the stop at Reservoir Railway Station.
566	Overlaps with Zone 1 for all stops along the route south of O'Connell Street (Kingsbury).
701	Overlaps with Zone 1 for all stops along the route north of and including North Road (Hughesdale) and all stops north of and including Jasper Road/Centre Road intersection (Bentleigh).
703	Overlaps with Zone 1 for all stops along the route west of Monash University (Moorabbin).
704	Overlaps with Zone 1 for all stops along the route southwest of Monash University (Clayton North).
733	Overlaps with Zone 1 for all stops along the route north of North Road (Oakleigh).
734	Overlaps with Zone 1 for all stops along the route west of Warrigal Road (Ashwood).
742	Overlaps with Zone 1 for all stops along the route west of Garnett Street/Huntingdale Road intersection (Huntingdale).
766	Overlaps with Zone 1 for all stops along the route west of Mont Albert Railway Station.
767	Overlaps with Zone 1 for all stops along the route between Warrigal Road/Waverley Road intersection (Chadstone) and North Road/Poath Road intersection (Hughesdale).
800	Overlaps with Zone 1 for all stops along the route west of and including Monash University (Clayton).
802	Overlaps with Zone 1 for all stops along the route west of and including Monash University (Clayton).
804	Overlaps with Zone 1 for all stops along the route west of and including Monash University (Clayton).
811	Overlaps with Zone 1 for all stops along the route north of Dendy Street (Brighton).
812	Overlaps with Zone 1 for all stops along the route north of Dendy Street (Brighton).
862	Overlaps with Zone 1 for all stops along the route west of and including Monash University (Clayton).
902	Overlaps with Zone 1 for all stops along the route south of Westfield Drive (Airport West).

Parts of the following bus routes are within Zone 1 and parts are within Zone 2 as indicated. Note that most of the following routes include zone overlaps with Zones 1 and 2:

Route	
200	Zone 1 applies for all stops along the route west of Kampman Street (Bulleen).  Zone 2 applies for all stops along the route east of Doncaster and Bulleen Road intersection (Balwyn North).
207	Zone 1 applies for all stops along the route west of Kampman Street (Bulleen).  Zone 2 applies for all stops along the route east of and including Bulleen and Doncaster Road intersection (Balwyn North).

Route	
215	Zone 1 applies for all stops along the route east of and including Sydney Street (Albion).
213	Zone 2 applies for all stops along the route west of and including Duke Street (Sunshine).
302	Zone 1 applies for all stops along the route west of and including Balwyn Road (Balwyn).
	Zone 2 applies for all stops along the route east of Belford Road (Kew East).
	Zone 1 applies for all stops along the route west of and including Bulleen Road (Bulleen).
303	Zone 2 applies for all stops along the route north and east of Hoddle and Truro Streets intersection (Abbotsford).
304	Zone 1 applies for all stops along the route west of Balwyn Road (Balwyn North).
304	Zone 2 applies for all stops along the route east of Belford Road (Kew East).
	Zone 1 applies for all stops along the route west of and including Bulleen Road (Bulleen).
305	Zone 2 applies for all stops along the route north and east of Hoddle and Truro Streets intersection (Abbotsford) intersection.
	Zone 1 applies for all stops along the route west of and including Bulleen Road (Bulleen).
309	Zone 2 applies for all stops along the route north and east of Hoddle and Truro Streets intersection (Abbotsford).
	Zone 1 applies for all stops along the route west of and including Bulleen Road (Bulleen).
318	Zone 2 applies for all stops along the route north and east of Hoddle and Truro Streets intersection (Abbotsford).
408	Zone 1 applies for all stops along the route east of Furlong and St Albans Road intersection (St Albans).
400	Zone 2 applies for all stops along the route south and north of Caroline Chisholm College (Braybrook).
476	Zone 1 applies for all stops along the route east of Keilor Park Drive (Keilor Park).
470	Zone 2 applies for all stops along the route west of Matthews Avenue (Niddrie).
	Zone 1 applies for all stops along the route south of Westfield Drive (Tullamarine).
477	Zone 2 applies for all stops along the route north of and including Keilor Road/Matthews Avenue (Niddrie).
	Zone 1 applies for all stops along the route east of Keilor Park Drive (Keilor Park).
483	Zone 2 applies for all stops along the route west of Matthews Avenue/Keilor Road intersection (Niddrie).
513	Zone 1 applies for all stops along the route west of Cape Street/Burgundy Street intersection (Heidelberg).
J1J	Zone 2 applies for all stops along the route east of and including Oriel Road (Heidelberg West) and north of Gaffney Street (Pascoe Vale).
530	Zone 1 applies for all stops along the route south of and including Lorne Street/Sydney Road (Fawkner).
	Zone 2 applies for all stops along the route north of Bakers Street (Coburg North).

Route		
552	Zone 1 applies for all stops along the route south of Fordham Road (Reservoir).  Zone 2 applies for all stops along the route north of Dundas Street (Thornbury).	
561	Zone 1 applies for all stops along the route west of Waiora Road (Macleod West).  Zone 2 applies for all stops north of Gaffney/Sussex Street intersection (Pascoe Vale).	
600	Zone 1 applies for all stops along the route north of and including South Road (Brighton).  Zone 2 applies for all stops along the route south of and including Bay Street (Brighton).	
612	Zone 1 applies for all stops along the route south of Whitehorse Road (Surrey Hills).  Zone 2 applies for all stops along the route north of Camberwell Road/Bowen Street intersection (Camberwell).	
623	Zone 1 applies for all stops along the route west of and including Warrigal Road (Chadstone).  Zone 2 applies for all stops along the route east of and including Chadstone Shopping Centre (Malvern East).	
624	Zone 1 applies for all stops along the route west of Homesglen TAFE (Chadstone) and west of Atherton Road and Aitkin Street intersection (Oakleigh).  Zone 2 applies for all stops along the route east of Maroo Street (Chadstone).	
822	Zone 1 applies for all stops along the route north of South Road (Bentleigh East).  Zone 2 applies for all stops along the route south of North Road (Murrumbeena).	
900	Zone 1 applies for all stops along the route west of and including Monash University Bus interchange (Clayton North).  Zone 2 applies for all stops along the route east of Warrigal Road (Hughesdale) and includes Chadstone Shopping Centre.	
903	Zone 1 applies for all stops along the route west of Dora Street (Heidelberg).  Zone 2 applies for all stops along the route east of Hannah Street (Preston).  Overlaps with Zone 1 for all stops between Elgar Road (Surrey Hills) and North Road (Bentleigh East) inclusive.  Overlaps with Zone 2 for all stops between Western Ring Road/McIntyre Rd (Sunshine North) and Somerville Road/McDonald Road (Brooklyn) inclusive.	
905	Zone 1 applies for all stops along the route west of and including Bulleen Road (Bulleen).  Zone 2 applies for all stops along the route north and east of Hoddle and Truro Streets intersection (Abbotsford).	
906	Zone 1 applies for all stops along the route west of and including Bulleen Road (Bulleen).  Zone 2 applies for all stops along the route north and east of Hoddle and Truro Streets intersection (Abbotsford).	
907	Zone 1 applies for all stops along the route west of and including Bulleen Road (Bulleen).  Zone 2 applies for all stops along the route north and east of Hoddle and Truro Streets intersection (Abbotsford).	

Route	
908	Zone 1 applies for all stops along the route west of and including Bulleen Road (Bulleen).
	Zone 2 applies for all stops along the route north and east of Hoddle and Truro Streets intersection (Abbotsford).
922	Zone 1 applies for all stops along the route north of and including South Road (Brighton).
	Zone 2 applies for all stops along the route south of and including Bay Street (Brighton).
923	Zone 1 applies for all stops along the route north of and including South Road (Brighton).
	Zone 2 applies for all stops along the route south of and including Bay Street (Brighton).

# METROPOLITAN BUS ROUTES EXTENDING OUTSIDE THE MELBOURNE METROPOLITAN AREA

The routes listed below extend beyond Zones 1 and 2. Most of these routes include zone overlaps.

Route		
683	Overlaps with Zone 3 for all stops along the route east of Wickhams Road (Launching Place).	
781	Overlaps with Zone 3 for all stops along the route south of Main Street (Mornington).	
782	Zone 2 applies west of Stanley Road (Flinders).	
	Zone 3 applies south of Stanley Road (Flinders).	
784	Overlaps with Zone 3 for all stops along the route south of Main Street (Mornington).	
785	Overlaps with Zone 3 for all stops along the route south of Main Street (Mornington).	

## Part of the following bus route is within Zone 3 and part is within Zone 4 as indicated:

Route	
787	Zone 3 applies for all stops along the route north of Brendel Street (Rosebud).
	Zone 4 applies for all stops along the route north of Leichardt Street (McCrae).

The following bus route is entirely in the overlap between Zones 3 and 4:

886

The following bus route is entirely within Zone 4:

786

#### OTHER BUS ROUTES

Route	
684	Zone 1 applies for all stops along the route west of Bulleen Road (Bulleen).
	Zone 2 applies for all stops along the route west of Goondah Lane (Healesville) and east of Truro Street (Abbotsford).
	For zones of all stops along the route east of Maroondah Highway/Goondah Lane (Healesville), see the Eildon to Melbourne map in this chapter.
788	Zone 2 applies east of Bruce Road (Mount Martha).
	Zone 3 applies south of Main Street (Mornington) and east of Brendel Street (Rosebud West).
	Zone 4 applies west of Lonsdale Street (McCrae).
887	Zone 2 applies for all stops along the route north of Ellerina and Bruce Road intersection (Mount Martha).
	Zone 3 applies for all stops along the route west of Main Street (Mornington).

#### NIGHT BUS NETWORK ROUTES

The Night network provides public transport services throughout Friday and Saturday nights. To find the location of zone boundaries for Night Bus network routes, refer to the paragraphs and tables below.

In the following tables, a reference to all stops along a route to a particular bus stop means all stops along the route to that bus stop from the starting point of that route. A reference to all stops along a route from a particular bus stop means all stops along that route from that bus stop to the end of the route.

Unless specified, the starting point for all bus routes is the Melbourne CBD.

The following bus routes are entirely within Zone 2

943, 953, 963, 964, 965, 967, 981, 982.

Parts of the following bus routes are within Zone 1 and parts are within Zone 2 as indicated. Note that most of the following routes include zone overlaps with Zones 1 and 2.

Zone 1 applies for all stops along the route from Melbourne to Gee Street/McIntyre Road (Sunshine).
Zone 2 applies for all stops along the route from Stuart Street (Sunshine North) to the end of the route.
Zone 1 applies for all stops along the route from Melbourne to Gee Street/McIntyre Road (Sunshine).
Zone 2 applies for all stops along the route from Stuart Street (Sunshine North) to the end of the route.
Zone 1 applies for all stops along the route from Melbourne to Seaholme Railway Station (Seaholme).
Zone 2 applies for all stops along the route from Altona Railway Station (Altona) to the end of the route.
Zone 1 applies for all stops along the route from Melbourne to Tarran Street (Laverton).
Zone 2 applies for all stops along the route from Tarran Street (Laverton) to the end of the route.

S 116

Route	
952	Zone 1 applies for all stops along the route from Melbourne to Dromana Avenue (Airport West).  Zone 2 applies for all stops along the route from Dromana Avenue (Airport West) to the end of the route.
955	Zone 1 applies for all stops along the route from Melbourne to La Trobe University (Bundoora).  Zone 2 applies for all stops along the route from The Mall (Heidelberg West) to the end of the route.
961	Zone 1 applies for all stops along the route from Melbourne to Sandra Street (Bulleen).  Zone 2 applies for all stops along the route from Sandra Street (Bulleen) to the end of the route.
966	Zone 1 applies for all stops along the route from Melbourne to Greythorn Shopping Centre (Balwyn North).  Zone 2 applies for all stops along the route from Greythorn Shopping Centre (Balwyn North) to the end of the route.
969	Zone 1 applies for all stops along the route from Melbourne to Warrigal Road (Oakleigh).  Zone 2 applies for all stops along the route from Warrigal Road (Oakleigh) to the end of the route.
978	Zone 1 applies for all stops along the route from Elsternwick Railway Station to Monash University (Clayton).  Zone 2 applies for all stops along the route from Ormond Railway Station to the end of the route.
979	Zone 1 applies for all stops along the route from Elsternwick Railway Station to Wards Grove/Centre Road (Bentleigh East).  Zone 2 applies for all stops along the route from Warrigal Road (Oakleigh South) to the end of the route.

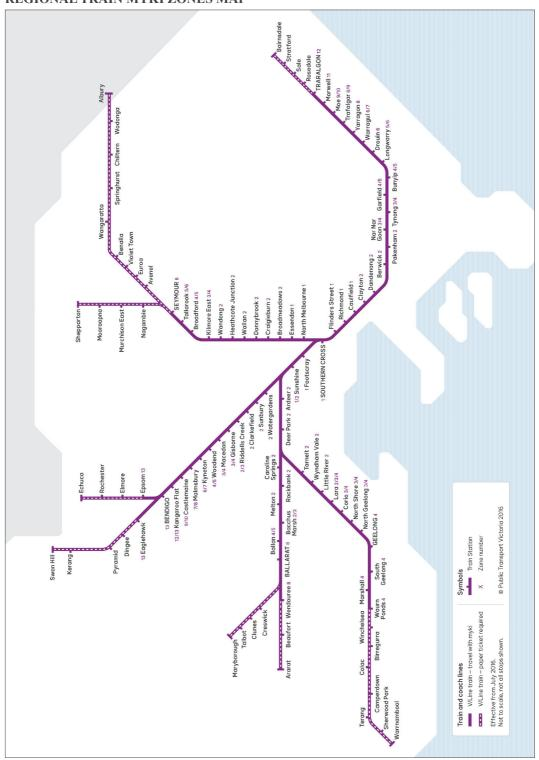
# The following bus route is within Zone 1 and parts are within Zone 1/2 overlap as indicated.

Route	
951	Zone 1 applies for all stops along the route from Melbourne to Glenroy Railway Station (Glenroy).
	Zone 2 applies for all stops along the route from Gaffney Street (Pascoe Vale) to the end of the route.

# Parts of the following bus route is within Zone 2 and parts are within Zone 3 as indicated.

Route	
970	Zone 2 applies for all stops along the route from Carrum Railway Station (Carrum) to Forest Road (Mount Martha).
	Zone 3 applies for all stops along the route from The Bays Hospital (Mornington) to the end of the route.

## REGIONAL TRAIN MYKI ZONES MAP

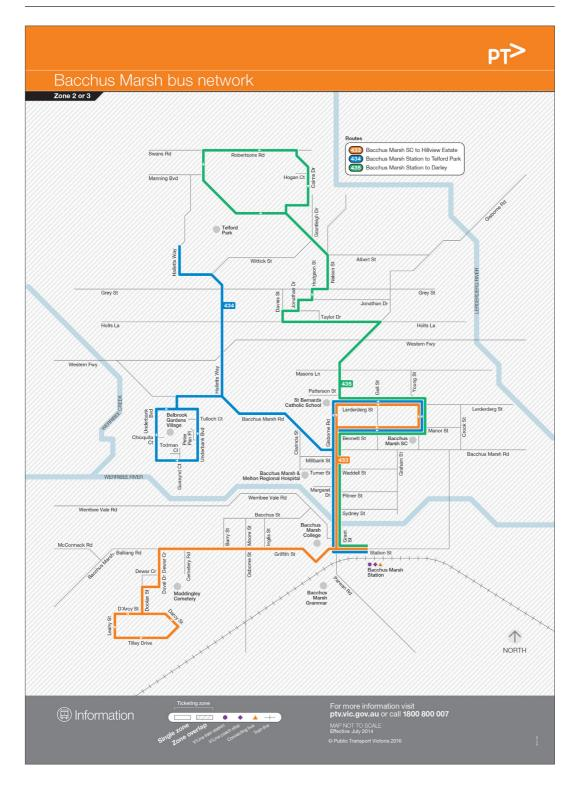


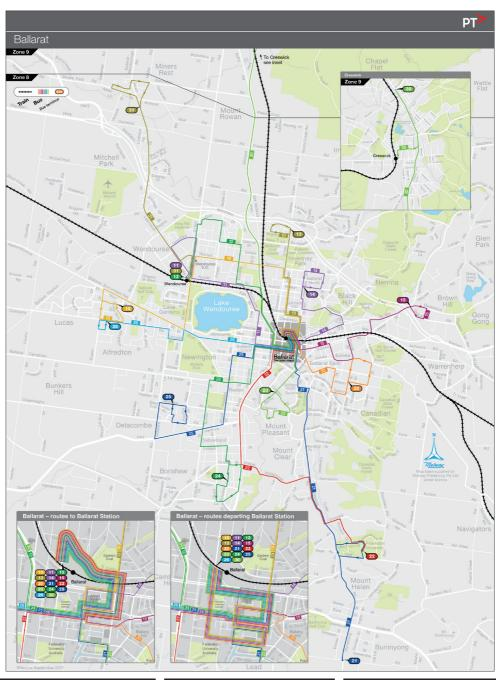
## MYKI ON THE REGIONAL TOWN BUS NETWORK

The following regional town bus networks are included in the myki ticketing system and located in the zones listed below. Zone overlaps are present in some towns. For further information on other regional town bus networks, call **1800 800 007** or go to **ptv.vic.gov.au** 

Regional town	Zone(s)
Bacchus Marsh	2/3
Ballarat	8/9
Bellarine	4/5
Bendigo	13
Churchill	11
Geelong	4/5
Kilmore	3
Moe	10
Mornington Peninsula	2 – 4
Morwell	11
Seymour	6/7
Traralgon	12/13
Wallan	2
Warragul	6/7

The following pages show zone maps for regional town bus services on which myki is enabled. These maps are correct at the time of printing. For the most up-to-date maps, visit **ptv.vic.gov.au** 





#### Routes

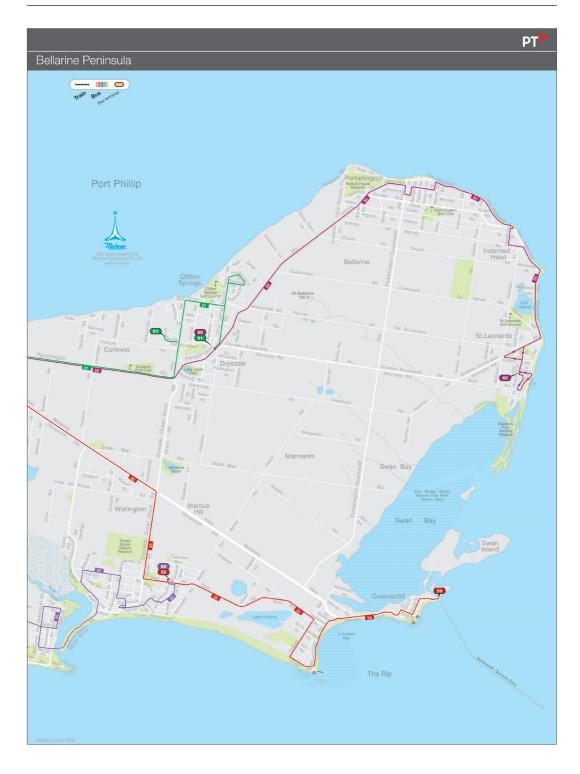
- Ballarat Station Alfredton via
- Wendouree
- Ballarat Station Wendouree Station via Howitt St
- Ballarat Station Wendouree Station via Forest St
- 13 Ballarat Station Invermay Park
- 14 Ballarat Station Black Hill

#### Routes

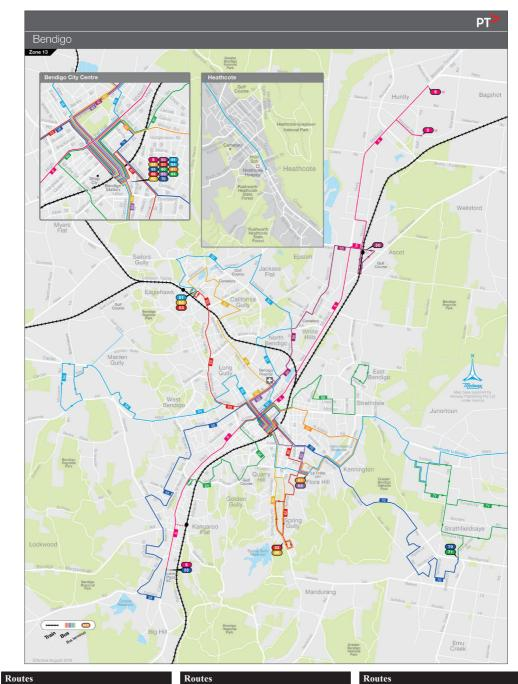
- 15 Ballarat Station Brown Hill
- 20 Ballarat Station Canadian
- Ballarat Station Buninyong via Federation University
- Ballarat Station Federation University via Sebastopol
- 23 Ballarat Station Mount Pleasant

#### Routes

- 24 Ballarat Station Sebastopol
- 25 Ballarat Station Delacombe
- 26 Ballarat Station Alfredton
- 30 Ballarat Station Creswick



S 116



#### Huntly - Kangaroo Flat via Bendigo Station

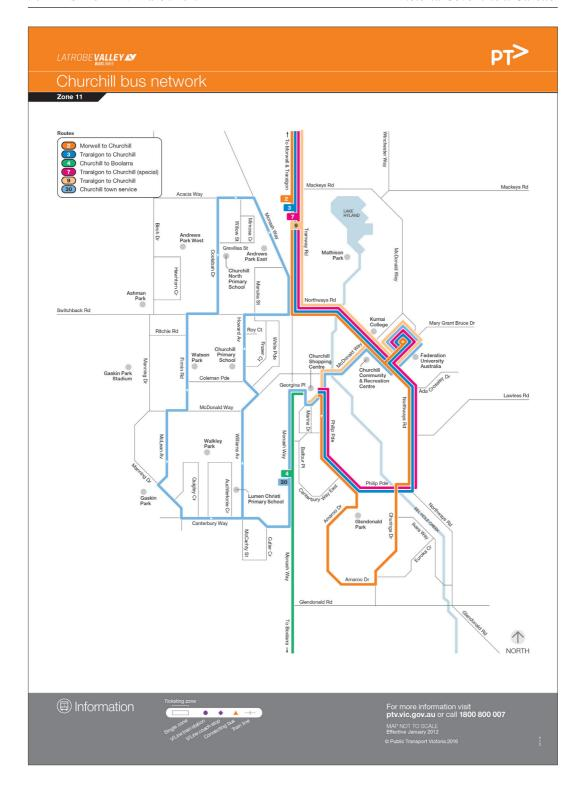
- Bendigo Station Epsom Station via Goynes Rd
- Bendigo Station Eaglehawk via Jackass **(51)**
- Bendigo Station Eaglehawk via Arnold St
- Bendigo Station Eaglehawk via Eaglehawk Rd

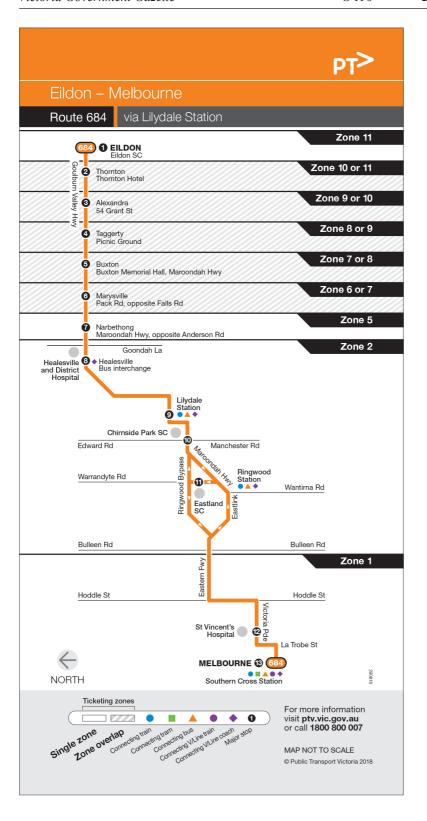
# Routes Bendigo Station - Maiden Gully via

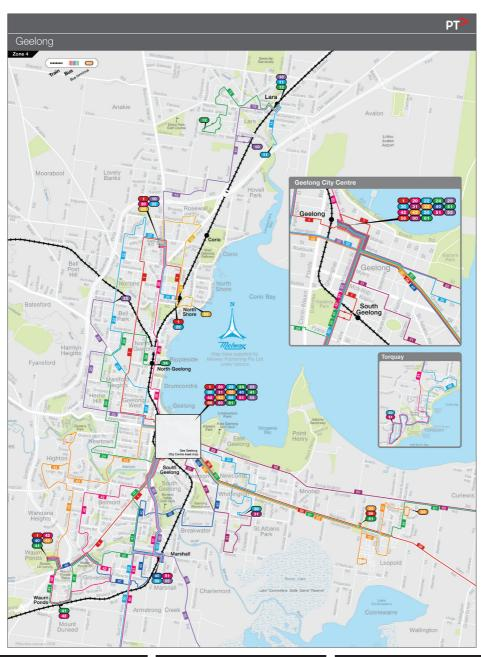
- Benuigo Calder Hwy
- 55 Bendigo Station Kangaroo Flat via Golden Square
- Bendigo Station East Bendigo via Strickland Rd
- Bendigo Station La Trobe University via Strathdale
- Bendigo Station Spring Gully via Bendigo Station Cr La Trobe University

# Routes

- Bendigo Hospital La Trobe University via Bendigo Station
- Bendigo Station Golden Square via Quarry Hill
- Bendigo Station Spring Gully via Carpenter St
- Rennington Bendigo Station - Strathfieldsaye via







# Routes

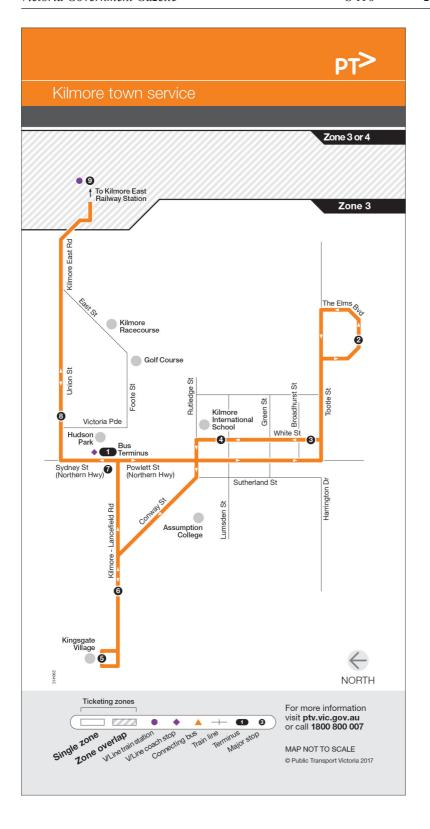
- North Shore Station Deakin University via Geelong City
- 20 Geelong Station Corio SC
- Geelong Station North Shore Station via Anakie Rd
- Geelong Station North Geelong Station via Newtown
- 25 Geelong Station Bell Post Hill
- Geelong Station Whittington via Newcomb

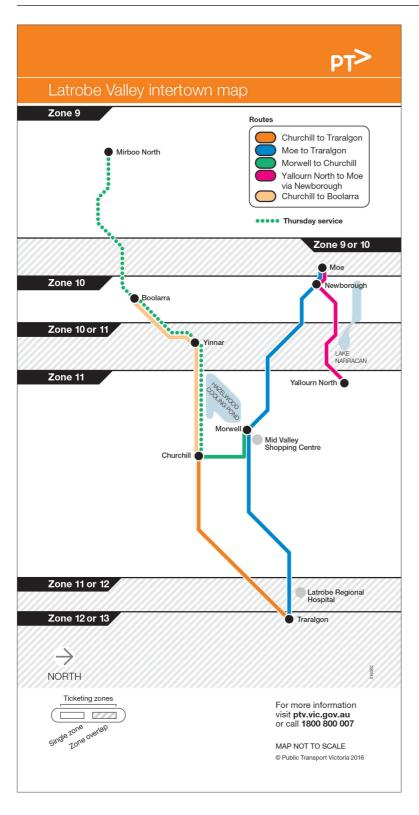
## Routes

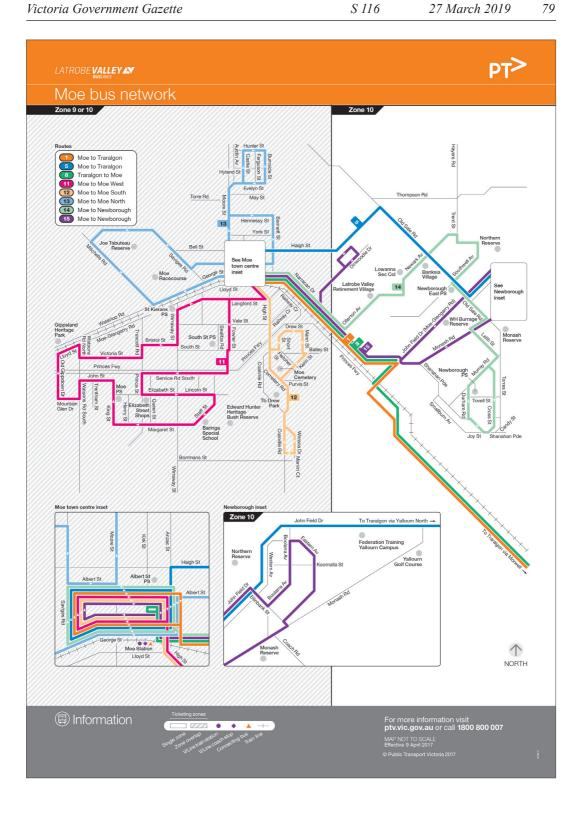
- 31 Geelong Station St Albans Park
- Carlana Station I amend
- Geelong Station Leopold
- Geelong Station Deakin University via Breakwater
- Geelong Station Deakin University via
  Grovedale
- Geelong Station Deakin University via South Valley Rd
- 43 Geelong Station Deakin University via

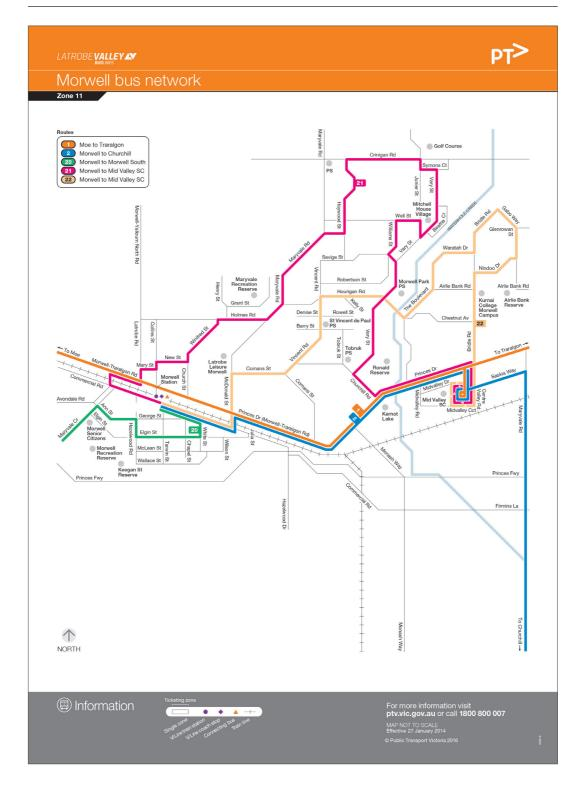
# Routes

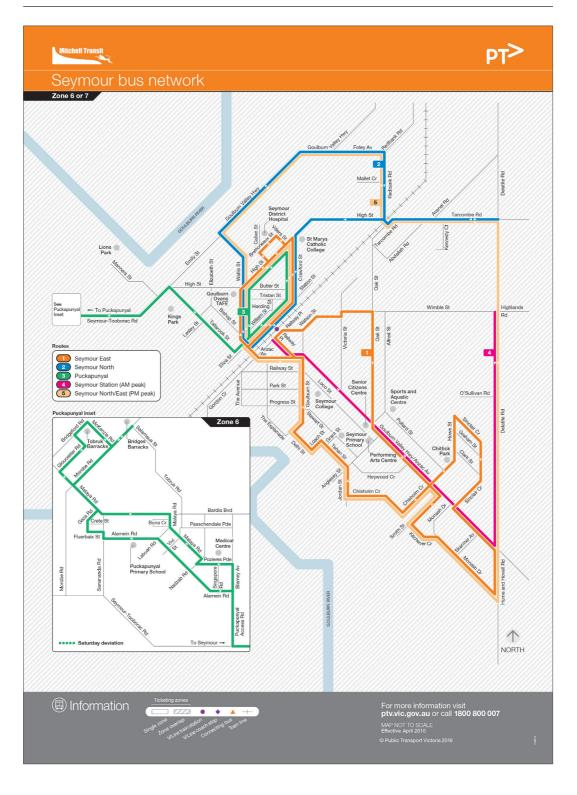
- Geelong Station Jan Juc via Marshall Station and Fischer St
- Geelong Station Jan Juc via Marshall Station
- Geelong Station Ocean Grove via Barwon Heads
- Geelong Station Queenscliff via Ocean Grove
- Geelong Station St Leonards via Portarlington
- Geelong Station Drysdale via Clifton Springs

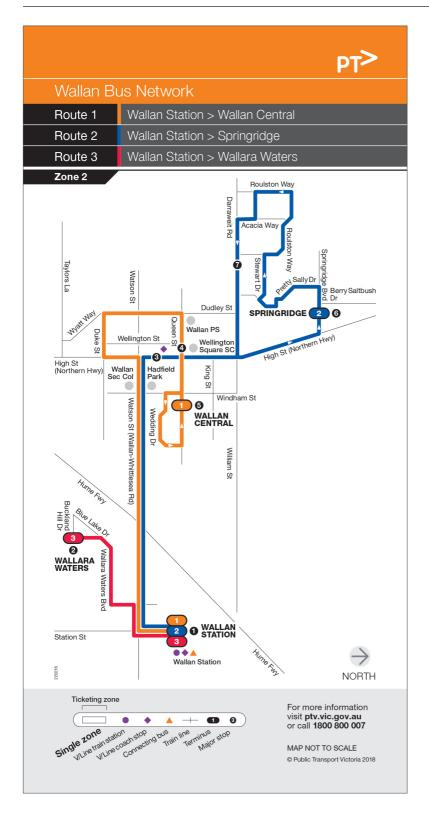


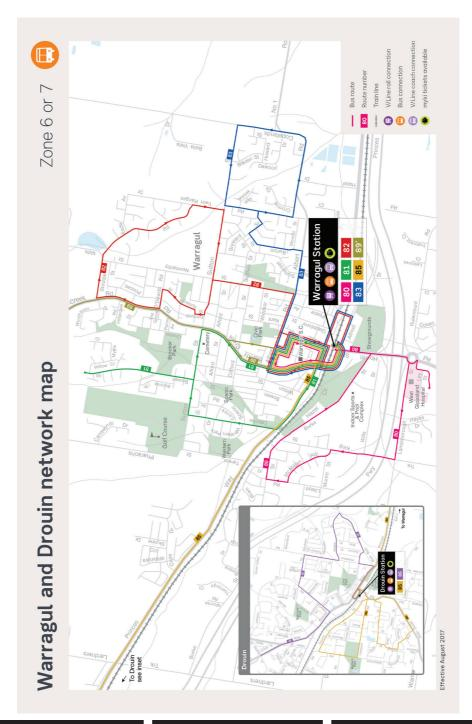












## Routes

80 Warragul Station – Warragul South via
West Gippsland Hospital

81 Warragul Station – Warragul North via
Latrobe St

Warragul Station – Warragul North via

82 Warragul Station – Warragul North via Stoddarts Rd

# Routes

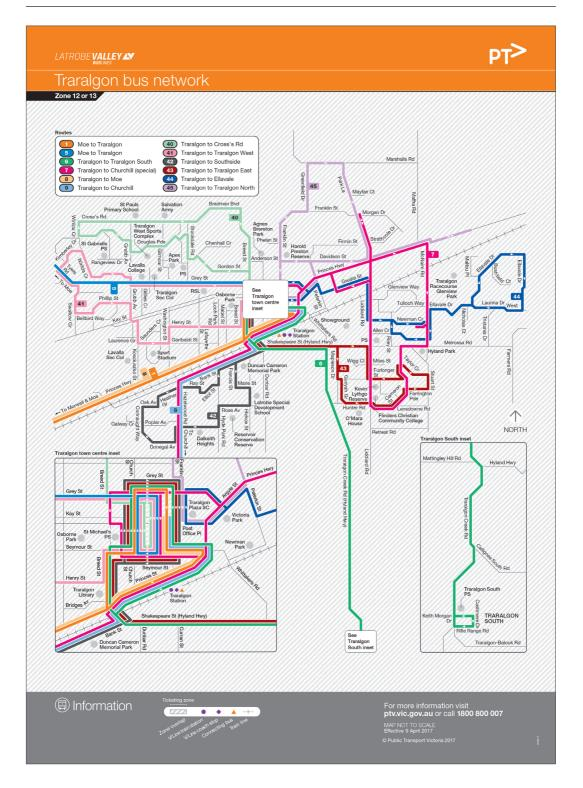
Warragul Station – Warragul East via Copelands Rd

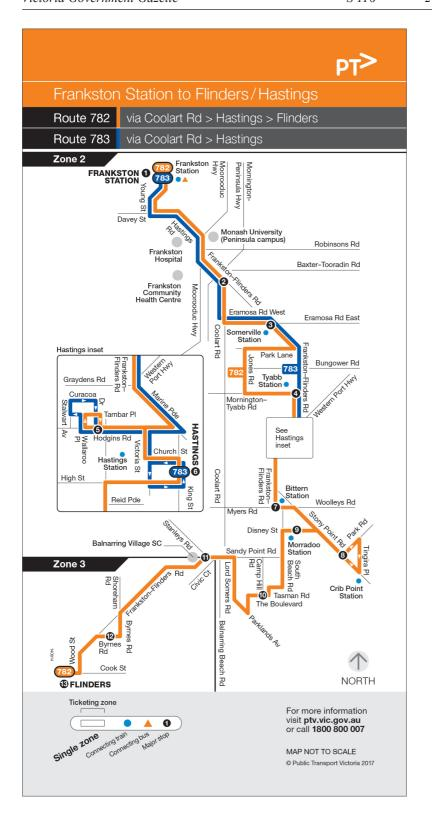
Warragul Station – Drouin Station via

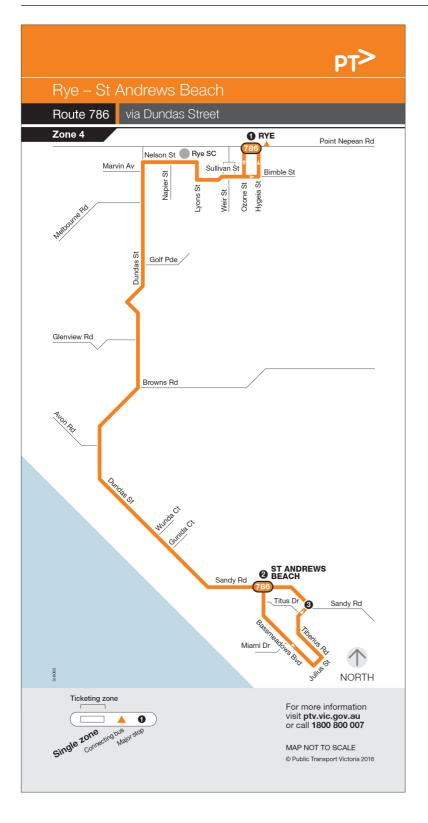
85 Drouin South

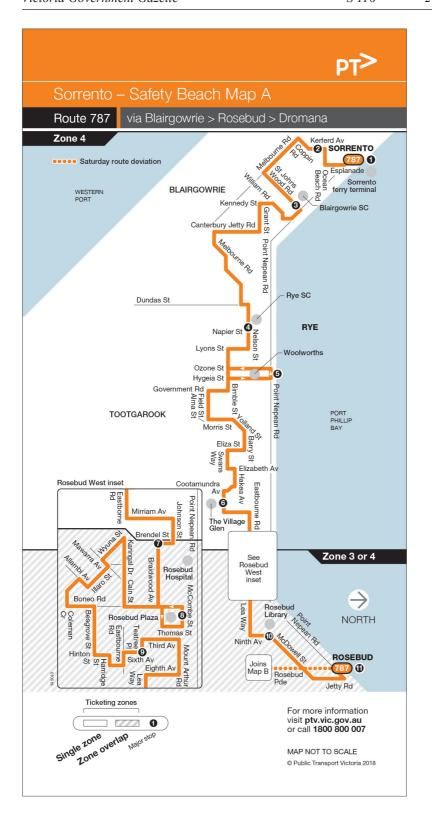
B6 Drouin Station – Drouin North via McNeilly Rd

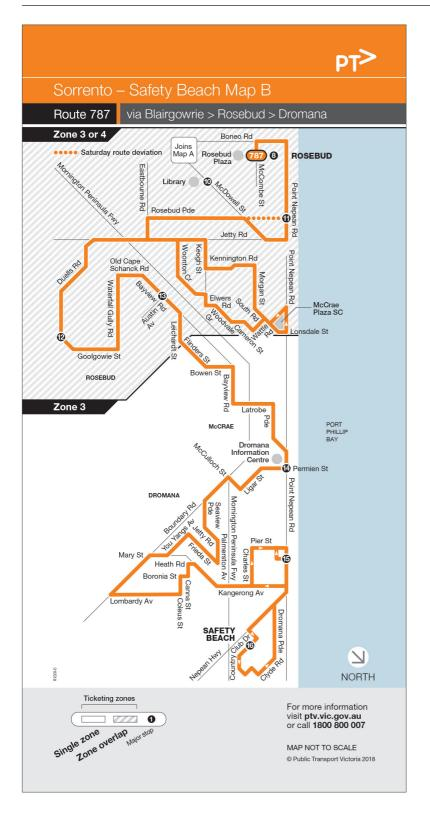
89\* Warragul Station – Noojee via Main Neerim Rd, Brandy Creek Rd

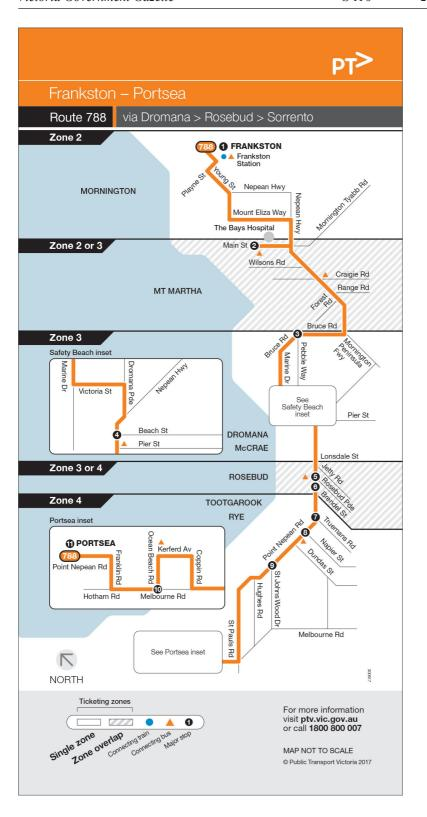


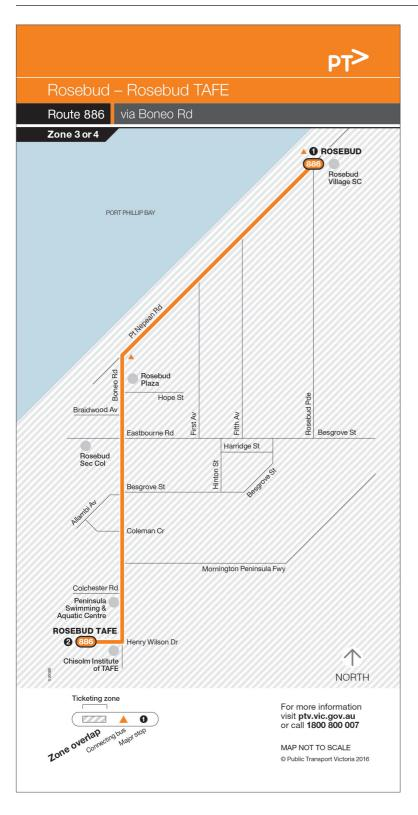












## CHAPTER 10: NON-MYKI V/LINE

# V/LINE TRAVEL

V/Line provides rail and road coach services in regional Victoria, with train services operating to the regional cities of Albury, Ballarat, Bendigo, Geelong, Seymour and Traralgon and serving other regional centres including Ararat, Echuca, Swan Hill, Sale, Bairnsdale, Warrnambool and Shepparton. V/Line road coaches connect with many rail services at major stations to provide an integrated and coordinated public transport service across Victoria.

## V/LINE TICKETS

V/Line tickets are issued in respect of, and may be used on, the regional train and coach services specified in this chapter, subject to all other relevant conditions in this manual. They also give access to metropolitan trains, trams and buses and local bus services in some regional cities.

At this stage, the myki ticketing system will not be extended to V/Line coach services or V/Line train travel beyond the myki zones shown on the Regional train myki zones map in Chapter 9. V/Net ticketing equipment will remain in service at all locations for the issue of these tickets for services for which they remain valid.

The purchase of a ticket for a V/Line train does not guarantee a seat for all or any part of the journey except where a reservation has been made on a long distance train.

V/Line tickets are either machine-printed or hand written by staff. Samples of these tickets are shown below:

## Handwritten

Date-to-date

Conductors mini Weekly







S 116



## TICKET TYPES

## Single

Allows one trip from the origin to the destination on the date printed on the ticket (until 3 am the following day). No stopovers are permitted.

## Off-peak Single

Allows one trip from the origin to the destination on the date printed on the ticket on off-peak services (until 3 am the following day). No stopovers are permitted.

Allows unlimited travel between the origin and destination on the date printed on the ticket (until 3 am the following day). For return travel on different days, purchase two Single tickets.

## **Off-peak Daily**

Allows unlimited travel between the origin and destination on the date printed on the ticket on off-peak services (until 3 am the following day). For off-peak return travel on different days, purchase two off-peak Single tickets.

## Weekly

Weekly tickets allow unlimited travel between the origin and destination printed on the ticket, on seven consecutive days.

The ticket expires seven days from the start date printed on the ticket. For example, a ticket valid from Tuesday will expire at the end of services for the following Monday (3 am on Tuesday).

## **Monthly**

Monthly tickets allow unlimited travel between the origin and destination printed on the ticket, for a month.

The ticket expires one month from the start date printed on the ticket. For example, a ticket valid for travel from 15 June will expire at the end of services for 14 July (3 am on 15 July).

A ticket first valid for travel on 30 or 31 January or on 1 February will expire on 29 February in a leap year, or on 28 February otherwise.

## Date-to-Date

Date-to-Date tickets allow unlimited travel between the origin and destination printed on the ticket, for the number of weeks nominated by the customer. The customer may purchase tickets for the following durations:

10 to 52 weeks (Full Fare/Concession/Student).

The price of the ticket is the Date-to-Date weekly rate multiplied by the number of weeks required.

# **Family Traveller**

The Family Traveller ticket allows travel on the same basis as a Single, Off-peak Single, Daily or Off-peak Daily at the choice of the customer. It can be used by an adult (full fare or concession) travelling with up to two children aged between 5 and 18 (inclusive). The fare is the fare for the ticket type chosen. During off-peak times, there is no extra charge for the children. If travelling during peak times, a charge of \$4.00 is added to the adult Single fare, or \$8.00 to the adult Daily fare (whichever applies).

All customers on the Family Traveller ticket must travel together at all times.

The Family Traveller ticket can be used for any journey on a V/Line service as long as it is not wholly in Zone 1, Zone 2 or Zones 1 + 2.

The Family Traveller ticket is not available if the adult is using a myki, free travel pass, periodical ticket or free travel youchers and is not valid for the Mansfield to Mt Buller V/Line coach service.

Each adult in a family group who is travelling with up to two children aged between 5 and 18 may purchase a Family Traveller ticket.

## Off-peak ticket conditions

Customers with off-peak tickets may not travel on weekday services scheduled to arrive in Melbourne (Southern Cross, Flinders Street, Richmond or Footscray) before 8.59 am, or depart Melbourne between 4 pm and 6 pm.

Customers holding an off-peak ticket travelling on a peak service must purchase an Off-peak to Peak Upgrade – Single Trip.

Off-peak Single and full fare Off-peak Daily tickets are valid (without time restrictions) on weekends.

On public holidays, full fare and concession off-peak tickets are valid without time restrictions.

## ADDITIONAL TICKETS

Customers travelling on a V/Line commuter train whose journeys are entirely within the myki zones shown on the Regional train myki zones map in Chapter 9 must use a myki for the entire journey.

Customers travelling on a V/Line commuter train service whose journeys include travel within the myki zones shown on the Regional train myki zones map in Chapter 9, but commence or end beyond those zones, must either –

- (a) have a single valid V/Line ticket for the entire journey; or
- (b) use a myki Pass for all or part of the journey within the myki zones and have a valid Single or Daily V/Line ticket for the remainder of the journey. (Note: myki Money cannot be used for any part of such a journey).

However, customers using Weekly, Monthly or Date-to-Date V/Line tickets may extend their journey by purchasing a Single or Daily V/Line extension ticket for the additional travel to the new location. A myki cannot be used to extend travel on these tickets. myki also cannot be used for travel on V/Line coach services.

The Single or Daily V/Line ticket referred to in the immediately preceding paragraph and in subparagraph (b) above must be purchased before the journey. If this is not possible by taking all reasonable steps before the journey, the ticket must be purchased as soon as there is a reasonable opportunity during the journey or, if there is no reasonable opportunity during the journey, at the completion of the journey.

V/Line tickets can be used on any V/Line train or coach service operating between the origin and destination printed on the ticket. A reservation is compulsory on most long distance services.

V/Line ticket holders issued outside the myki boundary with Single and Off-peak Single tickets to/from Melbourne or to/from some regional city railway stations have one hour of included travel before and after their journey in the metropolitan zone(s) or regional city network printed on their ticket. To access included travel, customers must have their tickets endorsed on arrival at a metropolitan Premium Station or at a staffed V/Line railway station.

V/Line ticket holders issued outside the myki boundary with Day Return, Off-peak Day Return, Weekly, Monthly and Date-to-Date tickets to/from Melbourne or to/from some regional city stations have included all day travel before and after their V/Line journey within the zone(s) or regional city network printed on their ticket.

Codes printed on V/Line tickets denote the included metropolitan zones or regional city bus networks as follows: Z1 + 2 = metropolitan Zone 1 + 2, Z2 = metropolitan Zone 2; BTS = Ballarat Transit Service and Bendigo Transit Service, GTS = Geelong Transit, T/Bus = Town Bus (in Moe, Morwell or Traralgon).

## WHERE TO BUY V/LINE TICKETS

Customers can purchase V/Line tickets:

- from staffed V/Line stations;
- from V/Line ticket agents;
- from selected metropolitan Premium Stations;
- by telephoning **1800 800 007**;
- online at vline.com.au.

V/Line customers who intend to, or who are required to, rely on a V/Line ticket must purchase the ticket before travel where a reasonable opportunity exists to do so. If the location where the customers board a V/Line train or coach has facilities for the purchase of tickets (e.g. a staffed V/Line railway station or a V/Line ticket agent) the customer is deemed to have had a reasonable opportunity to purchase a ticket before travel. If a customer boards at an unstaffed V/Line railway station or a roadside coach stop, they may purchase a ticket from the train conductor or coach driver.

V/Line tickets may be checked before, during or after the journey.

It is an offence to travel without a valid ticket and customers who do so risk being fined.

	Staffed V/Line station	V/Line ticket agent	Train conductor	Coach driver	Phone (1800 800 007)
TICKET					
Single*	✓	✓	✓	✓	✓
Daily*	✓	✓	✓	✓	✓
Off-peak Single*	✓	✓	✓	✓	✓
Off-peak Daily*	✓	✓	✓	✓	✓
Weekly*	✓	some			
Monthly*	✓	some			
Date-to-Date*	✓	some			
Family Traveller	✓				
PAYMENT METH	IODS				
Coins	✓	✓	#✓	#✓	
Notes	✓	✓	#✓	#~	
EFTPOS	✓	some			
Credit cards**	✓	some			✓

Conductors and coach drivers only carry limited amounts of cash.

# **CALCULATING V/LINE TICKET FARES**

To find out the price of a V/Line ticket the following steps normally apply:

- calculate the number of charging units between the origin and destination;
- choose a ticket type;
- determine the fare based on the ticket type and the number of charging units using the table in this chapter;
- add an upgrade to First class if available.

# CALCULATING CHARGING UNITS

Ticket prices are based on the shortest route between a customer's origin and destination, unless they choose to take a less direct route.

# Regional location to/from Zone 1

For travel between a regional location and Zone 1, look up the letter code for the regional location (see 'Melbourne to' Charging Units table in this Chapter) and look up the fare in the V/Line Fare Table.

<sup>\*</sup> V/Line tickets are not available for purchase for travel entirely within the myki zones.

<sup>\*\*</sup> Visa or MasterCard

# V/LINE CHARGING UNITS FOR LONG DISTANCE STATIONS



For more charging unit information see further in this chapter.

# Regional location to/from Zone 2 (on same line)

For travel between a regional location and a station in Zone 2 before entering Zone 1 on the same line, find the number of charging units for the journey to Melbourne and then subtract 50 charging units.

# Regional location to/from another regional location (on same line)

The number of charging units between regional locations on the same line can be calculated by subtracting the charging units to Melbourne for the destination location from the charging units to Melbourne of the origin location and rounding up to the next number of charging units in the table (10, 20 or 50 charging units as shown in the examples below):

## Example 1 Echuca to Kyneton

Melbourne to Echuca = 220 charging units

Melbourne to Kyneton = 92 charging units

220 units minus 92 units = 128 charging units

Round up to nearest 10 = 130 charging units

## Example 2 Albury to Seymour

Melbourne to Albury = 320 charging units

Melbourne to Seymour = 99 charging units

320 units minus 99 units = 221 charging units

Round up to nearest 20 = 240 charging units

# Regional location to/from another regional location (on different line)

The number of charging units between regional locations on different lines can be calculated by adding their charging units to Melbourne and rounding up to the next number of charging units in the table (10, 20 or 50 charging units as shown in the examples below):

## Example 3 Bairnsdale to Geelong

Melbourne to Bairnsdale = 274 charging units

Melbourne to Geelong = 73 charging units

274 units plus 73 units = 347 charging units

Round up to the nearest 20 = 360 charging units

## Example 4 Wangaratta to Lara

Melbourne to Wangaratta is 234 charging units

As Lara is located in Zone 2, travel between Melbourne and Lara is included in the Wangaratta to Melbourne fare.

## V/LINE COACH FARES

Fares for travel between Melbourne and a regional location on a single V/Line coach are calculated using the same method as for V/Line train travel between Melbourne and a regional location (see above).

For coach fares between two regional locations, contact PTV on 1800 800 007 or visit vline.com.au

## FIRST CLASS TRAVEL

V/Line provides First class seating on selected train services (see timetable for details), particularly on long distance services. First class seating is not available on coaches.

First class seating is only available on long distance services that travel to and from Albury, Bairnsdale, Shepparton, Swan Hill and Warrnambool and seats must be reserved.

## Reserving First class

Customers can reserve First class seats by booking in advance through V/Line railway stations, V/Line agents and selected metropolitan Premium Stations, or through the PTV call centre on 1800 800 007 or online at vline.com.au

Bookings on long distance services are opened 100 days in advance and remain open until the time of departure. Advance booking is encouraged to ensure a First class seat.

#### First class fares

The First class fare is based on an Economy fare and a First class upgrade fee. First class tickets may be purchased wherever V/Line tickets are sold. Customers can also use a First class 'multi card' to upgrade from Economy to First class.

It is important that customers pay the First class fare before boarding. The upgrade can be bought along with the Economy ticket, or separately before travel. Conductors only sell First class upgrades to customers boarding at unstaffed stations.

#### First class ticket



The First class upgrade fee is the same for all ticket types, and applies to full and concession fares.

# First class upgrades for regular travellers (Multi Cards)

To obtain a discounted first class upgrade fare, regular First class travellers, including people with periodical tickets, can purchase a First class upgrade multi card which includes:

- 10 First class upgrades for journeys that are less than 100 charging units or;
- 5 First class upgrades for journeys that are greater than 100 charging units.

For customer convenience these upgrade cards are undated and are clipped by the conductor on board to validate the First class journey at the time of travel.

Conductors will clip:

- ONE upgrade from the card for customers travelling less than 100 charging units;
- TWO upgrades for customers travelling more than 100 charging units.

2019 charging units	Single trip	10 trip multicard	5 trip multicard
< 100 c/u	4.20	37.00	_
>= 100 c/u	8.40	-	37.00



The first class upgrade is available from stations, and V/Line agents.

# Refunds on First class upgrades

Refunds on First class tickets can be claimed when First class carriages are not available due to operational changes in trains or the First class carriage is full on short distance services.

Refunds are not available for First class multi cards as the card is not clipped if the service does not run.

Customers can claim refunds from all staffed V/Line stations, V/Line agents if the ticket was sold there, or by sending the First class upgrade refund slip to:

V/Line Customer Relations

Reply Paid 5343

Melbourne, Victoria 8060

**Please note:** conductors do not provide refunds on board V/Line services.

## RESERVATIONS

Reservations are compulsory on most coach services, all Link services, all Mildura coach services, and long distance trains travelling to/from Albury, Bairnsdale, Shepparton, Swan Hill and Warrnambool. Reservations may be made wherever V/Line tickets are sold, by calling **1800 800 007** or online at **vline.com.au** 

Reservations for free pass holders and infants may be made free of charge.

## DELAYED/DISRUPTED/REPLACED SERVICES

When replacement vehicles are provided, tickets are valid on the alternative services to the same extent as they applied on the original service.

# V/LINE FARE TABLE

First class fare is a two-tier flat fee upgrade on relevant economy fare. See first-class traveller earlier in this chapter.

CHARGING UNITS NOT EXCEEDING	SING	GLE	DA	ILY	SING OFF-I		DAI OFF-I		SINO OFF-I UPGI	PEAK	DAI OFF-I UPGI	PEAK	WEE	KLY	MONT	ГНГА	DA	E TO TE ICE VEEK)
	FULL	CONC	FULL	CONC	FULL	CONC	FULL	CONC	FULL	CONC	FULL	CONC	FULL	CONC	FULL	CONC	FULL	CONC
10	2.40	1.20	4.80	2.40	2.40	1.20	4.80	2.40	0.00	0.00	0.00	0.00	22.40	11.20	94.80	47.40	21.80	10.90
20	3.40	1.70	6.80	3.40	3.40	1.70	6.80	3.40	0.00	0.00	0.00	0.00	34.00	17.00	142.80	71.40	33.00	16.50
30	5.20	2.60	10.40	5.20	4.60	2.30	9.20	4.60	0.60	0.30	1.20	0.60	46.00	23.00	155.00	77.50	35.80	17.90
40	6.80	3.40	13.60	6.80	5.20	2.60	10.40	5.20	1.60	0.80	3.20	1.60	52.00	26.00	202.40	101.20	46.60	23.30
50	7.80	3.90	15.60	7.80	5.40	2.70	10.80	5.40	2.40	1.20	4.80	2.40	54.60	27.30	215.80	107.90	49.80	24.90
60	9.80	4.90	19.60	9.80	6.80	3.40	13.60	6.80	3.00	1.50	6.00	3.00	68.60	34.30	262.60	131.30	60.40	30.20
70	12.00	6.00	24.00	12.00	8.40	4.20	16.80	8.40	3.60	1.80	7.20	3.60	80.00	40.00	287.60	143.80	66.20	33.10
80	13.40	6.70	26.80	13.40	9.40	4.70	18.80	9.40	4.00	2.00	8.00	4.00	89.40	44.70	319.80	159.90	73.60	36.80
90	15.60	7.80	31.20	15.60	11.00	5.50	22.00	11.00	4.60	2.30	9.20	4.60	96.20	48.10	330.20	165.10	76.00	38.00
100	17.80	8.90	35.60	17.80	12.40	6.20	24.80	12.40	5.40	2.70	10.80	5.40	104.40	52.20	347.80	173.90	80.00	40.00
110	19.60	9.80	39.20	19.60	13.80	6.90	27.60	13.80	5.80	2.90	11.60	5.80	112.60	56.30	361.20		83.20	41.60
120	22.20	11.10	44.40	22.20	15.60	7.80	31.20	15.60	6.60	3.30	13.20	6.60	122.40	61.20	378.20	189.10	87.00	43.50
130	24.40	12.20	48.80	24.40	17.00	8.50	34.00	17.00	7.40	3.70	14.80	7.40	132.20		384.20			44.20
140	26.40	13.20	52.80	26.40	18.40	9.20	36.80	18.40	8.00	4.00	16.00	8.00	141.00	70.50	400.60			46.10
150	29.00	14.50	58.00	29.00	20.40	10.20	40.80	20.40	8.60	4.30	17.20	8.60	150.40		415.20			47.80
160	31.20	15.60	62.40	31.20	21.80	10.90	43.60	21.80	9.40	4.70	18.80	9.40	158.60	79.30	425.60			49.00
170	33.40	16.70	66.80	33.40	23.40	11.70	46.80	23.40	10.00	5.00	20.00		167.20		437.20			
180	35.20	17.60	70.40	35.20	24.60	12.30	49.20	24.60	10.60	5.30	21.20	10.60	176.00	88.00	450.00	225.00		51.80
190 200	37.40 39.40	18.70	74.80 78.80	37.40 39.40	26.20	13.10	52.40 55.20	26.20	11.20	5.60	22.40	11.20	187.00 197.00	93.50 98.50	464.60			52.40
220	43.40	21.70	86.80	43.40	30.40	15.20	60.80	30.40	13.00	6.50	26.00	13.00	217.00		491.80			56.60
240	47.00	23.50	94.00	47.00	33.00	16.50	66.00	33.00	14.00	7.00	28.00		235.00		514.40			59.20
260	50.80	25.40	101.60	50.80	35.60	17.80	71.20	35.60	15.20	7.60	30.40		254.00		555.80			64.00
280	55.00	27.50	110.00		38.60	19.30	77.20	38.60	16.40	8.20	32.80		275.00		601.40			69.20
300	58.80		117.60	58.80	39.60	19.80	79.20	39.60	19.20	9.60	38.40				643.20			74.10
320	62.60	31.30	125.20	62.60	40.20	20.10	80.40	40.20	22.40	11.20	44.80	22.40	313.00	156.50	684.60	342.30	157.60	78.80
340	66.40		132.80		42.60	21.30	85.20	42.60	23.80	11.90	47.60				726.60			83.70
360	69.80	34.90	139.60	69.80	44.80	22.40	89.60	44.80	25.00	12.50	50.00	25.00	349.00	174.50	763.60	381.80	175.80	87.90
380	71.00	35.50	142.00	71.00	45.60	22.80	91.20	45.60	25.40	12.70	50.80	25.40	355.00	177.50	776.40	388.20	178.80	89.40
400	72.80	36.40	145.60	72.80	46.80	23.40	93.60	46.80	26.00	13.00	52.00	26.00	364.00	182.00	796.40	398.20	183.40	91.70
450	75.40	37.70	150.80	75.40	48.40	24.20	96.80	48.40	27.00	13.50	54.00	27.00	377.00	188.50	824.40	412.20	189.80	94.90
500	79.20	39.60	158.40	79.20	51.00	25.50	102.00	51.00	28.20	14.10	56.40	28.20	396.00	198.00	866.40	433.20	199.60	99.80
550	83.00	41.50	166.00	83.00	53.40	26.70	106.80	53.40	29.60	14.80	59.20	29.60	415.00	207.50	907.80	453.90	209.00	104.50
600	86.20	43.10	172.40	86.20	55.40	27.70	110.80	55.40	30.80	15.40	61.60	30.80	431.00	215.50	943.00	471.50	217.20	108.60
650	88.60	44.30	177.20	88.60	57.00	28.50	114.00	57.00	31.60	15.80	63.20	31.60	443.00	221.50	969.20	484.60	223.20	111.60
700	95.60	47.80	191.20	95.60	61.40	30.70	122.80	61.40	34.20	17.10	68.40	34.20	477.60	238.80	1,045.80	522.90	240.80	120.40
750	100.80	50.40	201.60	100.80	64.80	32.40	129.60	64.80	36.00	18.00	72.00	36.00	503.60	251.80	1,102.40	551.20	253.80	126.90
800	104.60	52.30	209.20	104.60	67.20	33.60	134.40	67.20	37.40	18.70	74.80	37.40	522.60	261.30	1,144.20	572.10	263.40	131.70
800+	104.60	52.30	209.20	104.60	67.20	33.60	134.40	67.20	37.40	18.70	74.80	37.40	522.60	261.30	1,144.20	572.10	263.40	131.70

# 'MELBOURNE TO' CHARGING UNITS

Melbourne to	Stop code	Charging units		Melbourne to	Melbourne to Stop code
Adelaide City	ADC			Batesford	Batesford BSD
(via Wolsley)		774		(via Geelong)	(via Geelong)
(via Murrayville)		804		(via Ballarat)	(via Ballarat)
Aireys Inlet	AII	148		Baxter	Baxter BXR
Alberton	AEN	214		Bay of Islands	Bay of Islands BAZ
Albury (NSW)	ABX	320		Bealiba	Bealiba BEI
Allendale	ALL	144		Bears Lagoon	Bears Lagoon BRL
Anderson	ANS	108		Beaufort	Beaufort BFR
Anglesea	ALS	129	Вес	echworth	echworth BHW
Annuello T/O	ANU	455	Bellbrae		BEL
Anstey	ASY	0	Bell Park		BPA
Apollo Bay	APB	220	Bells Beach T/O		BBV
Ararat	ARY	211	Belmont		BMV
Ardeer	ARR	50	Bemm River T/O		BRT
Avenel	AVN	116	Benalla		BEN
Avoca	AVC	180	Bendigo		BXG
Bacchus Marsh	ВАН	50	Berriwillock		BWC
Bairnsdale	BSJ	274	Berwick		BEK
Ballan	BLN	80	Beulah		BLX
Ballarat	BXT	119	Birchip		ВНР
Bannerton T/O	BNN	473	Birregurra		BGU
Bannockburn	BKN		Bittern		BIT
(via Geelong)		98	Blampied		BPD
(via Ballarat)		182	Bonnie Doon		BDN
Barham (NSW)	BVM	285	Boort		BOT
Barmah	BAV	210	Borung		BOU
Barooga (NSW)	BAX	252	Boundary Bend		BYB
Barraport	BPO	285	Box Hill		BXH
Bass	BAS	107	Bridgewater		BWE
Batemans Bay (NSW)	BTY	826	Bright		BIT

Melbourne to	Stop code	Charging units	Melbourne to
Brim	BRZ	368	Caulfield
Broadford	BRF	75	Charlton
Broomfield	BMD	139	Chiltern
Brunswick	BWK	0	Clarendon
Buangor	BUR	188	(via Geelon
Buffalo T/O	BFO	153	(via Ballara
Bullarto	ВТО	109	Clarkefield
Bunbartha	ВНА	239	Clayton
Bundoora (RMIT)	BDA	0	Clunes
Buninyong	BIY		Cobram
(via Geelong)		150	Coburg
(via Ballarat)		130	Cohuna
Bunyip	BYP	78	Colac
Burrumbeet	BUT	138	Colbinabbin
Byaduk	BYA	354	Coleraine
Byaduk North	BYN	363	Congupna
Cabbage Tree Creek	CBV	450	Corinella
Campbelltown	CAM	166	Corio
Camperdown	CDN	198	Corop
Canberra (ACT)	CBR		Corowa (NSW
(via Bairnsdale)		824	Cowes
(via Albury)		760	Cowwarr
Canberra City	JOC	760	Craigieburn
Cann River	CVV	521	Cranbourne
Cape Paterson	CPP	140	Creswick
Cape Woolamai	CWI	112	Crib Point
Caramut	CRU	276	Croydon
Cardigan Village	CAD	128	Culgoa
Carisbrook	CSK	173	Dadswells Brid
Caroline Springs	CSG	50	Daisy Hill
Casterton	CST	381	Dalyston
Castlemaine	CME	125	Dandenong

Melbourne to	Stop code	Charging units
Caulfield	CFL	0
Charlton	CHN	279
Chiltern	CLR	271
Clarendon	CLX	
(via Geelong)		140
(via Ballarat)		140
Clarkefield	CFD	50
Clayton	СТО	50
Clunes	CUE	156
Cobram	CRM	250
Coburg	CBU	0
Cohuna	СОН	273
Colac	XCO	153
Colbinabbin	CIV	130
Coleraine	CRE	352
Congupna	CGA	190
Corinella	CRL	99
Corio	COR	64
Corop	CRP	168
Corowa (NSW)	CWW	283
Cowes	COE	120
Cowwarr	CWV	183
Craigieburn	CRA	50
Cranbourne	CQR	50
Creswick	CRK	130
Crib Point	CPT	50
Croydon	CQQ	50
Culgoa	CLG	349
Dadswells Bridge	DAD	269
Daisy Hill	DAI	179
Dalyston	DLN	122
Dandenong	DNG	50

Melbourne to	Stop code	Charging units
Darlington	DGT	221
Darlington Point	DPT	435
Darnum	DRM	106
Dartmoor	DTR	437
Daylesford	DFD	109
Deer Park	DRP	50
Deniliquin	DNQ	240
Derrinallum	DLM	198
Devenish	DEV	222
Dimboola	DIM	362
Dingee	DIG	211
Donald	DLD	294
Donnybrook	DBK	50
Drouin	DOU	91
Dudley	DUD	127
Dunkeld	DUK	287
Dunolly	DOY	217
Durham ox	DHX	260
Eaglehawk	EAG	170
Eastern View	ESV	153
Echuca	ECA	220
Elaine	EAI	
(via Geelong)		130
(via Ballarat)		150
Elmore	EMR	173
Emu	EMU	234
Epsom	EPM	170
Essendon	ESE	0
Euroa	EOA	151
Euston	EUS	492
Everton	EVT	258
Fairhaven	FHV	149

	Stop	Charging
Melbourne to	code	units
Fish Creek	FCK	160
Five Ways	FIW	50
Flinders St	MFS	0
Flowerdale	FLE	77
Footscray	FTY	0
Foster	FOR	173
Galaquil	GLQ	378
Garfield	GAF	74
Geelong	GEX	73
Genoa	GEO	569
Gheringhap	GHP	
(via Geelong)		92
(via Ballarat)		188
Gipsy Point (NSW)	GIP	580
Girgarre	GIV	159
Gisborne	GSB	64
Glen Thompson	GTN	269
Glenburn	GEN	116
Glengarry	GGR	167
Glenloth T/O	GNT	295
Glenorchy	GCY	262
Glenrowan	GWN	219
Goorambat	GBT	212
Goornong	GNN	172
Grantville	GVV	94
Great Western	GTW	234
Griffith (NSW)	GFF	475
Grovedale	GRO	73
Guildford	GID	
(via Castlemaine)		136
(via Ballarat)		219
Gunbower	GNR	263

Melbourne to	Stop code	Charging units
Haddon	HDN	123
Halls Gap	HAG	311
Hamilton	HLT	318
Harcourt	HRC	
(via Castlemaine)		135
(via Ballarat)		240
Hastings	HST	50
Hattah	HTT	499
Hawkesdale	HWE	300
Heathcote	НСЕ	100
Heathcote Junction	HJN	50
Hexham	HXA	259
Heyfield	HEY	194
Heywood	HWD	387
Hopetoun	HTU	410
Horsham	HSM	327
Inglewood	ING	211
Inverloch	IVK	143
Irymple	IRY	559
Jam Jerrup	JAP	84
Jan Juc T/O	JJC	94
Johnsonville	JOH	305
Kalimna	KAL	337
Kalimna West	KAW	335
Kangaroo Flat	KFT	157
Kaniva	KAV	438
Kaarimba	KMA	210
Katunga	KAU	226
Kennett River	KRV	197
Kerang	KRA	289
Kiata	KIA	386
Kilcunda	KLD	116

Kilmore         KIL         63           Kilmore East         KET         63           Kinglake West         KLW         50           Koo Wee Rup         KWE         66           Koondrook         KOV         283           Koonoomoo         KOO         255           Koonwarra         KWA         137           Koroit         KRO         278           Koroit         KRO         213           Kyb         180         243           Lake Boga         LBG         330           Lake Bolac         LBC	Melbourne to	Stop code	Charging units
Kinglake West         KLW         50           Koo Wee Rup         KWE         66           Koondrook         KOV         283           Koonoomoo         KOO         255           Koonwarra         KWA         137           Koroit         KRO         278           Korong Vale         KVE         243           Korumburra         KBA         111           Kyabram         KYB         180           Kyneton         KYN         92           Lake Boga         LBG         330           Lake Bolac         LBC         227           Lake Charm         LCH         305           Lake Tyers Beach         LTB         344           Lake Tyers Beach         LTB         344           Lake Entrance         LKE         339           Lal Lal         LLV         140           Lalbert         LLB         331           Lancaster         LAR         219           Lancefield         LNI         89           Lang Lang         LAG         76           Lara         LRA         50           Lascelles         LAS         417	Kilmore	KIL	63
Koo Wee Rup         KWE         66           Koondrook         KOV         283           Koonoomoo         KOO         255           Koonwarra         KWA         137           Koroit         KRO         278           Koroit         KRO         218           Koroit         KRO         218           Kya         180         111           Kya         180         227           Lake Bolac         LBC         227           Lake Bolac         LBC         227           Lake Charm         LCH         305           Lake Tyers Beach         LTB         344           Lake Tyers Beach         LKE         339           Lal Lal         LLV<	Kilmore East	KET	63
Koondrook KOV 283 Koonoomoo KOO 255 Koonwarra KWA 137 Koroit KRO 278 Korong Vale KVE 243 Korumburra KBA 111 Kyabram KYB 180 Kyneton KYN 92 Lake Boga LBG 330 Lake Bolac LBC 227 Lake Charm LCH 305 Lake Tyers Beach LTB 344 Lakes Entrance LKE 339 Lal Lal LLV 140 Lalbert LLB 331 Lancaster LAR 219 Lancefield LNI 89 Lang Lang LAG 76 Lara LRA 50 Lascelles LAS 417 Lavers Hill LVH 269 Leawarra LWA 50 Leitchville LEI 269 Leongatha LEG 126 Lethbridge LBR (via Geelong) 104 (via Ballarat) 176	Kinglake West	KLW	50
Koonoomoo         KOO         255           Koonwarra         KWA         137           Koroit         KRO         278           Korong Vale         KVE         243           Korumburra         KBA         111           Kyabram         KYB         180           Kyneton         KYN         92           Lake Boga         LBG         330           Lake Bolac         LBC         227           Lake Charm         LCH         305           Lake Tyers Beach         LTB         344           Lakes Entrance         LKE         339           Lal Lal         LLV         140           Lalbert         LLB         331           Lancaster         LAR         219           Lancefield         LNI         89           Lang Lang         LAG         76           Lara         LRA         50           Lascelles         LAS         417           Lavers Hill         LVH         269           Leawarra         LWA         50           Leitchville         LEI         269           Leongatha         LEG         126 <td< td=""><td>Koo Wee Rup</td><td>KWE</td><td>66</td></td<>	Koo Wee Rup	KWE	66
Koonwarra         KWA         137           Koroit         KRO         278           Korong Vale         KVE         243           Korumburra         KBA         111           Kyabram         KYB         180           Kyneton         KYN         92           Lake Boga         LBG         330           Lake Bolac         LBC         227           Lake Charm         LCH         305           Lake Tyers Beach         LTB         344           Lakes Entrance         LKE         339           Lal Lal         LLV         140           Lalbert         LLB         331           Lancaster         LAR         219           Lancefield         LNI         89           Lang Lang         LAG         76           Lara         LRA         50           Lascelles         LAS         417           Lavers Hill         LVH         269           Leitchville         LEI         269           Leongatha         LEG         126           Lethbridge         LBR           (via Geelong)         104           (via Ballarat)         17	Koondrook	KOV	283
Koroit KRO 278 Korong Vale KVE 243 Korumburra KBA 111 Kyabram KYB 180 Kyneton KYN 92 Lake Boga LBG 330 Lake Bolac LBC 227 Lake Charm LCH 305 Lake Tyers Beach LTB 344 Lakes Entrance LKE 339 Lal Lal LLV 140 Lalbert LLB 331 Lancaster LAR 219 Lancefield LNI 89 Lang Lang LAG 76 Lara LRA 50 Lascelles LAS 417 Lavers Hill LVH 269 Leawarra LWA 50 Leitchville LEI 269 Leongatha LEG 126 Lethbridge LBR (via Geelong) 104 (via Ballarat) 176	Koonoomoo	KOO	255
Korong Vale  Korumburra  KBA  III  Kyabram  KYB  I80  Kyneton  KYN  92  Lake Boga  LBG  330  Lake Bolac  LBC  227  Lake Charm  LCH  305  Lake Tyers Beach  LTB  344  Lakes Entrance  LKE  339  Lal Lal  LLV  I40  Lalbert  LLB  331  Lancaster  LAR  219  Lancefield  LNI  89  Lang Lang  LAG  76  Lara  LRA  50  Lascelles  LAS  417  Lavers Hill  LVH  269  Leawarra  LWA  50  Leitchville  LEI  269  Leongatha  LEG  126  Lethbridge  (via Geelong)  104  (via Ballarat)  176	Koonwarra	KWA	137
Korumburra KBA 111  Kyabram KYB 180  Kyneton KYN 92  Lake Boga LBG 330  Lake Bolac LBC 227  Lake Charm LCH 305  Lake Tyers Beach LTB 344  Lakes Entrance LKE 339  Lal Lal LLV 140  Lalbert LLB 331  Lancaster LAR 219  Lancefield LNI 89  Lang Lang LAG 76  Lara LRA 50  Lascelles LAS 417  Lavers Hill LVH 269  Leawarra LWA 50  Leitchville LEI 269  Leongatha LEG 126  Lethbridge LBR  (via Geelong) 104  (via Ballarat) 176	Koroit	KRO	278
Kyabram KYB 180  Kyneton KYN 92  Lake Boga LBG 330  Lake Bolac LBC 227  Lake Charm LCH 305  Lake Tyers Beach LTB 344  Lakes Entrance LKE 339  Lal Lal LLV 140  Lalbert LLB 331  Lancaster LAR 219  Lancefield LNI 89  Lang Lang LAG 76  Lara LRA 50  Lascelles LAS 417  Lavers Hill LVH 269  Leawarra LWA 50  Leitchville LEI 269  Leongatha LEG 126  Lethbridge LBR  (via Geelong) 104  (via Ballarat) 176	Korong Vale	KVE	243
Kyneton KYN 92  Lake Boga LBG 330  Lake Bolac LBC 227  Lake Charm LCH 305  Lake Tyers Beach LTB 344  Lakes Entrance LKE 339  Lal Lal LLV 140  Lalbert LLB 331  Lancaster LAR 219  Lancefield LNI 89  Lang Lang LAG 76  Lara LRA 50  Lascelles LAS 417  Lavers Hill LVH 269  Leawarra LWA 50  Leitchville LEI 269  Leongatha LEG 126  Lethbridge LBR  (via Geelong) 104  (via Ballarat) 176	Korumburra	KBA	111
Lake Boga LBG 330  Lake Bolac LBC 227  Lake Charm LCH 305  Lake Tyers Beach LTB 344  Lakes Entrance LKE 339  Lal Lal LLV 140  Lalbert LLB 331  Lancaster LAR 219  Lancefield LNI 89  Lang Lang LAG 76  Lara LRA 50  Lascelles LAS 417  Lavers Hill LVH 269  Leawarra LWA 50  Leitchville LEI 269  Leongatha LEG 126  Lethbridge LBR  (via Geelong) 104  (via Ballarat) 176	Kyabram	KYB	180
Lake Bolac  LBC  Lake Charm  LCH  JOS  Lake Tyers Beach  LTB  JA44  Lakes Entrance  LKE  JA99  Lal Lal  LLV  LAB  LAB  LAB  LAB  LAB  LAB  LAB	Kyneton	KYN	92
Lake Charm  LCH  305  Lake Tyers Beach  LTB  344  Lakes Entrance  LKE  339  Lal Lal  LLV  140  Lalbert  LLB  331  Lancaster  LAR  219  Lancefield  LNI  89  Lang Lang  LAG  76  Lara  LRA  50  Lascelles  LAS  417  Lavers Hill  LVH  269  Leawarra  LWA  50  Leitchville  LEI  269  Leongatha  LEG  126  Lethbridge  (via Geelong)  (via Ballarat)  176	Lake Boga	LBG	330
Lake Tyers Beach  LTB 344  Lakes Entrance  LKE 339  Lal Lal  LLV 140  Lalbert  LLB 331  Lancaster  LAR 219  Lancefield  LNI 89  Lang Lang  LAG 76  Lara  LRA 50  Lascelles  LAS 417  Lavers Hill  LVH 269  Leawarra  LWA 50  Leitchville  LEI 269  Leongatha  LEG 126  Lethbridge  (via Geelong)  (via Ballarat)  LKE 339  LLV 140  LV 140  LAG 76  LIBR	Lake Bolac	LBC	227
Lakes Entrance  LKE 339  Lal Lal  LLV 140  Lalbert  LLB 331  Lancaster  LAR 219  Lancefield  LNI 89  Lang Lang  LAG 76  Lara  LRA 50  Lascelles  LAS 417  Lavers Hill  LVH 269  Leawarra  LWA 50  Leitchville  LEI 269  Leongatha  LEG 126  Lethbridge  (via Geelong)  (via Ballarat)  LIV 140  140  140  140  140  140  140  140	Lake Charm	LCH	305
Lal Lal LLV 140  Lalbert LLB 331  Lancaster LAR 219  Lancefield LNI 89  Lang Lang LAG 76  Lara LRA 50  Lascelles LAS 417  Lavers Hill LVH 269  Leawarra LWA 50  Leitchville LEI 269  Leongatha LEG 126  Lethbridge LBR  (via Geelong) 104  (via Ballarat) 176	Lake Tyers Beach	LTB	344
Lalbert LLB 331  Lancaster LAR 219  Lancefield LNI 89  Lang Lang LAG 76  Lara LRA 50  Lascelles LAS 417  Lavers Hill LVH 269  Leawarra LWA 50  Leitchville LEI 269  Leongatha LEG 126  Lethbridge LBR  (via Geelong) 104  (via Ballarat) 176	Lakes Entrance	LKE	339
Lancaster LAR 219  Lancefield LNI 89  Lang Lang LAG 76  Lara LRA 50  Lascelles LAS 417  Lavers Hill LVH 269  Leawarra LWA 50  Leitchville LEI 269  Leongatha LEG 126  Lethbridge LBR  (via Geelong) 104  (via Ballarat) 176	Lal Lal	LLV	140
Lancefield LNI 89  Lang Lang LAG 76  Lara LRA 50  Lascelles LAS 417  Lavers Hill LVH 269  Leawarra LWA 50  Leitchville LEI 269  Leongatha LEG 126  Lethbridge LBR  (via Geelong) 104  (via Ballarat) 176	Lalbert	LLB	331
Lang Lang  LAG  To  Lara  LRA  LRA  LRA  LAS  LAS  LAS  LAS  LAS	Lancaster	LAR	219
Lara LRA 50  Lascelles LAS 417  Lavers Hill LVH 269  Leawarra LWA 50  Leitchville LEI 269  Leongatha LEG 126  Lethbridge LBR  (via Geelong) 104  (via Ballarat) 176	Lancefield	LNI	89
Lascelles LAS 417  Lavers Hill LVH 269  Leawarra LWA 50  Leitchville LEI 269  Leongatha LEG 126  Lethbridge LBR  (via Geelong) 104  (via Ballarat) 176	Lang Lang	LAG	76
Lavers Hill  LVH  269  Leawarra  LWA  50  Leitchville  LEI  269  Leongatha  LEG  126  Lethbridge  LBR  (via Geelong)  104  (via Ballarat)  176	Lara	LRA	50
Leawarra LWA 50  Leitchville LEI 269  Leongatha LEG 126  Lethbridge LBR  (via Geelong) 104  (via Ballarat) 176	Lascelles	LAS	417
Leitchville LEI 269  Leongatha LEG 126  Lethbridge LBR  (via Geelong) 104  (via Ballarat) 176	Lavers Hill	LVH	269
Leongatha LEG 126  Lethbridge LBR  (via Geelong) 104  (via Ballarat) 176	Leawarra	LWA	50
Lethbridge LBR (via Geelong) 104 (via Ballarat) 176	Leitchville	LEI	269
(via Geelong) 104 (via Ballarat) 176	Leongatha	LEG	126
(via Ballarat) 176	Lethbridge	LBR	
	(via Geelong)		104
Lillimur LIR 448	(via Ballarat)		176
	Lillimur	LIR	448

Lilydale LYL 50 Lindenow T/O LIW 257 Linton LTO 159 Lismore LMO 196 Little River LTR 50 Loch LOH 95 Loch-ard Gorge LOC 300 Lockington LKN 204 Lockwood LOK 148 London Bridge LON 318 Longwarry LWY 83 Lorne LRN 170 Lyonville LYV 109 Macarthur MAC 344 Macedon MDN 70 Maiden Gully MAI 170 Maindample MDP 197 Maldon MLD 141 Mallacoota MAL 589 Malmsbury MMS 102 Manangatang MGN 427 Mansfield MFX 211 Marengo MRO 223 Marlo MLO 435 Marnoo MAN 276 Maryborough MYB 180 Marysville MAZ 100 Mathoura MTA 220 Mekinnon MCK 0 Meeniyan MEY 142	Melbourne to	Stop code	Charging units
Linton LTO 159 Lismore LMO 196 Little River LTR 50 Loch LOH 95 Loch-ard Gorge LOC 300 Lockington LKN 204 Lockwood LOK 148 London Bridge LON 318 Longwarry LWY 83 Lorne LRN 170 Lyonville LYV 109 Macarthur MAC 344 Macedon MDN 70 Maiden Gully MAI 170 Maindample MDP 197 Maldon MLD 141 Mallacoota MAL 589 Malmsbury MMS 102 Manangatang MGN 427 Mansfield MFX 211 Marengo MRO 223 Marlo MLO 435 Marnoo MAN 276 Marysville MAZ 100 Mathoura MTA 220 Mathoura MTA 220 Mathoura MTA 220 Mckinnon MCK 0	Lilydale	LYL	50
Lismore LMO 196  Little River LTR 50  Loch LOH 95  Loch-ard Gorge LOC 300  Lockington LKN 204  Lockwood LOK 148  London Bridge LON 318  Longwarry LWY 83  Lorne LRN 170  Lyonville LYV 109  Macarthur MAC 344  Macedon MDN 70  Maiden Gully MAI 170  Maindample MDP 197  Maldon MLD 141  Mallacoota MAL 589  Malmsbury MMS 102  Manangatang MGN 427  Mansfield MFX 211  Marengo MRO 223  Marlo MLO 435  Marnoo MAN 276  Marong MRN 181  Marshall MAR 79  Maryborough MYB 180  Marysville MAZ 100  Mathoura MTA 220  Mckinnon MCK 0	Lindenow T/O	LIW	257
Little River LTR 50  Loch LOH 95  Loch-ard Gorge LOC 300  Lockington LKN 204  Lockwood LOK 148  London Bridge LON 318  Longwarry LWY 83  Lorne LRN 170  Lyonville LYV 109  Macarthur MAC 344  Macedon MDN 70  Maiden Gully MAI 170  Maindample MDP 197  Maldon MLD 141  Mallacoota MAL 589  Malmsbury MMS 102  Manangatang MGN 427  Mansfield MFX 211  Marengo MRO 223  Marlo MLO 435  Marnoo MAN 276  Marong MRN 181  Marshall MAR 79  Marysville MAZ 100  Mathoura MTA 220  Mckinnon MCK 0	Linton	LTO	159
Loch LOH 95 Loch-ard Gorge LOC 300 Lockington LKN 204 Lockwood LOK 148 London Bridge LON 318 Longwarry LWY 83 Lorne LRN 170 Lyonville LYV 109 Macarthur MAC 344 Macedon MDN 70 Maiden Gully MAI 170 Maindample MDP 197 Maldon MLD 141 Mallacoota MAL 589 Malmsbury MMS 102 Manangatang MGN 427 Mansfield MFX 211 Marengo MRO 223 Marlo MAN 276 Marong MRN 181 Marshall MAR 79 Maryborough MYB 180 Marysville MAZ 100 Mathoura MTA 220 Mckinnon MCK 0	Lismore	LMO	196
Loch-ard Gorge Lockington Lockington Lockwood Lock 148 London Bridge LoN 318 Longwarry LWY 83 Lorne LRN 170 Lyonville LYV 109 Macarthur MAC 344 Macedon MDN 70 Maiden Gully MAI 170 Maindample MDP 197 Maldon MLD 141 Mallacoota MAL 589 Malmsbury MMS 102 Manangatang MGN 427 Mansfield MFX 211 Marengo MRO 223 Marlo MARO MAN 276 Marong MARN 181 Marshall MAR 79 Maryborough MAZ 100 MAK MAZ MAZ MACK MACK 0	Little River	LTR	50
Lockington LKN 204 Lockwood LOK 148 London Bridge LON 318 Longwarry LWY 83 Lorne LRN 170 Lyonville LYV 109 Macarthur MAC 344 Macedon MDN 70 Maiden Gully MAI 170 Maindample MDP 197 Maldon MLD 141 Mallacoota MAL 589 Malmsbury MMS 102 Manangatang MGN 427 Mansfield MFX 211 Marengo MRO 223 Marlo MAIO MAN 276 Marong MAN 181 Marshall MAR 79 Maryborough MMS 100 MAZ 100 Mathoura MAZ 220 Mackinnon MCK 0	Loch	LOH	95
Lockwood LOK 148  London Bridge LON 318  Longwarry LWY 83  Lorne LRN 170  Lyonville LYV 109  Macarthur MAC 344  Macedon MDN 70  Maiden Gully MAI 170  Maindample MDP 197  Maldon MLD 141  Mallacoota MAL 589  Malmsbury MMS 102  Manangatang MGN 427  Mansfield MFX 211  Marengo MRO 223  Marlo MLO 435  Marnoo MAN 276  Marong MRN 181  Marshall MAR 79  Maryborough MYB 180  Marysville MAZ 100  Mathoura MTA 220  Mckinnon MCK 0	Loch-ard Gorge	LOC	300
London Bridge LON 318 Longwarry LWY 83 Lorne LRN 170 Lyonville LYV 109 Macarthur MAC 344 Macedon MDN 70 Maiden Gully Maindample MDP 197 Maldon MLD 141 Mallacoota MAL 589 Malmsbury MMS 102 Manangatang MGN 427 Mansfield MFX 211 Marengo MRO 223 Marlo MAID 435 Marnoo MAN 276 Marong MRN 181 Marshall MAR 79 Maryborough MMS 100 MAZ 100 Mathoura MAZ 220 Mckinnon MCK 0	Lockington	LKN	204
Longwarry  LWY  S3  Lorne  LRN  Lyonville  LYV  Lyonville  LYV  Lyonville  LYV  LYV  LYV  LYV  LYV  LYV  LYV  LY	Lockwood	LOK	148
Lorne LRN 170 Lyonville LYV 109 Macarthur MAC 344 Macedon MDN 70 Maiden Gully MAI 170 Maindample MDP 197 Maldon MLD 141 Mallacoota MAL 589 Malmsbury MMS 102 Manangatang MGN 427 Mansfield MFX 211 Marengo MRO 223 Marlo MLO 435 Marnoo MAN 276 Marong MRN 181 Maryborough MYB 180 Marysville MAZ 100 Mathoura MTA 220 Mckinnon MCK 0	London Bridge	LON	318
Lyonville LYV 109  Macarthur MAC 344  Macedon MDN 70  Maiden Gully MAI 170  Maindample MDP 197  Maldon MLD 141  Mallacoota MAL 589  Malmsbury MMS 102  Manangatang MGN 427  Mansfield MFX 211  Marengo MRO 223  Marlo MLO 435  Marnoo MAN 276  Marong MRN 181  Marshall MAR 79  Maryborough MYB 180  Marysville MAZ 100  Mathoura MCK 0	Longwarry	LWY	83
Macarthur MAC 344  Macedon MDN 70  Maiden Gully MAI 170  Maindample MDP 197  Maldon MLD 141  Mallacoota MAL 589  Malmsbury MMS 102  Manangatang MGN 427  Mansfield MFX 211  Marengo MRO 223  Marlo MLO 435  Marnoo MAN 276  Marong MRN 181  Marshall MAR 79  Maryborough MYB 180  Marysville MAZ 100  Mathoura MTA 220  Mckinnon MCK 0	Lorne	LRN	170
MacedonMDN70Maiden GullyMAI170MaindampleMDP197MaldonMLD141MallacootaMAL589MalmsburyMMS102ManangatangMGN427MansfieldMFX211MarengoMRO223MarloMLO435MarnooMAN276MarongMRN181MarshallMAR79MaryboroughMYB180MarysvilleMAZ100MathouraMTA220MckinnonMCK0	Lyonville	LYV	109
Maiden Gully MAI 170  Maindample MDP 197  Maldon MLD 141  Mallacoota MAL 589  Malmsbury MMS 102  Manangatang MGN 427  Mansfield MFX 211  Marengo MRO 223  Marlo MLO 435  Marnoo MAN 276  Marong MRN 181  Marshall MAR 79  Maryborough MYB 180  Marysville MAZ 100  Mathoura MTA 220  Mckinnon MCK 0	Macarthur	MAC	344
MaindampleMDP197MaldonMLD141MallacootaMAL589MalmsburyMMS102ManangatangMGN427MansfieldMFX211MarengoMRO223MarloMLO435MarnooMAN276MarongMRN181MarshallMAR79MaryboroughMYB180MarysvilleMAZ100MathouraMTA220MckinnonMCK0	Macedon	MDN	70
Maldon MLD 141  Mallacoota MAL 589  Malmsbury MMS 102  Manangatang MGN 427  Mansfield MFX 211  Marengo MRO 223  Marlo MLO 435  Marnoo MAN 276  Marong MRN 181  Marshall MAR 79  Maryborough MYB 180  Marysville MAZ 100  Mathoura MTA 220  Mckinnon MCK 0	Maiden Gully	MAI	170
MallacootaMAL589MalmsburyMMS102ManangatangMGN427MansfieldMFX211MarengoMRO223MarloMLO435MarnooMAN276MarongMRN181MarshallMAR79MaryboroughMYB180MarysvilleMAZ100MathouraMTA220MckinnonMCK0	Maindample	MDP	197
MalmsburyMMS102ManangatangMGN427MansfieldMFX211MarengoMRO223MarloMLO435MarnooMAN276MarongMRN181MarshallMAR79MaryboroughMYB180MarysvilleMAZ100MathouraMTA220MckinnonMCK0	Maldon	MLD	141
ManangatangMGN427MansfieldMFX211MarengoMRO223MarloMLO435MarnooMAN276MarongMRN181MarshallMAR79MaryboroughMYB180MarysvilleMAZ100MathouraMTA220MckinnonMCK0	Mallacoota	MAL	589
Mansfield MFX 211  Marengo MRO 223  Marlo MLO 435  Marnoo MAN 276  Marong MRN 181  Marshall MAR 79  Maryborough MYB 180  Marysville MAZ 100  Mathoura MTA 220  Mckinnon MCK 0	Malmsbury	MMS	102
MarengoMRO223MarloMLO435MarnooMAN276MarongMRN181MarshallMAR79MaryboroughMYB180MarysvilleMAZ100MathouraMTA220MckinnonMCK0	Manangatang	MGN	427
Marlo MLO 435  Marnoo MAN 276  Marong MRN 181  Marshall MAR 79  Maryborough MYB 180  Marysville MAZ 100  Mathoura MTA 220  Mckinnon MCK 0	Mansfield	MFX	211
Marnoo MAN 276  Marong MRN 181  Marshall MAR 79  Maryborough MYB 180  Marysville MAZ 100  Mathoura MTA 220  Mckinnon MCK 0	Marengo	MRO	223
Marong MRN 181  Marshall MAR 79  Maryborough MYB 180  Marysville MAZ 100  Mathoura MTA 220  Mckinnon MCK 0	Marlo	MLO	435
Marshall MAR 79  Maryborough MYB 180  Marysville MAZ 100  Mathoura MTA 220  Mckinnon MCK 0	Marnoo	MAN	276
Maryborough MYB 180  Marysville MAZ 100  Mathoura MTA 220  Mckinnon MCK 0	Marong	MRN	181
Marysville MAZ 100  Mathoura MTA 220  Mckinnon MCK 0	Marshall	MAR	79
Mathoura MTA 220 Mckinnon MCK 0	Maryborough	MYB	180
Mckinnon MCK 0	Marysville	MAZ	100
	Mathoura	MTA	220
Meeniyan MEY 142	Mckinnon	MCK	0
	Meeniyan	MEY	142

Melbourne CentralMCE0MeltonMLT50MentoneMEN50	
Mentone MEN 50	
Meredith MEH	
(via Geelong) 118	3
(via Ballarat) 162	2
Merimbula (NSW) MIM 660	0
Merinda Park MPK 50	
Merlynston MYN 0	
Merri MER 0	
Merrigum MER 166	6
Merton MTX 175	5
Middle Brighton MBN 0	
Middle Footscray MFY 0	
Mildura MQL 566	6
Minyip MYP 318	3
Mitiamo MTI 229	9
Moama (NSW) MAM 220	0
Moe MOE 129	9
Molesworth MSW 146	6
Moolort T/O MVO 162	2
Mooroopna MPA 177	7
Mortlake MOT 24:	5
Moyston MOY 220	6
Morwell MWE 143	3
Mt. Beauty MBY 380	0
Mt. Buller MTB SP	ECIAL
Mt Duneed MTD 83	
Mt. Gambier (SA) MGB 468	8
Mt. Helen MHV	
(via Geelong) 154	4
(via Ballarat) 120	6

Mulwala (NSW)         MWL         260           Murchison         MHN         147           Murchison East         MST         147           Murchison East         MST         147           Murchison East         MST         147           Murchison East         MST         147           Murchison         MUX         109           Murchison         MUA         298           Murchison         NIG         65           Narrawong         MYS         258           Nargambie         NIG         65           Narrawong         NRO         355           Nathalia         NAH         201           Navigators         NAV         NAV           (via Geelong)         150         NVB         199           Newlyn         NEW         110         Newlyn         110 <t< th=""><th>Melbourne to</th><th>Stop code</th><th>Charging units</th></t<>	Melbourne to	Stop code	Charging units
Murchison East         MST         147           Murrayville         MUY         536           Murtoa         MUA         298           Musk         MUX         109           Myola         MYV         121           Mysia         MYS         258           Nagambie         NGE         126           Nar Nar Goon         NNG         65           Narrawong         NRO         355           Nathalia         NAH         201           Navigators         NAV         (via Geelong)         150           (via Ballarat)         130         Newbridge         NWB         199           Newlyn         NLN         150         Newhaven T/O         NVN         110           Newmerella         NEW         410         Newmerella         NEW         410           Newstead         NEP         148         Nhill         NHL         400           Nicholson         NIC         294         NIma         NLM         102           Noorat         NAT         227         North Geelong         NOG         70           North Shore         NOS         67         Nowa Nowa         NWW	Mulwala (NSW)	MWL	260
Murrayville         MUY         536           Murtoa         MUA         298           Musk         MUX         109           Myola         MYV         121           Mysia         MYS         258           Nagambie         NGE         126           Nar Nar Goon         NNG         65           Narrawong         NRO         355           Nathalia         NAH         201           Navigators         NAV         150           (via Geelong)         150         150           (via Ballarat)         130         Newbridge           Newlyn         NLN         150           Newhaven T/O         NVN         110           Newmerella         NEW         410           Newstead         NEP         148           Nhill         NHL         400           Nicholson         NIC         294           Nilma         NLM         102           Noorat         NAT         227           North Geelong         NOG         70           North Shore         NOS         67           Nowa Nowa         NWW         364           Null	Murchison	MHN	147
Murtoa         MUA         298           Musk         MUX         109           Myola         MYV         121           Mysia         MYS         258           Nagambie         NGE         126           Nar Nar Goon         NNG         65           Narrawong         NRO         355           Nathalia         NAH         201           Navigators         NAV         150           (via Geelong)         150         150           (via Ballarat)         130         Newbridge         NWB         199           Newlyn         NLN         150         Newhaven T/O         NVN         110           Newhaven T/O         NVN         110         Newmerella         NEW         410           Newstead         NEP         148         Nhill         NHL         400           Nicholson         NIC         294         Nilma         102           Noorat         NAT         227           North Geelong         NOG         70           North Shore         NOS         67           Nowa Nowa         NWW         364           Nullawil         NWL         333	Murchison East	MST	147
Musk MUX 109 Myola MYV 121 Mysia MYS 258 Nagambie NGE 126 Nar Nar Goon NNG 65 Narrawong NRO 355 Nathalia NAH 201 Navigators NAV  (via Geelong) 150 (via Ballarat) 130 Newbridge NWB 199 Newlyn NLN 150 Newhaven T/O NVN 110 Newmerella NEW 410 Newstead NEP 148 Nhill NHL 400 Nicholson NIC 294 Nilma NLM 102 Noorat NAT 227 North Geelong NOG 70 North Melbourne NMB 0 North Shore NOS 67 Nowa Nowa NWW 364 Nullawil NWL 333 Numurkah NUH 215	Murrayville	MUY	536
Myola         MYV         121           Mysia         MYS         258           Nagambie         NGE         126           Nar Nar Goon         NNG         65           Narrawong         NRO         355           Nathalia         NAH         201           Navigators         NAV         (via Geelong)         150           (via Ballarat)         130         Newbridge         NWB         199           Newlyn         NLN         150         Newhaven T/O         NVN         110           Newhaven T/O         NVN         110         Newmerella         NEW         410           Newstead         NEP         148         Nhill         NHL         400           Nicholson         NIC         294         NIma         NLM         102           Noorat         NAT         227         North Geelong         NOG         70           North Melbourne         NMB         0         North Shore         NOS         67           Nowa Nowa         NWW         364         Nullawil         NWL         333           Numurkah         NUH         215	Murtoa	MUA	298
Mysia         MYS         258           Nagambie         NGE         126           Nar Nar Goon         NNG         65           Narrawong         NRO         355           Nathalia         NAH         201           Navigators         NAV         (via Geelong)         150           (via Ballarat)         130         Newbridge         NWB         199           Newlyn         NLN         150         Newhaven T/O         NVN         110           Newhaven T/O         NVN         110         Newmerella         NEW         410           Newstead         NEP         148         Nhill         NHL         400           Nicholson         NIC         294         NIma         NLM         102           Noorat         NAT         227         North Geelong         NOG         70           North Melbourne         NMB         0         North Shore         NOS         67           Nowa Nowa         NWW         364         Nullawil         NWL         333           Numurkah         NUH         215	Musk	MUX	109
NagambieNGE126Nar Nar GoonNNG65NarrawongNRO355NathaliaNAH201NavigatorsNAV(via Geelong)150(via Ballarat)130NewbridgeNWB199NewlynNLN150Newhaven T/ONVN110NewmerellaNEW410NewsteadNEP148NhillNHL400NicholsonNIC294NilmaNLM102NooratNAT227North GeelongNOG70North MelbourneNMB0North ShoreNOS67Nowa NowaNWW364NullawilNWL333NumurkahNUH215	Myola	MYV	121
Nar Nar GoonNNG65NarrawongNRO355NathaliaNAH201NavigatorsNAV(via Geelong)150(via Ballarat)130NewbridgeNWB199NewlynNLN150Newhaven T/ONVN110NewmerellaNEW410NewsteadNEP148NhillNHL400NicholsonNIC294NilmaNLM102NooratNAT227North GeelongNOG70North MelbourneNMB0North ShoreNOS67Nowa NowaNWW364NullawilNWL333NumurkahNUH215	Mysia	MYS	258
NarrawongNRO355NathaliaNAH201NavigatorsNAV(via Geelong)150(via Ballarat)130NewbridgeNWB199NewlynNLN150Newhaven T/ONVN110NewmerellaNEW410NewsteadNEP148NhillNHL400NicholsonNIC294NilmaNLM102NooratNAT227North GeelongNOG70North MelbourneNMB0North ShoreNOS67Nowa NowaNWW364NullawilNWL333NumurkahNUH215	Nagambie	NGE	126
Nathalia NAH 201  Navigators NAV  (via Geelong) 150 (via Ballarat) 130  Newbridge NWB 199  Newlyn NLN 150  Newhaven T/O NVN 110  Newmerella NEW 410  Newstead NEP 148  Nhill NHL 400  Nicholson NIC 294  Nilma NLM 102  Noorat NAT 227  North Geelong NOG 70  North Melbourne NMB 0  North Shore NOS 67  Nowa Nowa NWW 364  Nullawil NWL 333  Numurkah NUH 215	Nar Nar Goon	NNG	65
NavigatorsNAV(via Geelong)150(via Ballarat)130NewbridgeNWB199NewlynNLN150Newhaven T/ONVN110NewmerellaNEW410NewsteadNEP148NhillNHL400NicholsonNIC294NilmaNLM102NooratNAT227North GeelongNOG70North MelbourneNMB0North ShoreNOS67Nowa NowaNWW364NullawilNWL333NumurkahNUH215	Narrawong	NRO	355
(via Geelong)       150         (via Ballarat)       130         Newbridge       NWB       199         Newlyn       NLN       150         Newhaven T/O       NVN       110         Newmerella       NEW       410         Newstead       NEP       148         Nhill       NHL       400         Nicholson       NIC       294         Nilma       NLM       102         Noorat       NAT       227         North Geelong       NOG       70         North Melbourne       NMB       0         North Shore       NOS       67         Nowa Nowa       NWW       364         Nullawil       NWL       333         Numurkah       NUH       215	Nathalia	NAH	201
(via Ballarat)       130         Newbridge       NWB       199         Newlyn       NLN       150         Newhaven T/O       NVN       110         Newmerella       NEW       410         Newstead       NEP       148         Nhill       NHL       400         Nicholson       NIC       294         Nilma       NLM       102         Noorat       NAT       227         North Geelong       NOG       70         North Melbourne       NMB       0         North Shore       NOS       67         Nowa Nowa       NWW       364         Nullawil       NWL       333         Numurkah       NUH       215	Navigators	NAV	
NewbridgeNWB199NewlynNLN150Newhaven T/ONVN110NewmerellaNEW410NewsteadNEP148NhillNHL400NicholsonNIC294NilmaNLM102NooratNAT227North GeelongNOG70North MelbourneNMB0North ShoreNOS67Nowa NowaNWW364NullawilNWL333NumurkahNUH215	(via Geelong)		150
Newlyn NLN 150  Newhaven T/O NVN 110  Newmerella NEW 410  Newstead NEP 148  Nhill NHL 400  Nicholson NIC 294  Nilma NLM 102  Noorat NAT 227  North Geelong NOG 70  North Melbourne NMB 0  North Shore NOS 67  Nowa Nowa NWW 364  Nullawil NWL 333  Numurkah NUH 215	(via Ballarat)		130
Newhaven T/O         NVN         110           Newmerella         NEW         410           Newstead         NEP         148           Nhill         NHL         400           Nicholson         NIC         294           Nilma         NLM         102           Noorat         NAT         227           North Geelong         NOG         70           North Melbourne         NMB         0           North Shore         NOS         67           Nowa Nowa         NWW         364           Nullawil         NWL         333           Numurkah         NUH         215	Newbridge	NWB	199
NewmerellaNEW410NewsteadNEP148NhillNHL400NicholsonNIC294NilmaNLM102NooratNAT227North GeelongNOG70North MelbourneNMB0North ShoreNOS67Nowa NowaNWW364NullawilNWL333NumurkahNUH215	Newlyn	NLN	150
Newstead NEP 148  Nhill NHL 400  Nicholson NIC 294  Nilma NLM 102  Noorat NAT 227  North Geelong NOG 70  North Melbourne NMB 0  North Shore NOS 67  Nowa Nowa NWW 364  Nullawil NWL 333  Numurkah NUH 215	Newhaven T/O	NVN	110
NhillNHL400NicholsonNIC294NilmaNLM102NooratNAT227North GeelongNOG70North MelbourneNMB0North ShoreNOS67Nowa NowaNWW364NullawilNWL333NumurkahNUH215	Newmerella	NEW	410
Nicholson NIC 294  Nilma NLM 102  Noorat NAT 227  North Geelong NOG 70  North Melbourne NMB 0  North Shore NOS 67  Nowa Nowa NWW 364  Nullawil NWL 333  Numurkah NUH 215	Newstead	NEP	148
NilmaNLM102NooratNAT227North GeelongNOG70North MelbourneNMB0North ShoreNOS67Nowa NowaNWW364NullawilNWL333NumurkahNUH215	Nhill	NHL	400
Noorat NAT 227  North Geelong NOG 70  North Melbourne NMB 0  North Shore NOS 67  Nowa Nowa NWW 364  Nullawil NWL 333  Numurkah NUH 215	Nicholson	NIC	294
North GeelongNOG70North MelbourneNMB0North ShoreNOS67Nowa NowaNWW364NullawilNWL333NumurkahNUH215	Nilma	NLM	102
North Melbourne  NMB  0  North Shore  NOS  67  Nowa Nowa  NWW  364  Nullawil  NWL  333  Numurkah  NUH  215	Noorat	NAT	227
North ShoreNOS67Nowa NowaNWW364NullawilNWL333NumurkahNUH215	North Geelong	NOG	70
Nowa NowaNWW364NullawilNWL333NumurkahNUH215	North Melbourne	NMB	0
NullawilNWL333NumurkahNUH215	North Shore	NOS	67
Numurkah NUH 215	Nowa Nowa	NWW	364
	Nullawil	NWL	333
	Numurkah	NUH	215
Nunawading NWG 50	Nunawading	NWG	50
Nyora NYA 90	Nyora	NYA	90

	~	~ .
Melbourne to	Stop code	Charging units
Orbost	OBT	420
Ouyen	OYN	465
Pakenham	PAM	50
Paynesville	PAY	330
Penhurst	PSH	303
Peterborough	PBR	331
Piangil	PGL	388
Picola	PIA	205
Pimpinio	PIM	342
Pioneer Bay	PBY	94
Point Roadknight	PTN	129
Pomonal	POM	246
Porepunkah	PPK	314
Port Campbell	PTL	319
Port Fairy	PFY	300
Portland	PTJ	373
Princetown T/O	PWN	301
Puckapunyal	PUK	109
Pyalong	PYG	87
Pyramid	PYD	249
Quambatook	QUK	307
Queens Ferry Road	QFR	97
Raywood	ROD	193
Redcliffs	RCF	551
Rhyll	RTO	113
Richmond	RCH	0
Riddells Creek	RIK	50
Ringwood	RWD	50
Robinvale	RBC	486
Rochester	ROR	188
Rockbank	RKB	50
Romsey	RMY	79

Melbourne to	Stop code	Charging units
Rosebery	RSR	396
Rosedale	ROE	179
Rupanyup	RUP	297
Rushworth	RTH	140
Rutherglen	RTG	272
St. Arnaud	STA	255
St. James	SNJ	228
Sale	SXE	206
San Remo	SNR	109
Sandford	SAN	380
Scarsdale	SCD	146
Sea Lake	SEK	383
Sebastapol	SEB	124
Sebastian	SBT	187
Serpentine	SPE	220
Seymour	SEY	99
Sheep Hills T/O	SHS	332
Shepparton	SHT	182
Sherwood Park	SHP	267
Skenes Creek	SKK	206
Skipton	SKP	179
Smeaton	SME	151
Smythes Creek	SMK	123
Smythesdale	SMY	142
Somerville	SVE	50
South Geelong	SGR	74
Southern Cross Stn	MEL	0
Sovereign Hill	SVH	123
Speed	SPD	426
Springhurst	SPT	257
Stanhope	SNP	148
Stawell	SWC	241

	~	
Melbourne to	Stop code	Charging units
Stony Point	STNY	50
Strangeways	STS	144
Stratford	STD	221
Strathmerton	STN	235
Strathmore	STM	0
Streatham	SRM	206
Sunbury	SUY	50
Sunshine	SSH	0
Surf Beach	SFB	113
Surrey Hills	SHL	0
Swan Hill	SWH	345
Swan Reach	SAE	315
Talbot	TAT	173
Tallarook	TOV	90
Tallygaroopna	TNA	199
Tarnagulla	TAL	207
Tarneit	TNE	50
Tarrington	TTN	316
Tatura	TTA	161
Teddywaddy	TED	288
Tempy	TPY	433
Terang	TEG	221
The Gurdies	TGU	89
Thomastown	TSN	50
Tinamba	TNB	204
Tocumwal (NSW)	TCW	259
Tongala	TGV	192
Tooborac	TBE	95
Toolamba	TMA	199
Toolleen	TOE	121
Toongabbie	TGB	175
Toora	TOO	183

S 116

	G.	GI -
Melbourne to	Stop code	Charging units
Tooradin	TDN	50
Torquay	TQA	94
Torrumbarry	TOM	251
Tostaree	TOS	374
Trafalgar	TFG	119
Traralgon	TGN	157
Trawalla	TRQ	157
Trentham	TNT	103
Tullarmarine Airport	TLM	50
Tungamah	TGM	240
Turriff	TUR	424
Twelve Apostles	TAV	300
Tyabb	TAB	50
Tyers	TYR	159
Tylden	TYL	96
Tynong	TYN	70
Tyrendarra	TDA	347
Underbool	UDB	476
Violet Town	VOT	169
Wahgunyah	WGH	281
Wallan	WLN	50
Walpeup	WAP	496
Wandong	WNG	50
Wangaratta	WGT	234
Warracknabeal	WKB	349
Warragul	WGL	99
Warrnambool	WMB	267
(via Apollo Bay)		385
Watchem	WCH	326
Watergardens	SYM	50
Waurn Ponds	WPS	80
Waygara	WAY	390

Welshmans Reef W Welshpool W Wendouree W Westmere W	/RF	243
Welshpool W Wendouree W Westmere W		
Wendouree W Westmere W	77.77	188
Westmere W	/HL	193
	/ED	119
XX/1-:441	/ME	216
w nittiesea w	/EA	50
Wickliffe W	/CL	238
Winchelsea W	/IA	114
Wodonga W	/DN	304
Wolseley (SA) W	/LS	470
Wombah Park W	/PK	93
Wonthaggi W	/TG	130
Wood Wood W	/OO	381
Woodend W	/DV	78
Woodfield W	/FD	184
Woolsthorpe W	/ST	289
Woomelang W	/MG	388
Wunghnu W	/UU	208
Wycheproof W	/YF	306
Wye River W	/YV	187
Wyndham Vale W	/VL	50
Yambuk Y	MB	317
Yarck Y	RC	156
Yarra Glen Yo	GL	50
Yarragon Y	ON	111
Yarrawonga Y	RW	260
Yea Y	EA	130
Yendon Y	DO	135
Zeerust ZS	ST	201

T/O = turn off CP = caravan park

# CHAPTER 11: NON-MYKI REGIONAL BUSES

## **REGIONAL BUSES**

This chapter specifies tickets that are issued in respect of, and may be used on, the local bus and some train services in the regional towns and cities specified in this chapter, subject to all other relevant conditions in this manual.

#### 2 Hour

Regional local transport fares in most major towns and cities are based on 2 hour tickets. These allow unlimited travel for at least two hours on local bus (and where shown on the ticket, train) services.

The ticket expires two hours from the next full hour after it was purchased. For example, a ticket purchased at 8.55 am will expire at 11 am and a ticket purchased at 9.05 am will expire at 12 noon. Tickets purchased after 6 pm are valid until 3 am.

A customer may transfer to any local bus (or train) service before their ticket expires, even if the journey extends beyond the ticket's expiry time.

The scheduled departure of the service is relevant rather than the actual departure time. So if a service is running late, the customer may still use the ticket, provided the service was scheduled to leave before the ticket expired. Similarly if a scheduled service that would have left before the ticket expired does not run, the customer may travel on the following service.

## Daily

A Daily ticket allows unlimited travel on nominated town bus (and where shown on the ticket, train) services on the day of issue until 3 am the next day.

A customer may transfer to any local bus (or train) service in the town bus service area before the ticket expires.

## Weekly

Weekly tickets allow unlimited travel on the nominated services for seven consecutive days.

The ticket expires seven days from the start date printed on the ticket. For example, a ticket valid from Tuesday will expire at the end of services for the following Monday (3 am on Tuesday).

Weekly tickets may be sold on the bus or at the bus depot by some operators. Please contact the local bus operator for more details.

## **Monthly**

Monthly tickets allow unlimited travel on the nominated services for one month.

The ticket expires at the end of services one month from the start date printed on the ticket. For example, a ticket valid from 15 June will expire at the end of services for 14 July (3am on 15 July). A ticket valid from 30 or 31 January or on 1 February will expire on 29 February in a leap year or on 28 February otherwise.

Monthly tickets may be sold on the bus or at the bus depot by some operators. Please contact the local bus operator for more details.

# REGIONAL TOWN BUS FARES Category A

Ticket type	Fare for one zone	Fare for two zones	Location using these fares	
Full Fare 2 hour	2.40	3.40	Bairnsdale	
Concession 2 hour	1.20	1.70	Benalla	
Full Fare Daily	4.80	6.80	— Cobram Colac	
Concession Daily	2.40	3.40	Drouin	
Full Fare Weekly	22.40	34.00	Echuca/Moama	
Concession Weekly	11.20	17.00	Gisborne	
Full Fare Monthly	94.80	142.80	Hamilton Horsham	
Concession Monthly	47.40	71.40	Korumburra	
			Kyneton	
			Lakes Entrance	
			Maryborough	
			Mildura	
			Portland	
			Rochester	
			Sale	
			Shepparton/Mooroopna	
			Swan Hill	
			Wangaratta	
			Warrnambool	
			Wodonga-Albury	
			Wonthaggi	
			Yarrawonga	

## Category B

Ticket type	Fare for one zone	Location using these fares
Full Fare 2 hour	2.40	
Concession 2 hour	1.20	Ararat
Full Fare Daily	4.80	Beaufort
Concession Daily	2.40	Stawell
Student Weekly	9.00	

## Student Pass – non-myki

	Half-year	Year	Travel entitlements	Available from
Southwest Student Pass	118.00	235.00	Unlimited bus travel within the Southwest Transit System.	Warrnambool Bus Lines
Colac Student Pass	118.00	235.00	Unlimited bus travel within the Colac Transit System.	Colac Transit
Portland Student Pass	118.00	235.00	Unlimited bus travel within the Portland Transit System.	Portland Bus Lines

## REGIONAL INTER-TOWN SERVICE FARES

For fares for travel between two regional locations, that are not covered by Category A and Category B fares, please contact PTV on  $1800\ 800\ 007$ .

## CHAPTER 12: GROUP AND OTHER TRAVEL GROUP TRAVEL

## Metropolitan services and myki-enabled regional buses

A Prepaid Travel Authority allows groups of 12 or more people (maximum of 35 on trams and 25 on buses) to travel together at the concession rate. All members of the group must travel together at all times, boarding and alighting at the same locations. Tickets are available from staffed railway stations.

The Prepaid Travel Authority is available for 2 hour and Daily fares. The fare charged for the group is the relevant 2 hour or Daily concession fare for the selected zone(s) multiplied by the number of people travelling, except if travelling using the Prepaid Travel Authority on a weekend in Zone 1 or Zones 1 + 2. In that case, the fare charged for the group will be the weekend Daily Cap concession rate for the selected zone(s), multiplied by the number of people travelling.

No refund is permitted should the trip be cancelled or the number of travellers be less than paid for.

For more information, or to arrange group travel on metropolitan services, email ptvhub@ptv.vic.gov.au

Groups of 12-25 customers travelling on regional town buses can arrange a group travel ticket through **ptvhub@ptv.vic.gov.au** 



#### V/Line services

V/Line Group Travel tickets allow a group of 12 or more people to travel together at the concession rate. All members of the group must travel together at all times, boarding and alighting at the same locations. Group travel discounts are available for Single, Day Return, Off-peak Single, and Off-peak Day Return tickets. The fare charged for the group is the concession fare of the selected ticket type multiplied by the number of people travelling. The conditions applicable to the tickets are the same as those for the selected ticket type.

Group travel for groups of 12 or more on V/Line coaches, or 20 or more on V/Line trains, must be arranged at least seven days in advance by calling V/Line Group Travel Coordinator on (03) 9619 2338. Groups may not be able to be accommodated on some services at times of peak demand.

Groups of 12 to 19 customers travelling by train can only purchase tickets from any V/Line ticket sales outlet (subject to availability).

Group travel is not available on the Night Network.

#### Free off-peak travel for Victorian primary school groups

Primary school excursion groups of 12–35 people (or up to a maximum number of persons per service as specified below) may travel for free as a group, when the entire journey is between 9.30am to 3.30pm or after 6pm on V/Line services or after 7pm on metropolitan service on a school day or anytime on weekends. The group must be comprised of primary school children and up to six accompanying adults.

The group must carry a Travel Authority and travel together at all times.

The maximum numbers of persons (whether in one or more groups) who may travel on a Travel Authority for this purpose per service or per carriage (as specified below) is as follows –

Metropolitan				
Metropolitan bus	25 (per service)			
Metropolitan rail	35 (per carriage)			
Tram	35 (per service)			

V/Line			
V/Line rail	35 per service with advance booking 20 per service if no booking		
V/Line coach	20 per service with advance booking 12 per service if no booking		

Maximum person limits for such groups per service or carriage aim to ensure that both regular patrons of a service and groups can be accommodated without creating safety risks.

A Travel Authority can be obtained by:

## Metropolitan

## Email ptvhub@ptv.vic.gov.au

Visit a staffed railway station

#### V/Line services

Visit a staffed railway station, V/Line agent; or online at www.vline.com.au; or

Calling (03) 9619 2338

#### SPECIAL EVENT AND CONFERENCE TICKETING

In some circumstances, organisers of large events and conferences may arrange public transport ticketing for the event's participants (participant means an event or conference participant, attendee, spectator, delegate, member, and includes complimentary tickets) through prior arrangement with PTV. Volunteers may also be included with participants. However, provision of special event ticketing for volunteers only is not available.

A fee of \$3 per participant, per day for the total number of participants for the total time of the conference or event is charged (including complimentary passes).

Due to the low price of \$3 per day, there is no 'opt in' option. All participants must be paid for, whether the participants use public transport or not.

For example, a 4 day conference with 1,300 participants would pay  $$15,600 (1,300 \times 3 \times 4 \text{ days})$$  for access to public transport.

The fee provides for unlimited travel on bus, train and tram within Zone 1 + 2 (approximately 60 km radius from Melbourne CBD – see maps in Chapter 9) on the day/s of the event or conference.

The \$3 fee does not guarantee that capacity on existing public transport services will be available and does not include the cost of providing additional public transport services.

To be eligible, the event or conference must meet the following conditions and be approved by PTV:

- Cater for 500 or more participants per day.
- Be held in the metropolitan area which is serviced by high capacity public transport (e.g. MCG, Melbourne Olympic Park, Melbourne Convention and Exhibition Centre, Caulfield Race Course, Royal Melbourne Showgrounds, etc.), and be planned so attendees can attend on public transport.
- The participant pass must display details, and in a form, required by PTV. PTV will provide the
  appropriately PTV branded art work template for organisations to use as their delegate pass,
  which will allow access to public transport.

An initial instalment of 25% of the total cost of the event ticketing is to be paid to PTV at least 10 days before the event.

S 116

For more information about accessing this ticketing product, email event.notification@ptv.vic. gov.au or contact the PTV call centre on 1800 800 007.

#### TRAVEL PASSES

The Day, 7 Day or 30 Day Travel Passes are paper tickets:

- a) issued on behalf of PTV by a community service organisation or charity authorised to do so by PTV through an employee or volunteer of, or a person engaged by, that organisation or charity. For eligibility, email ticketingservices@ptv.vic.gov.au; or
- (b) in the case of Day Travel Passes only, issued to a person to whom a free travel voucher has been issued (for eligibility see Chapter 3), in exchange for that voucher; or
- (c) in the case of Day Travel Passes only, issued on behalf of PTV by the driver of a bus operating on bus route 787 or 788 for a fare of \$4.30 to a customer presenting his or her Victorian Seniors Card. A Day, 7 Day or 30 Day Travel Pass entitles the holder to:
- a) unlimited travel during the day, 7 Days or 30 days for which the Travel Pass is valid on any public transport service specified in Chapter 4 other than a train service or coach provided by V/Line; and
- (b) unlimited travel during the day, 7 Days or 30 days for which the Travel Pass is valid in either or both Zone 1 or Zone 2 on any train service provided by V/Line specified in Chapter 4.

A Day Travel Pass is valid for the day the date of which is hole punched on the Day Travel Pass. A 7 Day or 30 Day Travel Pass is valid for the relevant period (7 days or 30 days), commencing on the date which is hole punched on the 7 Day or 30 Day Travel Pass.

The relevant day, month and year that the Day, 7 Day or 30 Day Travel Pass is to be valid on or from must be hole punched by the issuer of the relevant Travel Pass. If the day, month and year are not all hole punched by the issuer of the relevant Travel Pass, the Travel Pass is not valid. The day for which, or from which, a Day, 7 Day or 30 Day Travel Pass is valid can be a later date than the date on which it is issued.

If a Day, 7 Day or 30 Day Travel Pass has more than one day, month or year hole punched, the Travel Pass is not valid for any journey or entry to a compulsory ticket area at any time.

A Day Travel Pass that is correctly hole punched in accordance with the above conditions may, before the date hole punched on the Travel Pass, be exchanged at a Premium Station for another Day Travel Pass that is hole punched with a later date. A Day Travel Pass will not be exchanged on or after the date that is hole punched on the Day Travel Pass.

The holder of a Day, 7 Day or 30 Day Travel Pass who is entering or leaving a compulsory ticket area through a staffed ticket barrier must produce the Travel Pass for inspection by a barrier attendant before entering or leaving that compulsory ticket area.

The holder of a Day, 7 Day or 30 Day Travel Pass who is relying on the Travel Pass for a journey on a bus must, on entering the bus, produce the Travel Pass for inspection by the driver of the bus.

The holder of a Day, 7 Day or 30 Day Travel Pass must carry the Travel Pass at all times when relying on the Travel Pass to travel on a public transport service or to enter a compulsory ticket area.

If a Day, 7 Day or 30 Day Travel Pass is lost or stolen it will not be replaced.





30 37	6Z 8Z	ZZ 9Z	24 25	22 23	20 21	61
Jan	Feb	Mar	Apr	May	Jun	18
000		Trav	I L	ass		17
00			) Da			16
0000		7,00	Jua	ye,	1	15
00	2019	2020	2021	2022	2023	14
Jul	Aug	Sep	Oct	Nov	Dec	13
1 2	3	4 5	6 7	8 9	10 11	12

#### AIRPORT SERVICES

#### SkyBus

#### Melbourne Airport – City, St Kilda and Frankston

SkyBus express service operates between Melbourne Airport (Tullamarine) and Southern Cross Station, 24 hours a day, seven days a week with day departures every 10 minutes, and takes approximately 20 minutes to get from the Airport to the City.

The SkyBus Hotel Transfer Service can transfer customers between Southern Cross Station and selected city accommodation at no extra charge.

SkyBus tickets can be purchased online at **skybus.com.au** and at SkyBus ticket booths at Southern Cross Station and Melbourne Airport terminals.

SkyBus also operates services to St Kilda and Frankston.

V/Line tickets, myki, free travel passes and concessions are not accepted by SkyBus.

For more information, phone 1300 759 287 or visit skybus.com.au.

## Avalon Airport - City, Werribee and Geelong

SkyBus operates from Avalon Airport to and from Southern Cross Station, Werribee and Geelong and meets all arriving and departing flights.

Tickets can be purchased online at skybus.com.au, at Avalon Airport or Southern Cross Station.

V/Line tickets, myki, free travel passes and concessions are not accepted by SkyBus.

For more information, phone (03) 5282 3335 or visit skybus.com.au.

## CHAPTER 13: REFUNDS, REIMBURSEMENTS AND REPLACEMENTS MYKI

The following conditions set out the rules that apply to refunds, replacements and reimbursements for myki.

If, under these rules, a person is entitled to a refund, or a transfer to a new myki, of the myki Money balance recorded on a myki (the myki), the person is also entitled to a refund or transfer to a new myki (whichever is applicable) of any amount paid to PTV to be recorded as myki Money on the myki, but which had not been so recorded by the time the relevant refund or transfer is made.

#### General rules

Customers with non-operational and expired myki Smartcards can obtain a free on-the-spot replacement at any staffed myki enabled railway station or PTV Hub.

To obtain a replacement myki Smartcard at staffed stations or PTV Hubs, customers must provide their expired myki Smartcard, or myki Smartcard that has stopped working.

The replacement myki Smartcard must be the same type as the original card.

A refund of money added to a Free Travel Pass does not require the surrender of the myki Smartcard.

A customer can apply to have the value on their myki refunded, with the exception of myki Smartcards that have been required to be surrendered to enforcement staff, in which case additional conditions apply as set out later in this Chapter.

An unregistered myki which is lost or stolen is not eligible for replacement or reimbursement of myki Money or myki Pass days under any circumstances, including if the transaction can be verified by EFTPOS, credit card or other payment type.

Reimbursements may also be available for ticketing equipment faults, occasions of severe service disruption or where special circumstances affect the customer.

## **Expiry**

A myki will also need to be replaced when the card expires.

A myki Smartcard will last for at least four years from the day of purchase.

A Mobile myki will last for at least two years from the day of purchase.

#### Refunds and Replacements – myki Smartcards

#### Non-operational myki Smartcards

A myki Smartcard which is not able to be touched on is not valid for travel or entry to a station paid area. A customer with a myki Smartcard which is not operational must use another myki to travel or enter a station paid area until they obtain a replacement myki.

A myki Smartcard is defective if it is unable to be electronically read, or if it processes fares incorrectly, and the ticket has not been visibly damaged or electronically interfered with.

If a myki Smartcard is correctly used by a customer, but is defective, it will be replaced free of charge.

A defective myki Smartcard will be exchanged for a new myki – see 'Replacement myki Smartcards' later in this Chapter.

#### Damaged myki Smartcards

Damaged myki Smartcards include those that have become non-operational and/or unreadable as a result of:

- heat damage;
- water damage;
- being bent, punched through, torn, cut or chewed;
- damage that exceeds normal wear and tear.

A damaged myki Smartcard will be replaced – see 'Replacement myki Smartcards' later in this Chapter.

## Lost or stolen myki Smartcards

Only a registered myki Smartcard is eligible for replacement in the event that the ticket is lost or stolen. An unregistered myki Smartcard that is lost or stolen is not eligible for replacement or reimbursement of myki Money or myki Pass days under any circumstances, including if the transaction can be verified by EFTPOS, credit card or other payment type.

A cardholder (or account holder) of a registered myki Smartcard whose myki Smartcard has been lost or stolen must report this as soon as possible:

- online at ptv.vic.gov.au;
- by calling the PTV call centre on **1800 800 007**;
- at a PTV Hub.

The myki will then be blocked and can no longer be used. Any value remaining on the myki is protected from the moment the customer or account holder reports it as lost or stolen and can be transferred to a replacement card. The account holder remains liable for all transactions that occur on the myki Smartcard until the time it is reported lost or stolen online or via the call centre as above.

If the customer requires a new myki Smartcard, lost or stolen registered myki Smartcards may be replaced through the PTV call centre when the customer or account holder reports their myki lost/stolen, or by using the replacement process detailed below. The customer will be required to use another myki until a replacement myki Smartcard is posted to them.

#### Replacement myki Smartcards

When a myki Smartcard is damaged, defective or expired, or a registered myki Smartcard is lost or stolen, the customer can apply for their myki Smartcard to be replaced free of charge. The card category (Full Fare or Concession type) of the replacement myki will be the same as the original myki Smartcard.

A myki Smartcard that is damaged, defective, expired or within 60 days of expiry can be replaced on-the-spot at any myki-enabled staffed railway station or at PTV Hubs. The customer must surrender the old myki Smartcard.

Customers with a personalised myki Smartcard who want a replacement that is personalised cannot obtain that replacement on-the-spot.

In all cases, the customer can complete a 'Replace your myki' form, available on PTV's website, to receive a replacement myki Smartcard, with the exception of unregistered myki Smartcards that are lost or stolen.

If the myki Smartcard is damaged or defective, the customer will be required to submit the Replacement Request Receipt upon submitting the form and post the request receipt along with the myki Smartcard they are replacing to PTV.

## Balance transfer

Any remaining myki Money balance on the myki Smartcard will be transferred to the new myki.

For replacements at a staffed railway station or PTV Hub where a myki Smartcard can be electronically read (e.g. for expired or soon-to-expire myki cards), the myki Money balance from the old myki Smartcard is transferred immediately to the new myki Smartcard. If the old myki Smartcard has a negative myki Money balance the customer will need to top up to a balance of at least \$0.00 upon replacement.

For replacements at a staffed railway station or PTV Hub where a myki Smartcard cannot be read (e.g. for a defective myki Smartcard), balance transfer may take up to seven days. If the customer needs to travel using the replacement myki Smartcard in the meantime, they must top up.

When a customer completes the online 'Replace your myki' form, available on PTV's website, a replacement myki Smartcard will be issued and posted to the customer (account holder) including the remaining balance transferred from the old myki Smartcard. If the customer needs to travel while awaiting the replacement, they must use another myki to travel.

In the case of a defective myki Smartcard, where the customer has purchased another myki to continue travelling, the customer can contact the PTV call centre on 1800 800 007 to receive reimbursement of the card fee when the replacement process is complete.

S 116

If the old myki Smartcard had a myki Pass with days remaining, the remaining days will be transferred to the new myki and the myki Pass reactivated when the customer next touches on and travels in a zone for which the pass is valid.

## Registration

If the customer's old myki Smartcard was registered, the replacement myki Smartcard will be automatically registered to their account. The new myki Smartcard will be visible in their online PTV account approximately 48 hours after replacement. Unregistered myki Smartcards that are replaced will remain unregistered.

## Auto Top Up

If the customer's old myki Smartcard had Auto Top Up set, this will not transfer to the replacement myki Smartcard and the customer will need to set Auto Top Up again on the new myki. This can be done through their online account, or by contacting the PTV call centre on **1800 800 007**.

#### Student Passes and free weekend travel

A Student Pass myki Smartcard can be replaced on-the-spot, but only at the location at which it was originally purchased.

Customers with myki customer categories DSP and CAR (Disability Support Pensioners and Carer Payment recipients) and FFS and CFS (Victorian Carer Card holders) receive a free weekend travel entitlement. If a myki Smartcard with one of these codes that cannot be electronically read is replaced at a staffed railway station or a PTV Hub, the entitlement will not be recognised initially on the replacement myki Smartcard. However, this will be updated to the replacement Smartcard within 24 hours.

A non-operational Seniors myki Smartcard will be replaced with another Seniors myki Smartcard which includes free weekend travel so seniors can travel free on weekends immediately with the replacement myki.

If a customer travels on a Saturday or Sunday before the replacement myki is updated they may be charged a fare. Customers charged for travel on a weekend that they are entitled to receive for free should contact the PTV call centre on 1800 800 007 for a reimbursement.

#### Refunds of unused value

A customer can apply to have the remaining value (myki Money balance and any unused myki Pass days) on their myki refunded. The cost of the myki Smartcard itself is non-refundable.

Unless the myki Smartcard is reported as lost or stolen, it must be returned with the refund application and will be blocked from further use.

If a myki Pass has already been activated, the refund amount is calculated based on the difference between the full purchase price and the amount the customer would have had to pay for travel authorised by the pass on the days for which the pass was active. This latter amount is calculated based, as far as possible, on the applicable myki Pass fares for the relevant days and, to the extent this is not possible, on the applicable myki Money daily cap fare for the zone or zones for which the pass was valid, without the application of any other caps or off-peak discounts.

There are no refunds on expired myki Passes.

The refund amount is calculated based on the day the refund application was submitted, not the day the myki Pass was last used.

## Refund procedures

myki customers requiring a refund must:

- complete the online 'Apply for Refund' form by using the PTV website as an anonymous customer or a registered customer; or
- contact the PTV call centre 1800 800 007; or
- visit a PTV Hub.

The customer must return the myki they are requiring a refund from by posting it to PTV with the refund request form and receipt number or by providing it to the PTV Hub for forwarding and processing.

If a myki is managed by a separate account holder, a refund will be provided to the account holder. Commuter Club customers may nominate the refund to be sent to the account holder or the Commuter Club organiser.

Except in the case of a registered myki Smartcard that the customer or account holder has reported as lost or stolen, or as per the conditions below regarding Mobile myki, refunds can only be considered if the following conditions are met:

- If applying for a refund via the application form, the form has been completed correctly;
- a claim is submitted no later than five years after the ticket was last used;
- the sale of the myki can be traced;
- documentary evidence of claim is included, if required;
- the myki Smartcard concerned is provided to PTV with the refund request receipt.

If a registered myki Smartcard is reported lost/stolen a refund can be obtained (except the cost of the myki Smartcard itself) without the myki Smartcard being replaced. If a replacement myki is required, see 'Replacement myki Smartcards' earlier in this Chapter.

For refund and reimbursements of a Free Travel Pass, please contact the PTV Hub at 750 Collins Street, Docklands on **(03) 9027 4930**.

## Refunds for international visitors

On-the-spot refunds are available at the PTV Hubs at 750 Collins Street, Docklands and at Southern Cross Station where the following eligibility criteria are met:

- the remaining balance on the myki is between \$5 and \$50;
- the myki Smartcard or Mobile myki holder produces qualifying photo identification to prove an international address;
- where the myki is registered, registration details must match the name on the international identification.

The minimum refund is \$5 and the maximum is capped at \$50 for all myki types.

#### International Undergraduate Student Education pass refunds

Students should contact their issuing institution to apply for an iUSE pass refund. Institutions will provide a refund for an unused iUSE pass as per PTVs iUSE pass refund rules and may, at their discretion, apply an administration fee.

#### Refunds and replacements - Mobile myki

#### Non-operational Mobile myki

A Mobile myki which is not able to be touched on is not valid for travel or entry to a station paid area. A customer with a Mobile myki which is not operational, or a personal electronic device containing a Mobile myki that is not operational, must use another myki (either a myki Smartcard or new Mobile myki) to travel or enter a station paid area.

#### Damaged personal electronic devices

An unregistered Mobile myki is not eligible for replacement or reimbursement if the personal electronic device containing the Mobile myki is damaged and the Mobile myki is non-operational.

#### Lost or stolen personal electronic devices holding a Mobile myki

Only a registered Mobile myki is eligible for a reimbursement application in the event that the personal electronic device containing the Mobile myki is lost or stolen.

An unregistered Mobile myki that is lost or stolen is not eligible for reimbursement of myki Money or myki Pass days under any circumstances, including if the transaction can be verified by EFTPOS, credit card or other payment type.

An account holder of a registered Mobile myki whose personal electronic device that contains a registered Mobile myki has been lost or stolen must report this to PTV as soon as possible:

- online at ptv.vic.gov.au;
- by calling the PTV call centre on **1800 800 007**;
- at a PTV Hub.

The Mobile myki will then be blocked and can no longer be used. Any value remaining on the myki is protected from the moment the customer or account holder reports it as lost/stolen.

The account holder remains liable for all transactions that occur on the Mobile myki until the time it is reported lost or stolen online or via the call centre as above.

When the customer or account holder reports their registered Mobile myki that is lost or stolen through the PTV website, the PTV call centre or a PTV Hub, the value remaining on the Mobile myki can be refunded from the Mobile myki associated with the lost or stolen personal electronic device to the customer's or account holder's nominated bank account.

If the customer requires a new Mobile myki, the customer is required to purchase a new Mobile myki (see 'Replacement Mobile myki' below).

## Replacement Mobile myki

When a Mobile myki is expired, or if the personal electronic device containing a registered Mobile myki is lost or stolen, a replacement myki must be purchased by the customer. There is no cost to purchase a Mobile myki. However, there is a minimum top-up requirement of \$10 upon purchase.

A charge may be imposed of the customer elects to purchase a myki Smartcard.

## Balance transfer

The value remaining on a Mobile myki can either:

- be refunded to the customer's or account holder's nominated bank account, or
- be transferred to a myki Smartcard or new Mobile myki.

If a customer has a new personal electronic device and wishes to carry on using their existing Mobile myki from their old device, they will need to:

- deactivate their existing Mobile myki in Google Pay on their old device; and
- on the new device, set up their Google Pay account using the same account information.

The customer will then be able to reactivate their existing Mobile myki on the new device.

#### Registration

If the customer's old Mobile myki was registered and the customer purchases a replacement Mobile myki, the customer will need to register the new Mobile myki if they wish to do so. Registration of the new Mobile myki is not automatic.

#### Auto Top Up/Auto Load

If the customer's old Mobile myki had Auto Top Up, or Auto Load, set up, this will not automatically transfer to the replacement Mobile myki and the customer will need to set Auto Top Up or Auto Load again on the new Mobile myki. This can be done through their online account or by contacting the PTV call centre on **1800 800 007** (in the case of Auto Top Up) or via Google Pay (in the case of Auto Load).

#### Refunds of unused value

A customer can apply to have the remaining value (myki Money and any unused myki Pass days) on their Mobile myki refunded.

To obtain a refund, the Mobile myki ticket number must be provided to PTV with the refund application, along with identification to verify the customer is the registered account holder (if the myki is registered). The Mobile myki can then be blocked from further use. See procedure for refund applications under 'Refund/Reimbursement procedures' later in this Chapter.

If a myki Pass has already been activated, the refund amount is calculated based on the difference between the full purchase price and the amount the customer would have had to pay for travel authorised by the pass on the days for which the pass was active. This latter amount is calculated based, as far as possible, on the applicable myki Pass fares for the relevant days and, to the extent this is not possible, on the applicable myki Money daily cap fare for the zone or zones for which the pass was valid, without the application of any other caps or off-peak discounts.

There are no refunds on expired myki Passes.

The refund amount is calculated based on the day the refund application was submitted, not the day the pass was last used.

## Refund/Reimbursement procedures

Mobile myki customers requiring a refund must –

- complete the online 'Apply for Refund' form by using the PTV website as an anonymous customer or a registered customer; or
- contact the PTV call centre 1800 800 007; or
- visit a PTV Hub.

The customer seeking the refund must provide the ticket number to PTV, so PTV can identify the specific myki, and provide identification to PTV to verify they are the registered holder (if the myki is registered).

If a Mobile myki is managed by a separate account holder, a refund will be provided to the account holder.

Except in the case of a registered Mobile myki on a personal electronic device that the customer or account holder has reported as lost or stolen, or as set out in the conditions earlier in this Chapter regarding myki Smartcards, refunds can only be considered if the following conditions are met:

- If applying for a refund via the application form, the form has been completed correctly; and
- a claim is submitted no later than five years after the myki was last used;
- the sale of the myki can be traced; and
- documentary evidence of any claim is included, if required.

If a registered Mobile myki is reported lost or stolen a refund of the balance of the Mobile myki can be refunded without the Mobile myki being replaced. If a replacement Mobile myki is required, see 'Replacement Mobile myki' earlier in this Chapter.

#### myki Reimbursements

The following conditions apply to both myki Smartcard and Mobile myki.

In the following cases, a customer can apply for a reimbursement for myki Money or a myki Pass which has been used.

#### Severe service disruption

In the event of prolonged severe service disruption or industrial action, PTV and/or transport operators will produce special bulletins to advise of reimbursement arrangements. Severe service disruption is where regular services are unable to be provided, and replacement services are not available for an extended period of time.

Eligibility criteria for reimbursements will be determined and published for each event. Affected and eligible customers on these occasions will be identified and compensation amounts will be paid to the accounts of nominated and/or approved myki cards. No action is required by affected customers unless specifically advised (per event).

In some cases, customers may be advised to seek a reimbursement by completing the 'Apply for Reimbursement' online form available on PTV's website. The myki that the reimbursement is being requested for must have been:

- valid for travel during the stoppage; and
- not used on alternative or replacement services during the stoppage.

Customers affected by service disruptions who use non-myki tickets should apply to the relevant operator under the Compensation Code and Customer Charter.

## myki ticketing equipment faults

In case of a myki ticketing system equipment fault, customers should contact the PTV call centre on **1800 800 007** to seek a reimbursement. Customers may also complete a myki website feedback form or the 'Apply for Reimbursement' online form available on PTV's website. Customers are requested to provide as much information as possible to assist in processing their claim.

Payment of a reimbursement will be subject to verification by PTV staff. Applications are cross referenced against the central computer system which continually monitors ticketing equipment and records faults.

If a customer is charged a default fare as a result of no operational myki reader being available to touch off, they may contact the PTV call centre on **1800 800 007** to be reimbursed any amount greater than the correct fare.

#### Medical conditions

In certain circumstances, reimbursements of all or some of the value of myki Passes may be available for customers who have experienced medical problems. Reimbursements due to medical conditions will only be allowed if the application meets the following requirements:

- the customer completes the 'Apply for Reimbursement' form available on PTV's website;
- the claim is accompanied by a doctor's certificate for the days claimed (statutory declarations are not accepted as proof);
- the customer has been unable to travel owing to illness for a minimum number of days:
- for 7 day myki Pass, at least three business days;
- for 28–69 day myki Pass, at least seven days;
- for 70–365 day myki Pass, at least seven days plus two days for each 30 days or part thereof in excess of 69; and
- the myki Pass has expired.

A reimbursement based on a medical condition can be claimed for non-consecutive days of illness. However, a certificate must be produced for each period.

#### Special consideration

Reimbursements may be provided in unusual circumstances not covered by the above.

Applications for reimbursements should be made using the 'Apply for Reimbursement' form online available on PTV's website.

Customers are requested to include copies of any documentary evidence of special circumstances that supports their application.

#### Reimbursement procedures

Most reimbursements need to be made using the 'Apply for Reimbursement' online form or by contacting the PTV call centre on **1800 800 007**.

Where a myki is managed by a separate account holder, a reimbursement will be provided to the account holder (except for Commuter Club customers, where the reimbursement may be sent to the Commuter Club organisation).

Except in the case of a myki that the customer or account holder has reported as lost or stolen, reimbursements can only be considered if the following conditions are met:

- If applying for a reimbursement via the application form, the form has been completed correctly;
- a claim is submitted no later than 12 months after the date the myki was last used;
- the sale of the myki can be traced;
- documentary proof of claim is provided if required (e.g. medical certificate).

#### myki Pass conversion

A customer can have the value of the remaining days of a myki Pass on a myki converted to myki Money, provided the value of the myki Money credited does not exceed \$250 and the total myki Money balance on the myki following the conversion does not exceed \$999.99.

Customers must complete the 'Apply for Reimbursement' online form to request a myki Pass conversion.

For a myki Smartcard, the customer will be required to print out the Reimbursement Request Receipt upon submitting the online form and to post the request receipt, along with the myki Smartcard they are requesting the pass conversion for, to PTV. The myki Smartcard will be returned to the customer by post once the pass conversion is completed.

For a Mobile myki, a block will be placed on the Mobile myki while the pass conversion is completed and the customer will be informed once the pass conversion is completed, so they can continue using the Mobile myki.

If the value of the myki Money to be credited exceeds \$250 or the total myki Money balance on the myki following the conversion would exceed \$999.99, the full amount of the balance will be paid to the customer by electronic funds transfer and, if the myki is a myki Smartcard, the smartcard will not be returned.

Customers must use another myki to travel while waiting for the conversion of value to occur.

## Surrendered myki Smartcard

The conditions under this heading apply if a ticket that is a myki Smartcard is surrendered in compliance with a request made under regulation 21 of the Transport (Compliance and Miscellaneous) (Ticketing) Regulations 2017. The conditions under this heading do not apply to Mobile myki.

In the conditions under this heading:

- 'enforcement activity' means:
- (a) the serving of an official warning; or
- (b) the issue and enforcement of an infringement notice; or
- (c) the bringing and prosecuting of proceedings for an offence; and
- 'surrendered ticket' or 'surrendered myki Smartcard' means a ticket referred to in the immediately preceding paragraph.

#### Receipts

If the holder of a ticket that is a myki Smartcard surrenders their myki in compliance with a request made under regulation 21 of the Transport (Compliance and Miscellaneous) (Ticketing) Regulations 2017, the customer will be issued with a receipt for that ticket in accordance with that regulation.

#### Travel permits

If the holder of a myki Smartcard surrenders the myki to an Authorised Officer, the holder will be issued with a travel permit for, if the myki is:

- a registered myki Smartcard that has been deactivated following notification that it has been lost or stolen, the balance of the journey being undertaken by the holder of the myki;
- a myki Smartcard that has only myki Money loaded on it, the balance of the journey being undertaken by the holder of the myki;
- a myki Smartcard that has a myki Pass loaded on it and the remaining travel authorised by the pass can be ascertained, that travel up to a maximum of seven days travel;
- a myki Smartcard that has a myki Pass loaded on it and the remaining travel authorised by the pass cannot be ascertained, up to a maximum of seven days travel at the discretion of the Authorised Officer.

#### Refunds and replacements

Despite anything else in the conditions, the refund of any unused value remaining on a surrendered myki Smartcard will only be made and a surrendered myki Smartcard will only be replaced:

S 116

- (a) if making the refund or replacing the myki Smartcard would not hinder investigating or considering the need to undertake, or undertaking, any enforcement activity to which the myki Smartcard is relevant: and
- (b) if the person who has applied for the refund or replacement satisfies the person considering the application that he or she was lawfully in possession of the myki Smartcard at the time it was surrendered or is otherwise entitled to the refund or replacement.

If a surrendered myki Smartcard is defective, any replacement of the myki Smartcard or refund to the extent of any unused value remaining on the myki at the time of surrender will be made in accordance with the conditions under the heading 'Non-operational myki Smartcards' earlier in this chapter.

If a surrendered myki Smartcard has been damaged, the myki Smartcard will be replaced in accordance with the conditions under the heading 'Damaged myki Smartcard' earlier in this chapter. If the whole of any unused value remaining on the myki Smartcard at the time of surrender is not transferred to the replacement myki, that value will be refunded.

If the surrendered myki Smartcard is a myki that has been lost or stolen, any replacement of the myki Smartcard or refund to the extent of any unused value remaining on the myki at the time of surrender will be made in accordance with the conditions under the heading 'Lost or stolen myki Smartcards' earlier in this chapter.

If the surrendered myki Smartcard is a Concession myki which has been used by a person who has no entitlement to rely on the Concession myki for travel in a passenger vehicle or entry to a compulsory ticket area, the amount of any myki Money balance remaining on the myki Smartcard will be refunded on application, but that myki Smartcard will not be replaced and no refund will be made, to the extent of the whole or part of any unused value that is not myki Money remaining on the myki Smartcard at the time of surrender, except as provided in the next succeeding paragraph.

If a person referred to in the immediately preceding paragraph obtains an entitlement to rely on the Concession myki for travel in a passenger vehicle or entry to a compulsory ticket area and:

- (a) applies for the replacement of the myki Smartcard and a refund to the extent of the whole of any unused value that is not myki Money remaining on the myki Smartcard at the time of surrender;
- (b) presents evidence of the relevant entitlement to the Department of Transport within 28 days of obtaining the entitlement, the myki Smartcard will be replaced and a refund made to the extent of the whole of any unused value that is not myki Money remaining on the myki Smartcard at the time of surrender.

If the surrendered myki Smartcard is a myki that was fraudulently or, in some other way, dishonestly obtained or used, the myki Smartcard will not be replaced and no refund will be made, to the extent of the whole or part of any unused value remaining on the myki Smartcard at the time of surrender, except as provided in the next succeeding paragraph.

If the original holder of a fraudulently or dishonestly obtained or used myki Smartcard applies to the Department of Transport for the return of that myki Smartcard within 28 days of becoming aware that the myki Smartcard has been surrendered and satisfies the Department of Transport that they are not a party to the deception or dishonesty, the myki Smartcard will be replaced and a refund made to the extent of the whole of any unused value remaining on the myki Smartcard at the time of surrender.

#### **Customer compensation**

Customers holding a myki Pass valid for at least 28 days may be eligible for compensation if an operator falls below service performance thresholds under their Customer Charters. In this case customers can apply to the operator for compensation. For further details contact the relevant operator (contact information is on the last page of this manual).

#### V/LINE TICKETS

The following conditions set out the rules that apply to refunds and replacements for V/Line tickets and regional Student Passes.

#### **Unused tickets**

A V/Line ticket that has not been used on any service can be exchanged for another date or refunded, provided it is presented at a V/Line booking office before the departure date printed on the ticket. No administration fee applies.

The unused portion of a V/Line periodical ticket (Weekly, Monthly and Date-to-Date ticket) can be refunded at a staffed V/Line station. The refund will be calculated from the day the ticket was presented until its expiry date.

#### **Damaged tickets**

A damaged V/Line ticket is one that is visibly damaged or has become invalid through:

- heat damage;
- water damage;
- being bent, punched through, torn, cut or chewed;
- being covered in dirt or other foreign substance;
- damage that exceeds normal wear and tear.

Generally, a damaged ticket that is unreadable may be replaced where it is possible to verify the issue of the original ticket with the issuing station and a Declaration Form is completed detailing the circumstances. The damaged ticket must be retained and submitted with a ticket office/agent sales return to verify the replacement ticket.

## Medical or change of travel circumstances

Application for V/Line refunds on medical grounds or because of a change in travel circumstances can be made at a V/Line ticket office or V/Line staffed stations. Customers must bring copies of any documentary evidence that supports their application for special consideration.

#### Severe service disruption and customer compensation code

In the event of prolonged severe service disruption or industrial action, special bulletins will advise refund arrangements. Severe service disruption is where regular services are unable to be provided, and replacement services are not available for an extended period of time. The following conditions will normally apply:

- the application must be accompanied by the ticket;
- the ticket was valid for travel during the stoppage;
- the ticket was not used on alternative or replacement services during the stoppage;
- the application is submitted within 14 days of the expiry of the ticket.

Refunds that are based on industrial stoppage or severe service disruption do not attract an administration fee. The special bulletin will detail how to apply for the refund.

In the event that V/Line fails to meet its monthly performance targets for punctuality and reliability, V/Line will provide compensation in the form of a complimentary travel ticket to any affected customer holding a valid periodical ticket with durations of one month or more.

V/Line's performance figures are published online at vline.com.au.

All compensation claims must be made in writing to Customer Relations, Reply Paid 5343, Melbourne, Victoria 8060, or by completing the online compensation claim form on the V/Line website. For further details contact the PTV call centre on **1800 800 007**.

#### **Special consideration**

Applications can be made at the ticket office of staffed V/Line stations. Customers must bring copies of any evidence that supports the application for special consideration.

#### Lost or stolen tickets

No refunds or replacements are available for lost or stolen V/Line tickets, with the exception of Student Passes, reserved V/Line tickets, and Date-to-Date tickets for which a duplicate ticket (or tickets) may be issued.

S 116

Lost or stolen reserved seating tickets will be replaced if reported before the day of travel at any staffed V/Line station on completion of an application form.

A lost or stolen Date-to-Date ticket will be replaced with a duplicate ticket at any staffed V/Line station on completion of an application form.

For regional Student Passes the customer should return to the location it was purchased from to apply for a replacement.

#### Refund procedures

Refunds are available from staffed V/Line stations only. An application form is not required, but a refund slip must be signed by the customer.

No refund, allowance or compensation will be granted for:

- changes of timetable, reduction of services or reduction of fares during the period covered by the
- customers paying full fare who produce a valid concession card after travel has commenced or has been completed;
- disruption of services where V/Line has provided alternative or substitute transport services;
- tickets marked 'departmental';
- tickets issued in exchange for a voucher;
- tickets issued free:
- tickets that were paid for by personal cheque where notification of clearance has not been received:
- any discounted ticket stipulated in the Victorian Fares and Ticketing Manual or associated information alert as non-refundable.

No refunds or adjustments will be made after travel has taken place on the ticket.

For further assistance, phone the Main Booking Office, Southern Cross Station on (03) 9619 2187.

#### Compensation for Date-to-Date V/Line tickets

Customers holding a valid Date-to-Date V/Line ticket outside of the myki commuter area, may be eligible for compensation if an operator falls below service performance under their Customer Charters. For further details, contact the PTV call centre on 1800 800 007.

#### Surrendered V/Line tickets

The conditions under this heading apply if a V/Line ticket is surrendered in compliance with a request made under regulation 21 of the Transport (Compliance and Miscellaneous) (Ticketing) Regulations 2017.

In the conditions under this heading, 'enforcement activity' means the issue and enforcement of an infringement notice or the bringing and prosecuting of proceedings for an offence.

If the holder of the V/Line ticket surrenders the ticket to an Authorised Officer while travelling on a passenger vehicle, the customer will be issued with a travel permit for the balance of the travel authorised by the ticket up to a maximum of seven days travel.

A surrendered ticket will be retained by the Authorised Officer or the member of the police force to whom the ticket was surrendered, or by the Department of Transport, at least until:

- (a) a decision is taken to not proceed with any enforcement activity to which the ticket is relevant;
- (b) all enforcement activities to which the ticket is relevant are concluded.

When either of the events referred to in the immediately preceding paragraph occurs, the following conditions apply in respect of the surrendered ticket:

- If the ticket is a concession ticket which has been used by a person who has no entitlement to rely
  on the concession ticket for travel in a passenger vehicle or entry to a compulsory ticket area:
  - (a) the penalty specified in the notice is paid before a notice of final demand in respect of the notice is issued; or
  - (b) if the notice becomes the subject of a notice of final demand, the amount required to be paid under the order is paid.
- If a person referred to in the immediately preceding dot point obtains an entitlement to rely on the concession ticket for travel in a passenger vehicle or entry to a compulsory ticket area and –
  - (a) applies for the return of the ticket; and
  - (b) presents evidence of the relevant entitlement –

to the Department of Transport within 28 days of a decision to not proceed with any enforcement activity, or of the conclusion of all enforcement activities, to which the ticket is relevant, the ticket will be returned if it has any remaining unused value, but no replacement tickets will be issued, and no refund will be made, to the extent of the whole or part of any unused value remaining on the ticket at the time of surrender.

- If the ticket was fraudulently or dishonestly obtained or used
  - (a) no refund will be made, to the extent of the whole or part of any unused value remaining on the ticket at the time of surrender; and
  - (b) the ticket will not be returned –
  - except as provided in the next succeeding dot point.
- If the original holder of a fraudulently or dishonestly obtained or used ticket applies to the Department of Transport for the return of that ticket within 28 days of the conclusion of all enforcement activities to which the ticket is relevant and satisfies the Department that he or she was not a party to the deception or dishonesty:
  - (a) if the ticket has any remaining unused value, it will be returned to the original holder; and
  - (b) whether or not the ticket is returned under paragraph (a), the original holder is entitled to a replacement ticket or tickets, or a refund, to the extent of the whole of any unused value remaining on the ticket at the time of surrender, less, if the ticket is returned, any remaining unused value as at the date the ticket is returned.
- If the enforcement activities culminated in a successful prosecution of the holder of the ticket, an order may be sought by or on behalf of the informant for the forfeiture of the ticket. If such an order is not made by the Court, the ticket will be returned to the person prosecuted if it has any remaining unused value, but no replacement tickets will be issued, and no refund will be made, to the extent of the whole or part of any unused value remaining on the ticket at the time of surrender.
- If the enforcement activities culminated in the prosecution of the holder of the ticket and that prosecution resulted in the acquittal of the holder of the ticket on the charge or charges and if the holder makes application to the Department of Transport within 28 days of the Court's decision:
  - (a) if the ticket has any remaining unused value, it will be returned to the holder; and
  - (b) whether or not the ticket is returned under paragraph (a), the holder is entitled to a replacement ticket or tickets, or a refund, to the extent of the whole of any unused value remaining on the ticket at the time of surrender, less, if the ticket is returned, any remaining unused value as at the date the ticket is returned.
- If an infringement notice was issued and either
  - (a) the penalty specified in the notice is paid before a notice of final demand in respect of the notice is served by the Director, Fines Victoria on the ticket holder; or

(b) if the notice becomes the subject of a notice of final demand, the amount required to be paid under the notice of final demand is paid –

and if the holder of the ticket makes application to the Department of Transport within 28 days of the payment of the penalty or amount (as the case may be), the ticket will be returned to the holder if it has any remaining unused value, but no replacement tickets will be issued, and no refund will be made, to the extent of the whole or part of any unused value remaining on the ticket at the time of surrender.

- If
  - (a) an infringement notice was issued; and
  - (b) the infringement fine was registered with the Director, Fines Victoria; and
  - (c) the Director, Fines Victoria cancels enforcement of the infringement fine under section 37 of the Fines Reform Act 2014; and
  - (d) the Department of Transport withdraws the infringement notice without commencing a proceeding for the alleged offence by filing a charge-sheet –

and if the holder of the ticket makes an application to the Department of Transport within 28 days of receiving notice that the infringement notice has been withdrawn –

- (e) if the ticket has any remaining unused value, it will be returned to the holder; and
- (f) whether or not the ticket is returned under paragraph (e), the holder is entitled to a replacement ticket or tickets, or a refund, to the extent of the whole of any unused value remaining on the ticket at the time of surrender, less, if the ticket is returned, any remaining unused value as at the date the ticket is returned.
- If an infringement notice was issued, but later withdrawn and either
  - (a) a decision was made to not undertake any other enforcement activity to which the ticket is relevant; or
  - (b) an official warning is given to the holder of the ticket –

and if the holder of the ticket makes application to the Department of Transport within 28 days of receiving the notice of withdrawal or warning letter (as the case may be) –

- (c) if the ticket has any remaining unused value, it will be returned to the holder; and
- (d) whether or not the ticket is returned under paragraph (c), the holder is entitled to a replacement ticket or tickets, or a refund, to the extent of the whole of any unused value remaining on the ticket at the time of surrender, less, if the ticket is returned, any remaining unused value as at the date the ticket is returned.
- Unless the ticket is a ticket referred to in the first dot point above, if a decision was taken to not proceed with any enforcement activity to which the ticket is relevant, and if the holder of the ticket makes application to the Department of Transport
  - (a) if the ticket has any remaining unused value, it will be returned to the holder; and
  - (b) whether or not the ticket is returned under paragraph (a), the holder is entitled to a replacement ticket or tickets, or a refund, to the extent of the whole of any unused value remaining on the ticket at the time of surrender, less, if the ticket is returned, any remaining unused value as at the date the ticket is returned.
- An application under the last preceding dot point must be made no later than 28 days after the holder of the ticket receives advice from the Department of Transport that no enforcement activity to which the ticket is relevant will proceed.

#### OTHER TICKETS

No replacements or refunds are available for other tickets.

### **CHAPTER 14: ACCESSIBLE TRANSPORT**

Public transport services in Victoria are progressively being made accessible to people with disabilities, to comply with the provisions of the Commonwealth **Disability Discrimination Act 1992** and Disability Standards for Accessible Public Transport (2002).

All metropolitan and most V/Line trains are wheelchair accessible, along with most metropolitan and V/Line stations.

New trams and buses are being delivered with low floors for easy access, while an increasing number of tram stops in the Melbourne CBD and elsewhere on the tram network are being renovated into accessible stops.

#### ACCESS FOR PEOPLE USING WHEELCHAIRS AND MOBILITY AIDS

#### Metropolitan

#### **Trains**

All metropolitan trains are wheelchair accessible via a manual ramp deployed by the driver from the front carriage. Customers who need assistance boarding trains should wait on the platform near the front of the train.

Most metropolitan railway stations are wheelchair accessible and Premium stations have wheelchair accessible toilets. Customers should phone the PTV call centre on **1800 800 007** to enquire about particular requirements such as obtaining assistance from station staff at Premium stations or travelling in large groups.

#### Trams

Low-floor trams have two allocated spaces for customers using wheelchairs or mobility aids, directly inside the first set of double doors. They also have a call button so that customers who need assistance getting off the tram can alert the driver to deploy a bridging plate at the door threshold.

#### Buses

Over 80 per cent of Melbourne's bus services are wheelchair accessible, including SkyBus. The driver deploys a manual ramp from the door at the bus stop kerb.

Customers should contact the relevant operators to find out which services are operated with low-floor buses. Some bus companies' timetables also show which services are operated by low-floor buses.

#### Regional

#### V/Line trains and coaches

All V/Line stations are wheelchair accessible. All trains are accessible via a portable wheelchair ramp deployed by the conductor on request. Space for customers with disabilities on trains may be limited and customers may be restricted to particular parts of the train.

Conductors and station staff are available on request to further assist customers.

Wheelchair accessible toilets are available on all Sprinter and V/Locity railcars, while limited accessible toilet facilities are available on locomotive-hauled services. Some V/Line coach services are wheelchair accessible.

PTV encourages customers who require accessible travel to plan their journey in advance by calling the PTV call centre on **1800 800 007** at least 24 hours before travel.

#### Regional town buses

Certain regional town bus routes are operated with low-floor buses. The driver deploys a manual ramp from the door at the bus stop kerb.

Customers should contact the relevant operator to find out which services are operated with low-floor buses.

## Mobility aids - regional and metropolitan services

A mobility aid (wheelchair, scooter or motorised vehicle) needs to:

- fit within an allocated space of 1300 mm (length) x 800 mm (width);
- be no more than 750 mm wide at a height 300 mm above the ground to fit between the wheel axles of a bus;
- have anchor points if the journey is on a V/Line coach.

Additionally, the total weight of the mobility aid, its user and any attendants must be less than 300 kg, as this is the maximum load for boarding devices such as ramps.

Mobility aids that exceed these standard wheelchair dimensions (800 mm wide x 1300 mm long) may not be able to be accommodated.

#### ASSISTANCE ANIMALS

Guide dogs, guide dogs in training, hearing guide dogs and animals identified by an Assistance Animal Pass or an interstate assistance animal accreditation are permitted to travel on all public transport services. All other animals travel subject to conditions in Chapter 15.

Animals that only provide companionship and support will not qualify for the Assistance Animal Pass.

The Assistance Animal Pass has been developed to assist people with an ongoing disability who are unable to use public transport without an assistance animal.

The Assistance Animal Pass is only issued to people who can demonstrate their animal has been trained as an assistance animal which alleviates the effects of their disability.

Types of assistance animals covered by the Assistance Animal Pass include:

- Mobility Support Animals: trained to help people with physical disabilities who use wheelchairs or have difficulty moving;
- Medical Alert Animals: trained to assist their handlers before and during a medical emergency such as epilepsy, changes in blood pressure or blood sugar;
- Psychiatric service animals: trained to provide support to people with psychiatric disabilities such as Post-Traumatic Stress Disorder, anxiety and panic attacks.

For more information contact the PTV Hub on (03) 9027 4930.

Note: If travelling on V/Line services a seat must be booked for the assistance animal. Assistance animals travel free.



For all other animals, refer to Chapter 15.

## CHAPTER 15: BICYCLES, ANIMALS AND LUGGAGE DANGEROUS GOODS

Items likely to injure or endanger other persons are not permitted to be carried on passenger vehicles in Victoria.

Prohibited items include, but are not limited to:

- flammable liquids and gases (petrol, kerosene, LPG, propane);
- firearms (assembled or disassembled);
- explosives;
- corrosive or acidic chemicals.

Oxygen tanks for medical personal use may be carried. The oxygen cylinder must be secured in an upright position and in a way that protects it from inadvertent collisions.

## **BICYCLES**

## Metropolitan trains

Bicycles (including battery operated bicycles) can be carried free on metropolitan trains at any time. Cyclists must not, at any time, board at the first door of the first carriage, or store a bicycle in the area adjacent to this door, as this area is designated for customers with mobility aids. Bicycles must not obstruct passageways or doorways and must not inconvenience other customers.

Only folding bicycles are permitted on rail replacement bus services.

As a courtesy to fellow customers, cyclists are requested to avoid heavily congested carriages.

#### V/Line trains

Bicycles can be carried free on V/Line trains subject to availability of space. On V/Line trains, bicycles must be stowed in the location(s) designated by the conductor. V/Line trains have limited space for bicycles. If a V/Line conductor determines that there is not sufficient room to carry a bicycle on a V/Line train, it will not be able to be carried on that train. Bicycles must not obstruct passageways or doorways and must not inconvenience other customers.

Bicycles are permitted on rail replacement bus services, but must be loaded and unloaded by the owner, and are carried at the owner's risk.

As a courtesy to fellow customers, cyclists are requested to avoid heavily congested carriages.

#### V/Line coaches

Bicycles are not permitted on these services. The exceptions are, if space is available:

- on coaches used to replace V/Line train services; and
- on coach services equipped to carry bicycles on which a V/Line name or logo is affixed or displayed.

Please see V/Line's website, **vline.com.au**, for a list of applicable services. Bicycles will be accepted on a first-come first-served basis only.

Folding bicycles are permitted on all services.

Note: the owner of the bicycle is to load/unload it to/from the coach. Bicycles are carried at the owner's risk.

#### Trams, metropolitan buses and regional town buses

Bicycles are not permitted inside these vehicles, at any time, including buses used to replace train services, with the exception of folding bicycles.

Buses fitted with external bike racks on the routes listed below are able to accommodate bicycles:

#### Metropolitan routes

- 510 (Essendon to Ivanhoe) and
- 512 (Strathmore to East Coburg) and

#### Regional routes

- 70 (Bendigo Railway Station to Strathfieldsaye) and
- Cowes to Anderson to Wonthaggi

Use of external bike racks is on first come first serve basis. Customers must load and unload their own bicycles.

## **Folding bicycles**

Folding bicycles can be carried free on metropolitan trains, trams and buses, V/Line trains and coaches, and regional town bus services at any time.

Folding bicycles must be folded before boarding when using metropolitan bus or tram and V/Line coach.

On metropolitan buses folding bicycles cannot be stored in parcel racks. On V/Line trains and coaches, folding bicycles cannot be stored in overhead luggage racks.

A folding bicycle means a bicycle that has small wheels and frame latches allowing the frame to be collapsed. When folded, bicycles must not exceed the dimensions of 82 cm long x 69 cm high x 39 cm wide and have wheel rims no more than 20 inches (51 cm) in diameter.

Regular bicycles of any size, with or without wheels, are not considered folding bicycles and are subject to the conditions above regarding bicycles on public transport.

Failure to comply with the above restrictions may constitute an offence against the Transport (Compliance and Miscellaneous) (Conduct on Public Transport) Regulations 2015.

#### Bicycle lockers

Some metropolitan and V/Line railway stations have bicycle lockers, which can be used to store bicycles, helmets and safety vests.

Customers may obtain lockers for up to 3 months by paying a bond, which will be returned at the end of the period (provided the locker is clean, undamaged and that the locker key is returned in a serviceable condition). This period can be extended beyond 3 months if renewal is applied for on or before the expiry date. Some Premium Stations such as Southern Cross have a self-storage locker system.

Bicycle lockers at unstaffed railway stations may be reserved at a nearby staffed railway station.

Items are stored in bicycle lockers at the customer's risk. Operators will not be liable for any loss of or damage to items stored in bicycle lockers.

#### Bicvcle cages

Bicycle cages have been installed at a number of metropolitan and V/Line railway stations. A bicycle cage allows the storage of over 20 bicycles in a cage secured by a locked door that is opened with an electronic swipe card.

Customers can obtain a parking place in a bicycle cage by contacting Bicycle Network Victoria and by paying a refundable deposit for a swipe card that provides access to the cage.

For further information on bike cage locations and use contact Bicycle Network Victoria on 1800 639 634 or visit by.com.au.

Transport operators and Bicycle Network Victoria will not be liable for any loss or damage to items stored in bicycle cages.

#### **SURFBOARDS**

#### Metropolitan and regional town services

Surfboards can be carried for free on metropolitan trains. Surfboards must not obstruct passageways or doorways and must not inconvenience other customers.

On metropolitan trains, surfboards must not be placed near the first door of the first carriage, as this space is designated for customers with mobility aids.

## Customers with surfboards are requested to avoid travelling during peak periods.

Surfboards are not permitted on board metropolitan trams and buses or regional town bus services at any time.

#### V/Line

Surfboards can be carried free of charge on V/Line trains, if there is space available. Surf skis, sailboards, canoes and similar items are not permitted on V/Line trains.

V/Line coaches do not carry surfboards, surf skis, sailboards, canoes and similar items.

However, surfboards and boogie boards may be carried on coach services along coastal routes subject to available space on the day of travel. Customers are to be aware that this applies to both the forward and return journeys.

Call the PTV call centre on 1800 800 007 for further information.

#### LUGGAGE ON V/LINE SERVICES

The luggage allowance on V/Line train and coach services is 30kg per customer (one item up to 20 kg) plus one item of hand luggage.

On V/Line trains, customers' luggage can be stowed in overhead racks above the seats and in the luggage rack at the end of each carriage. On V/Line coaches, luggage can be stowed in overhead racks above the seats or in the luggage space underneath the coach.

Prams, pushers and strollers (weighing up to 20 kg), children's car seats, wheelchairs and small items of sporting and camping equipment (a set of golf clubs or snow skis, stocks and boots will be treated as one piece of luggage) will also be carried as luggage. Surf skis, sailboards, canoes and similar items will not be carried as luggage.

Customers are advised to keep their hand luggage with them at all times when travelling and to carry all personal medication, keys and valuables including laptops and electronic devices, in their hand luggage.

Customers with special needs can seek assistance with luggage from station staff, train conductors and coach drivers when boarding, alighting or transferring between services.

#### Checked luggage

A checked luggage service is available for some V/Line train services (on the Bairnsdale, Shepparton, Albury, Swan Hill and Warrnambool lines). The service is only offered at and between some stations. For more details on which stations and train services offer a checked luggage service, please visit **vline.com.au** or call PTV call centre on **1800 800 007**.

Customers must check in their luggage at least 30 minutes before their service is scheduled to depart. Wherever possible, the luggage will travel on the same service (wheelchairs, sporting equipment, prams and similar items must travel on the same service).

Customers must clearly label all luggage with their name and address, their destination and the date and service they are travelling. All previous luggage tags must be removed.

Luggage can only be sent to the customer's destination. If that location is unstaffed, the customer must collect the luggage as soon as it arrives.

Customers who lose their luggage tags must sign a declaration giving a description of the items and indemnifying V/Line against any loss or claim for wrong delivery. V/Line will only return the luggage if sufficient evidence of ownership is provided.

At Southern Cross Station, checked luggage will be delivered to the platform beside the train or beside the coach immediately on arrival. Luggage unclaimed on arrival will be transferred to the luggage hall. At other stations or stops, luggage will be delivered on the platform beside the train or on the roadside beside the coach.

Checked luggage will not operate on coaches replacing train services during planned disruptions.

## Liability and insurance

V/Line may pay up to \$600 for checked luggage to any customer whose checked luggage is lost, damaged or delayed as a result of negligence by V/Line's employees, agents or contractors but only when:

- the items were in a suitcase, bag or other receptacle that was securely locked and clearly labelled with the customer's name, address and destination;
- the luggage was handed to an employee, agent or contractor of V/Line and a luggage tag was obtained for each item.

Customers are advised to lock and clearly label all luggage with their name and contact details.

V/Line is not liable for any loss, damage or delay to any luggage on board its trains or coach services (see exception for checked luggage above), including luggage stored in coach luggage compartment and items such as bicycles, surfboards, sporting or camping equipment. Customers who require cover for loss, damage or delay to luggage should obtain appropriate travel insurance.

#### PRAMS, SHOPPING JEEPS AND GOLF BUGGIES

Prams, pushers, shopping jeeps, golf buggies and similar items can be carried for free on public transport services, as long as the comfort, access and safety of other customers are not affected.

#### MOTORISED VEHICLES

Petrol-driven vehicles of any kind are not permitted on public transport services for safety reasons. This includes a petrol-driven bicycle.

Electrically-driven mobility aids (such as wheelchairs and scooters) and bicycles are permitted on public transport, but must conform to the dimensions given in Chapter 14 of this manual.

#### ANIMALS

Guide dogs, guide dogs in training, hearing guide dogs and animals identified by an Assistance Animal Pass or an interstate assistance animal accreditation are permitted to travel on all public transport services (see Chapter 14). All other animals travel only if permitted by and subject to the conditions below.

#### **Metropolitan services**

Dogs that are muzzled and on leads are permitted on metropolitan trains only.

It is strongly advised that customers with dogs do not travel on weekdays between 7 am and 9 am or between 4 pm and 6 pm.

Dogs are not allowed on seats, are not allowed to block doorways or passageways and must be controlled by their owner at all times.

Small animals can travel on metropolitan trains, trams and buses (including rail replacement buses), but they must be in a suitable container.

Other animals are not permitted.

Owners must clean up any mess created by their animals.

#### V/Line services

Other animals are not permitted to travel on V/Line coach services (including rail replacement coach services).

Small animals (including cats and dogs) are permitted to travel on all V/Line train services in a suitable container.

It is recommended that the container:

- is of a suitable size for the animal being carried
- provides suitable ventilation for the animal
- is secure to contain the animal for the duration of the journey
- is clean.

Suitable containers must be stored in the assigned storage locations on board each train and are not allowed on seats or to block doorways or passageways.

It is strongly advised that customers with small animals in suitable containers do not travel on weekdays between 7am and 9am or between 4pm and 6pm.

Owners must clean up any mess created by their animals.

#### FOOD AND BEVERAGES

#### V/Line trains

Customers may bring their own food and non-alcoholic drinks on board V/Line trains but must be mindful of other customers and avoid strong smelling food.

#### V/Line coaches

Cold packaged food can be consumed on board V/Line coaches. Drinks must have a lid. No hot food or drink is to be consumed on board V/Line coaches.

## BICYCLES AND ANIMALS ON RAIL REPLACEMENT SERVICES

#### Metropolitan rail replacement bus services

Only Assistance Animals (see Chapter 14) and animals in a suitable container are permitted.

No other animals are permitted.

Only folding bicycles are permitted on these services.

## V/Line rail replacement bus/coach services

Only Assistance Animals (see Chapter 14) are permitted on these services.

No other animals are permitted (even if in a suitable container).

Bicycles are permitted on these services, if the bus or coach is equipped to carry bicycles and space is available.

Bicycles must be loaded and unloaded by the owner, and is carried at the owner's risk.

## CHAPTER 16: TICKETING PROCEDURES AND INFRINGEMENT NOTICE PROCESS **CUSTOMER OBLIGATIONS**

S 116

Customers who observe or experience bus drivers, conductors or other staff accepting money without issuing a ticket or topping up a myki are requested to report this to the PTV call centre on **1800 800 007** for further investigation.

#### BUS DRIVER OBLIGATIONS

Bus drivers are required to sign on with their shift details to the ticketing system, if present, as they leave the depot and sign off at the end of their shift.

Bus drivers are not permitted to accept money without issuing a valid ticket or issuing or topping up a myki. If a customer pays for their ticket and does not take it, the driver must call them back and give it to them. If the customer declines to accept the ticket the driver must leave it in their change tray until the customer leaves the bus, when it can then be discarded.

#### TRAM DRIVER OBLIGATIONS

Tram drivers are responsible for signing onto the ticketing system when they enter the tram. This should occur before leaving the depot to ensure the ticketing equipment is operational. Drivers must not sign off before arriving at their final destination or depot.

#### AUTHORISED OFFICERS

Authorised Officers are persons employed to perform statutory duties and functions under the Transport (Compliance and Miscellaneous) Act 1983 (the Act).

Authorised Officers are trained in relevant law and procedures, must pass a stringent probity check and satisfy the qualification requirements before being authorised by the Secretary.

Where a person is detected by an Authorised Officer travelling on public transport without a valid ticket, and the person has had a reasonable opportunity to purchase a ticket and/or top up a myki and/or touch on, the Authorised Officer may inform the person that they intend to report the matter to the Department of Transport. If this happens, that the person may receive an official warning or infringement notice in the mail.

#### REPORT OF NON-COMPLIANCE

To report an offence, an Authorised Officer will compile a 'Report of non-compliance', which contains a summary of the non-compliance alleged, the name and address of the person being reported, the location of the occurrence, the time, date, etc. This document, along with any evidence such as a surrendered ticket, is forwarded to the Department of Transport. The documentation is checked for completeness and, if deemed appropriate, an infringement notice is generated and posted to the alleged offender.

Where a person is reported for a ticketing and/or a behavioural offence, the Authorised Officer must inform the person in clear terms what offence the officer believes the person has committed.

Authorised Officers are empowered under section 218B of the Act to request the name and address given by a person whom the officer reasonably believes to have committed an offence, and to request that a person provide evidence of the correctness of their name and address.

If a person is requested to state their name and address, and the person fails or refuses to give their name and address or gives false details, that person is committing another offence.

The Authorised Officer may also request the person to provide evidence of the correctness of the name and address provided.

#### INFRINGEMENT NOTICE PROCEDURES

The Department of Transport undertakes the enforcement functions relating to the Conditions, including the issuing and management of infringements.

Upon receiving an infringement notice a person has 28 days (from the notice date) to deal with the matter. If the penalty amount is paid within 28 days, the matter is finalised and no further action is taken

If the penalty amount is not paid within 28 days, a Penalty Reminder Notice is generated and sent to the same address to remind the alleged offender of the overdue payment. The Penalty Reminder Notice adds additional costs to the penalty. The matter can still be finalised by payment of the penalty (plus administrative costs) within 21 days from the date of the Penalty Reminder Notice.

If a person wishes to pay the penalty but because of genuine financial hardship, cannot afford to pay it in one payment, they are encouraged to contact the Department of Transport who may grant an extension of time to pay. The Department of Transport system does not allow for part payments – the whole amount must be paid to finalise the matter. The Department telephone number for infringement payment enquiries is (03) 9200 8111.

The person may also apply to the Director, Fines Victoria for a payment arrangement to make payments by instalments or may request that the Department refer the infringement to the Director, Fines Victoria for management by a payment arrangement.

Where no contact has been made with the Department of Transport before the 21 day Penalty Reminder Notice period has expired, and the infringement notice remains unpaid, the matter is registered with the Director, Fines Victoria for enforcement.

Once the matter is registered with the Director, Fines Victoria, any enquiries about the matter must be directed to Fines Victoria.

For such enquiries, or for more information about other options available to deal with infringement notices, please call Fines Victoria on (03) 9200 8111 or visit fines.vic.gov.au.

Unpaid infringement notice matters for children are handled by the Children's Court. For enquiries please call (03) 8638 3300.

The Work and Development Permit scheme is an initiative to provide vulnerable and disadvantaged people with a non-financial option to address their fine debt, allowing an eligible person to work off their fine debt by participating in certain activities and treatment.

The Family Violence Scheme is a specialised scheme to support people affected by family violence within the fine system. The scheme allows people to apply to Fines Victoria to have their infringement fines withdrawn if family violence substantially contributed to the offence or it is not safe for them to name the responsible person.

#### Paving a fine

Customers can pay the fine in full:

- in person at any post office;
- by phone on 1300 303 505;
- online at Post Billpay;
- by mail: detach the payment section of the fine. Send it with a non-negotiable cheque or a money order (do not send cash) to:

Department of Transport GPO Box 2392 Melbourne, Victoria 3001.

#### **OBJECTIONS TO INFRINGEMENT NOTICES**

If a person wishes to have an infringement notice reviewed, this may be done in writing by letter to:

Department of Transport Case Review Team Public Transport Regulatory Operations GPO Box 2392 Melbourne, Victoria 3001

or by email to ptro@ecodev.vic.gov.au and should include:

- infringement number;
- customer's name;
- customer's address (if changed since the infringement);
- reason for review;
- contact telephone number.

Upon receipt of a request for review, the infringement process is put on hold, which means the 28 day period is suspended until a decision is made whether to uphold or reject the appeal.

If not satisfied with the decision, a person may elect to have the matter taken before a Magistrate. A person may also elect to have the matter dealt with in Court without the appeal process taking place, by notifying the Department of Transport on receipt of the infringement notice.

# CHAPTER 17: MYKI TERMS OF USE GENERAL CONDITIONS

A myki Smartcard or Mobile myki is issued and must be used subject to the Conditions as amended, replaced or consolidated from time to time.

The myki may only be used to obtain or prove an entitlement to use a public transport service to which the Conditions apply. Subject to all applicable conditions and the regulations made under the **Transport (Compliance and Miscellaneous) Act 1983**, the myki may be used to obtain or prove an entitlement to use a public transport service by:

- (a) doing one or more of the following:
  - paying money to PTV and having that amount recorded in the account associated with the
    myki and as stored value ('Value') on the myki for the purpose of using Value to pay for
    public transport services;
  - (ii) paying directly for a public transport service and having the authority to use the public transport service ('Product') recorded on the myki;
  - (iii) having a Free Travel Pass to which the cardholder is entitled recorded on a myki Smartcard; and
- (b) touching on and touching off the myki in accordance with the Conditions.

Where a cardholder makes a payment from Value on the myki in accordance with the Conditions contained in this manual, the amount of the payment will be deducted from that Value. Value and Product may only be added to the myki by such means as are specified in this manual.

A myki Smartcard is and remains the property of PTV.

PTV or its authorised representatives may inspect, deactivate, suspend or take possession of a myki Smartcard or require its return at any time in their discretion without notice to the cardholder or any account holder, and the cardholder and any account holder must comply with any directions of PTV or its representatives in this regard. The cardholder and any account holder must not alter, tamper or interfere with the myki Smartcard or knowingly use a defective myki Smartcard.

PTV or its authorised representatives may inspect, deactivate or suspend a Mobile myki at any time in their discretion without notice to the Mobile myki holder or any account holder and the cardholder and any account holder must comply with any directions of PTV or its representatives in this regard.

The Mobile myki holder and/or any Mobile myki account holder must not, whether digitally or otherwise, alter, tamper, interfere with or manipulate the Mobile myki or knowingly use a Mobile myki that has been digitally altered, tampered with, interfered with or manipulated, so that it functions in a way that is not authorised by these Conditions.

Transactions which would result in the Value on the myki exceeding the maximum amount specified in this manual will be rejected. The myki may not be able to be used if the Value falls below the relevant minimum amount specified in Chapter 8 of this manual.

If PTV, in its absolute discretion, allows the myki to operate with a debit (negative) Value balance, the cardholder or, in the case of a registered myki, the account holder, must pay PTV any debit (negative) balance on the myki upon request by PTV and any Value subsequently added to the myki will be applied first by PTV to any debit (negative) balance.

The cardholder or any account holder, as is applicable, is liable to pay the fees and charges as published in this manual from time to time. The applicable fees and charges may be deducted from the Value on the myki.

Unless the myki is registered, any person presenting the myki may redeem Value on the myki for myki Money (less any amounts owed by the cardholder or any account holder to PTV), subject to complying with any applicable Conditions. PTV is entitled to reject an application to redeem Value on a myki if there has been a material breach of the Conditions.

#### UNCLAIMED MONIES

Until five years after the last use of the myki or the last activity on the myki Account not initiated by PTV, PTV will hold all money representing Value on the myki unless, before that time, the Value is redeemed in accordance with the Conditions. After that time, such money, other than amounts the value of which is less than \$20 (or any higher amount prescribed under the **Unclaimed Money Act 2008**) will be 'unclaimed money' for the purposes of that Act and will only be able to be claimed from the Registrar of Unclaimed Money.

Apart from the right to redeem Value in accordance with the Conditions, neither the cardholder nor any account holder has any legal, equitable or other right or interest in relation to money representing Value on the myki. No trust or other fiduciary relationship exists between PTV and the cardholder or PTV and any account holder. PTV owns all data and expressions of that data resulting from, or in respect of, transactions generated or processed in relation to use or operation of the myki.

Any complaint about a public transport service must be raised directly with the operator. A complaint in relation to the myki or myki Account may be made by contacting PTV at **ptv.vic.gov. au** or by calling the PTV call centre on **1800 800 007**. If a complaint in relation to the myki is not resolved by contacting PTV, the Public Transport Ombudsman provides a cost-free, independent and accessible dispute resolution scheme. Further information about the Public Transport Ombudsman is available at **ptovic.com.au** or by calling **1800 466 865**.

PTV's records are, in the absence of manifest error, conclusive of the amount of Value on the myki and any other matter in relation to the myki Account or the myki. PTV may adjust the myki Account or myki balance retrospectively if PTV reasonably believes that either of them is incorrect.

If any part of the conditions in this Chapter is invalid, the conditions are invalid only to the extent of such part without invalidating the remaining conditions.

## Registered myki

If requested, PTV will register a myki as set out in Chapter 4, subject to the following conditions.

Each registered myki must have a person registered with PTV as an account holder. The account holder will manage, and the cardholder will use, the registered myki in accordance with the rights and obligations given to each of them under the Conditions. An account holder may manage multiple myki accounts. PTV is entitled to rely upon any instructions given by the account holder in relation to the registered myki.

The cardholder or account holder must advise PTV as soon as possible if a registered myki is lost or stolen. PTV will deactivate the registered myki following notification by either the cardholder or the account holder that it is lost or stolen. If a registered myki is lost or stolen, the cardholder or account holder has no liability in respect of that myki, or for any costs incurred using that myki, after the time the loss or theft of the myki is notified to PTV, other than any fees which apply.

Where a registered myki has been lost or stolen, the cardholder or account holder may obtain a replacement registered myki subject to complying with the Conditions, which, at PTV's discretion, may involve payment of a fee as specified in this manual.

Where a registered myki has been replaced, PTV will, after deducting any amounts owed to PTV, transfer the Value and/or Product from the registered myki which is being replaced to the new registered myki. Any money payable by PTV in respect of the redemption of Value on a registered myki will only be payable to the account holder.

## CHAPTER 18: DEFINITIONS AND INTERPRETATION DEFINITIONS

In this manual, the following definitions apply:

'account holder' means the person in whose name an account associated with a myki is registered and who has authority to manage that account.

'authorised officer' has the same meaning as in section 208 of the Transport (Compliance and Miscellaneous) Act 1983.

The relevant text of section 208 reads:

- 'authorised officer' means a person authorised by the Secretary under section 221A or 221AB.

**'authorised person'** has the same meaning as 'authorised person (ticketing)' in regulation 5 of the Transport (Compliance and Miscellaneous) (Ticketing) Regulations 2017.

The relevant text of Regulation 5 reads:

- 'authorised person (ticketing)' means -
  - (a) an authorised officer; or
  - (b) a member of the police force; or
  - (c) a protective services officer; or
  - (d) a person employed by a passenger transport company or a bus company who has duties in relation to the issue, inspection or collection of tickets for travel in a passenger vehicle or for entry to a compulsory ticket area; or
  - (e) a person (other than a person referred to in paragraph (a) or (d)) appointed in writing by a passenger transport company or a bus company or the Secretary, the Head, Transport for Victoria or the Public Transport Development Authority for the purposes of these Regulations; or
  - (f) if a bus company is a natural person, that person.

#### 'boundary tram stop' means:

- (a) a tram stop designated by name and stop number on the Free Tram Zone Map in Chapter 9;
- (b) Docklands Drive tram terminus;
- (c) Elizabeth Street tram terminus;
- (d) Marvel Stadium tram terminus;
- (e) Victoria Harbour tram terminus.

'bus' has the same meaning as in section 3(1) of the Bus Safety Act 2009.

The relevant text of section 3(1) reads:

#### 'bus' means -

- (a) a motor vehicle that has been built
  - (i) with seating positions for 10 or more adults (including the driver); and
  - (ii) to comply with the requirements specified in the Australian Design Rules for a passenger omnibus (within the meaning of those Rules);
  - (b) a motor vehicle prescribed to be a bus;
  - (c) a motor vehicle which the Safety Director has declared to be a bus under section 7(1) but does not include –

#### \*\*\*\*

- (e) a motor vehicle prescribed not to be a bus;
- (f) a motor vehicle which the Safety Director has declared not to be a bus;
- (g) a vehicle known as a Hummer;

## Examples

1. A passenger car modified to have more than 9 seats (for example, a stretch limousine) is not a bus.

S 116

- 2. A motor vehicle that is built as a bus but which has had seats removed so that it seats less than 10 adults is still a bus
- 3. A motor vehicle built overseas as a bus is a bus unless it is a motor vehicle built to be a Hummer.

'bus company' has the same meaning as in section 2(1) of the Transport (Compliance and Miscellaneous) Act 1983.

The relevant text of section 2(1) reads:

'bus company' means a person or body that is a party to a contract with the Crown or the Secretary on behalf of the Crown or the Public Transport Development Authority, for the provision of any transport services (including a service contract within the meaning of the Bus **Services Act 1995**) but does not include a person or body that is a passenger transport company.

'bus route' means the route of operation of a bus.

'bus stop' means a place designated by means of a sign and forming part of a bus route where a bus stops for persons to board and leave the bus.

'business day' has the same meaning as in section 2(1) of the Transport (Compliance and Miscellaneous) Act 1983.

The relevant text of section 2(1) reads:

- 'business day' means a day that is not:
  - (a) a Saturday or a Sunday; or
  - (b) a day that is wholly or partly observed as a public holiday throughout Victoria.

'cardholder' means a person who uses a myki for travel or an entry to a compulsory ticket area or for any related purpose.

'compulsory ticket area' or 'station paid area' has the same meaning as 'compulsory ticket area' in regulation 5 of the Transport (Compliance and Miscellaneous) (Ticketing) Regulations 2017.

The relevant text of regulation 5 reads:

- 'compulsory ticket area' means
  - an area of land or an area within premises owned or occupied by a passenger transport company that is designated by the passenger transport company by means of signs in or near the area as an area for entry to which a ticket valid for that entry is required; or
  - (b) if a railway station is specified by the Secretary in a notice published in the Government Gazette as a station to which this paragraph applies –
    - a platform at that station;
    - a waiting room or area adjoining a platform from which the platform can be accessed without the need to pass a smartcard and digital card reader or a ticket barrier;
    - (iii) an area between a platform and any smartcard and digital card reader or ticket barrier that it is necessary to pass to gain access to the platform.

'concession entitlement' means an entitlement to rely on a concession ticket for travel in a passenger vehicle or entry to a compulsory ticket area set out in Chapter 3.

'Concession myki' means a myki that is a concession ticket within the meaning of paragraph (a) of the definition of that expression.

'concession ticket' has the same meaning as in regulation 5 of the Transport (Compliance and Miscellaneous) (Ticketing) Regulations 2017.

The relevant text of Regulation 5 reads:

- 'concession ticket' means a ticket that, in accordance with conditions determined under section 220D of the Act –
  - (a) authorises free travel, or travel at a price less than the full fare, in a passenger vehicle; or
  - (b) authorises free entry, or entry at a price less than the full price for entry, to a compulsory ticket area
- **'customer'** means a person who holds a ticket. In the case of a myki, the customer is the cardholder; where the account holder is the relevant party, this is indicated in the text.
- 'Day Travel Pass' means the paper ticket specified in Chapter 12.
- 'digital card' has the same meaning as 'digital card' in regulation 5 of the Transport (Compliance and Miscellaneous) (Ticketing) Regulations 2017.

The relevant text of regulation 5 reads:

- 'digital card' means a software application on a personal electronic device or other thing
  processed through a software application on a personal electronic device that may be lawfully
  used for the purpose of obtaining or providing an entitlement to use a public transport service.
- **'Doncaster Park and Ride'** means the bus stop at the site bounded by Doncaster Road, Hender Street and the Eastern Freeway known as the Doncaster Park and Ride and forming part of metropolitan bus routes numbers 207, 280, 282, 284, 285, 309, 907 and 908.
- **'entitlement to use a public transport service'** has the same meaning as in section 2(1) of the **Transport (Compliance and Miscellaneous) Act 1983**.

The relevant text of section 2(1) reads:

- 'entitlement to use a public transport service' includes an entitlement to use a public transport service arising under a contract or arrangement with, or under a licence or permission given by, the Public Transport Development Authority or a bus company or a passenger transport company; and
- 'fare' means the price for travel in a passenger vehicle or entry to a compulsory ticket area.
- **'free tram zone'** means, for each tram route specified in the Free Tram Zone Table in Chapter 9, the tramway between and including the boundary tram stops specified in that Table opposite the number of that route.
- 'free travel pass' means a product or document that authorises travel in a passenger vehicle and entry to a compulsory ticket area without charge.
- 'Government Gazette' means the Victoria Government Gazette.
- 'guardian' means a person, other than a parent of a child, who has the care of the child.
- 'journey' or 'trip' means:
- (a) travel between two railway stations by train or any substitute mode of transport provided by the operator which must be continuous except for any breaks necessary for the sole purpose of changing trains or modes of transport; or
- (b) continuous travel on a single tram or bus to a scheduled destination for that tram or bus, but, if the travel to that destination is not able to be completed on that tram or bus, includes travel on a replacement tram or bus provided by the operator.
- 'Mobile myki' means a myki that is a digital card.
- 'mode of transport' means a tram, train or bus.
- 'month' means the period of time between the same dates in successive calendar months.
- 'myki' has the same meaning as 'myki' in regulation 5 of the Transport (Compliance and Miscellaneous) (Ticketing) Regulations 2017.

The relevant text of regulation 5 reads:

- 'myki' means a ticket that is
  - a smartcard, as defined in section 208 of the Act or a digital card that is capable of –
  - (a) recording a myki product or myki money; and
  - (b) in respect of myki money
    - (i) recording the value of that myki money; and
    - (ii) transferring information to other electronic devices so as to effect modifications to that value to reflect payment for travel in a passenger vehicle or entry to a compulsory ticket area; and
    - (iii) recording that value as so modified;

'myki check' means a machine which enables a customer to view the contents of their myki, including myki Money balance, myki Pass, transactions and travel history and which is not a quick top up machine.

'myki machine' means a vending machine which sells Full Fare myki Smartcard and permits the topping up of any myki Smartcard with myki Money or a myki Pass.

'myki Money' means a dollar amount paid to PTV and recorded as value on a myki.

**'myki Money balance'** means the dollar amount recorded as value on a myki at any given time and includes a negative amount.

'myki Pass' means a pre-purchased product.

'myki reader' means an electronic device capable of –

- (a) transferring information from and to a myki and recording that information; and
- (b) modifying the myki Money balance on a myki –

when the myki is touched on or touched off using the device.

'myki retailer'means the place of business of a retail agent equipped to sell and top up myki Smartcards.

'myki Smartcard' means a myki that is a smartcard.

'night coach network service' means a V/Line coach service, operated as part of the Night Network described in Chapter 4, that starts from Southern Cross railway station coach terminal and stops at railway stations to and including Waurn Ponds, Bendigo, Wendouree, Seymour or Traralgon.

## 'operator' means:

- (a) Metro Trains Melbourne Pty Ltd [trading as Metro] (ACN 136 429 948) and KDR Victoria Pty Ltd [trading as Yarra Trams] (ACN 138 066 074), each a passenger transport company under the **Transport (Compliance and Miscellaneous) Act 1983**;
- (b) V/Line;
- (c) a passenger transport company under the **Transport (Compliance and Miscellaneous) Act 1983** that has entered into a contract with the Secretary or PTV for the provision by that person of a service carrying customers by tram or train;
- (d) a bus company.

**'outer urban bus zone'** means the bus routes, or parts of bus routes, specified as being in Zone 3 or Zone 4 in the paragraphs and tables under the headings 'Metropolitan bus routes extending outside the Melbourne metropolitan area' and 'Night Bus network routes'.

'passenger service' means a public transport service that is a tram, train or bus service provided by an operator.

**'passenger vehicle'** means a tram, train or bus operated by or on behalf of an operator.

'personal electronic device' has the same meaning as 'personal electronic device' in regulation 5 of the Transport (Compliance and Miscellaneous) (Ticketing) Regulations 2017.

The relevant text of regulation 5 reads:

- 'personal electronic device' means an electronic device on which a digital card is stored and that
  contains one or more imbedded computer microchip capable of receiving, storing, processing
  and transferring information.
- **'Premium railway stations'** means staffed metropolitan railway stations that have a customer service centre and additional customer facilities.
- **'product'** means an authority, electronically recorded on a myki, to travel in a passenger vehicle and enter compulsory ticket areas within the zone or zones, and during the period of time, specified, subject to compliance with all other applicable conditions contained in this manual.
- **'PTV Identification'** or **'Public Transport Victoria ID'** or **'PTV ID'** means a card entitling the holder to rely on a concession ticket described in Chapter 3.
- **'Public Transport Authorities'** means PTV and any agent, contractor or delegate of PTV including public transport operators.
- 'public transport service' has the same meaning as in section 208 of the **Transport (Compliance and Miscellaneous) Act 1983**. The relevant text of section 208 reads:
- 'public transport service' means a service provided by a bus company or a passenger transport
  company to transport members of the public, and includes any ancillary matters such as allowing
  entry to any place used in relation to the provision of such a service.
- **'Public Transport Ticketing Body'** means the State body established for the purposes of the State Owned Enterprises Act 1992 by Order in Council made on 17 June 2003 and published in Special Government Gazette S119 on 17 June 2003.
- **"Public Transport Victoria"** or **'PTV'** means the Public Transport Development Authority established under section 79A of the **Transport Integration Act 2010**.
- 'regional bus ticket' means a ticket specified in Chapter 11.
- **'regional bus zone'** means the bus routes, or parts of bus routes, depicted as being in a zone with a zone number between 3 and 13 inclusive on a map under the heading 'myki on the regional town bus network' in Chapter 9.
- **'responsible person'**, in relation to a child travelling on a passenger service, means a person travelling with, and responsible for supervising, that child during the relevant journey.
- '**retail agent**' means a person (other than an operator) engaged as an agent of PTV in relation to the sale of myki Smartcards and loading myki Money or myki Pass onto myki Smartcards.
- 'Secretary' means the Secretary to the Department of Transport.
- 'smartcard' has the same meaning as section 208 of the **Transport (Compliance and Miscellaneous)**Act 1983.

The relevant text of section 208 reads:

- 'smartcard' means a plastic card or other thing that:
  - (a) contains an imbedded computer microchip capable of receiving, storing, processing and transferring information; and
  - (b) may lawfully be used for the purpose of obtaining or proving an entitlement to use a public transport service.
- **'staffed railway station'** means a railway station during the time when that railway station is open for business and has staff in the ticket office to provide service to customers.
- **'stopover'** means any break of journey where a customer has voluntarily elected to change services and delay the completion of his or her journey. It does not include situations where customers have to transfer to next available service, or scheduled breaks in individual services.
- **'suitable container'**, in Chapter 15, means a closed container that is designed specifically for the carriage of pets and is suitable for the pet being carried in the particular case.

**'ticket'** has the same meaning as in regulation 5 of the Transport (Compliance and Miscellaneous) (Ticketing) Regulations 2017.

The relevant text of Regulation 5 reads:

- 'ticket' means a ticket, pass, card (including a debit or credit card), permit, authority, device, software application, symbol or other thing issued, or which may be used, for the purpose of authorising travel in a passenger vehicle or entry to a compulsory ticket area.

**'ticket barrier'** has the same meaning as in regulation 5 of the Transport (Compliance and Miscellaneous) (Ticketing) Regulations 2017.

The relevant text of Regulation 5 reads:

 'ticket barrier' means a barrier that is intended to be used to regulate access to or egress from a part of a railway station that is a compulsory ticket area.

'ticket number' means a unique 15-digit numerical identifier for a myki.

**'touch on'** means to place a myki on or near a myki reader so as to enable information to be transferred between the myki and the myki reader and, as required, processed so that:

- (a) the following are recorded on both the myki and the myki reader:
  - (i) the time when and the place where the myki is so placed; and
  - (ii) if the myki reader is situated on a bus or a tram, the bus route or tram route and the vehicle concerned; and
  - (iii) that:
    - (A) there is on the myki a minimum myki Money balance of at least \$0.00; or
    - (B) the time when and the place where the myki is so placed are consistent with a journey in a passenger vehicle or an entry to a compulsory ticket area that is authorised by a myki Pass or free travel pass loaded on the myki and that there is on the myki a minimum myki Money balance of at least \$0.00; or
- (b) if the myki reader is situated on a bus or a tram and the myki reader is, because of a defect in or failure of other equipment on the bus or tram, unable to record the place where the myki is so placed or the bus route or tram route concerned, the following is recorded on both the myki and the myki reader:
  - (i) the time when the myki is so placed; and
  - (ii) that there is on the myki:
    - (A) a minimum myki Money balance of \$0.00; or
    - (B) a myki Pass or a free travel pass that is able to authorise a journey in the bus or tram and a minimum myki Money balance of at least \$0.00.

**'touch off'** means to place a myki on or near a myki reader so as to enable information to be transferred between the myki and the myki reader and, as required, processed so that:

- (a) the following are recorded on both the myki and the myki reader:
  - (i) the time when and the place where the myki is so placed; and
  - (ii) if the myki reader is situated on a bus or a tram, the bus route or tram route and the vehicle concerned; and
  - (iii) if payment for the journey in a passenger vehicle, or part of that journey, or for the entry to a compulsory ticket area, indicated by the time and place has been, or is to be, made by myki Money:
    - (A) confirmation that such payment has been previously made; or
    - (B) a modification of the myki Money balance recorded on the myki to reflect the making of such a payment or to create a negative balance; and

- (iv) if the journey in a passenger vehicle, or part of that journey, or the entry to a compulsory ticket area, indicated by the time and place, is consistent with a journey in a passenger vehicle or an entry to a compulsory ticket area that is authorised by a myki Pass or free travel pass loaded on the myki, that fact; or
- (b) if the myki reader is situated on a bus or a tram and the myki reader is, because of a defect in or failure of other equipment on the bus or tram, unable to record the place where the myki is so placed or the bus route or tram route concerned, the following is recorded on both the myki and the myki reader:
  - (i) the time when the myki is so placed; and
  - (ii) if payment for the journey in a passenger vehicle, or part of that journey, or for the entry to a compulsory ticket area, indicated by the time has been, or is to be, made by myki Money:
    - (A) confirmation that such payment has been previously made; or
    - (B) a modification of the myki Money balance recorded on the myki to reflect the making of such a payment or to create a negative balance; and
  - (iii) if the journey in a passenger vehicle, or part of that journey, or the entry to a compulsory ticket area, indicated by the time, is consistent with a journey in a passenger vehicle or an entry to a compulsory ticket area that is authorised by a myki Pass or free travel pass loaded on the myki, that fact.

**'train'** has the same meaning as in Regulation 5 of the Transport (Compliance and Miscellaneous) (Ticketing) Regulations 2017.

The relevant text of Regulation 5 reads:

- 'train' includes a single carriage (whether powered or not) which does not form part of a set or series of carriages.
- **'tram stop'** means a part of a tramway designated by means of a sign where a tram stops for people to board and leave the tram.
- **'Victorian resident'** means a person who lives at a Victorian address and is an Australian citizen or permanent resident of Australia.
- **'V/Line'** means V/Line Corporation, the body corporate established as V/Line Passenger Corporation under section 14 of the **Rail Corporations Act 1996** and continued as V/Line Corporation under section 128 of the **Transport Integration Act 2010**, a passenger transport company under the **Transport (Compliance and Miscellaneous) Act 1983** or any passenger transport company under the **Transport (Compliance and Miscellaneous) Act 1983** that has entered into a contract with the Secretary or PTV for the provision of services carrying passengers by train and which operates predominantly country services under that contract.
- 'V/Line myki agent' means the place of business of a retail agent in regional Victoria (i.e. outside metropolitan Melbourne) equipped to sell and top up myki Smartcard, and make seat reservations on V/Line services.
- **'V/Line commuter train service'** means a train service provided by V/Line operating on railway lines depicted as a myki zone on the Regional train myki zones map in Chapter 9.
- **'V/Line commuter train zone'** means all railway stations specified on the Regional train myki zones map in Chapter 9 that have the same zone number between 3 and 13 inclusive printed beside the name of the railway station.
- **'V/Line parallel coach service'** means a scheduled V/Line coach service (not being a replacement service) that is intended to replicate a scheduled V/Line train service and that stops at all of the railway stations along the route of that V/Line train service.
- **'V/Line ticket'** means a ticket specified in Chapter 10 and a ticket specified in Chapter 12 under the heading 'V/Line services'.

#### 'zone' means:

- (a) Zone 1; and
- (b) Zone 2; and
- (c) an outer urban bus zone; and
- (d) a regional bus zone; and
- (e) a V/Line commuter train zone.

#### 'Zone 1' means:

- (a) for train services, all railway stations specified on the Melbourne Train Network map in Chapter 9 that have the zone number 1 printed beside the name of the railway station; and
- (b) for tram services, all of the tramways depicted on the Melbourne Tram Network map in Chapter 9; and
- (c) for bus services, the bus routes, or parts of bus routes:
  - (i) specified as being in Zone 1 in the paragraphs and tables under the headings 'Melbourne bus zones', 'Metropolitan bus routes extending outside the Melbourne metropolitan area', 'Other bus routes' and 'Night Bus network routes' in Chapter 9; or
  - (ii) depicted as being in Zone 1 on a map under the heading 'myki on the regional town bus network' in Chapter 9; and
- (d) for V/Line parallel coach services and Night Coach network services, all railway stations specified on the Regional train myki zones map in Chapter 9 that have the zone number 1 printed beside the name of the railway station.

#### 'Zone 2' means:

- (a) for train services:
  - (i) all railway stations specified on the Melbourne Train Network map in Chapter 9 that have the zone number 2 printed beside the name of the railway station; and
  - (ii) all railway stations specified on the Regional train myki zones map in Chapter 9 that have the zone number 2 printed beside the name of the railway station; and
- (b) for tram services, the parts of the following tramways depicted on the Melbourne Tram Network map in Chapter 9
  - Route 75 to Vermont South Camberwell Road south-east of Bourke Road (Camberwell Junction) and Burwood Highway to the end of the route;
  - Route 86 to Bundoora Plenty Road north-east of Tyler Street, Preston, to the end of the route:
  - Route 109 to Box Hill Whitehorse Road east of Balwyn Road, Balwyn, to the end of the route; and
- (c) for bus services, the bus routes, or parts of bus routes:
  - (i) specified as being in Zone 2 in the paragraphs and tables under the headings 'Melbourne bus zones', 'Metropolitan bus routes extending outside the Melbourne metropolitan area', 'Other bus routes' and 'Night Bus network routes' in Chapter 9; or
  - (ii) depicted as being in Zone 2 on a map under the heading 'myki on the regional town bus network' in Chapter 9; and
- (d) for V/Line parallel coach services and Night Coach network services, all railway stations specified on the Regional train myki zones map in Chapter 9 that have the zone number 2 printed beside the name of the railway station.

#### **Tramways**

For the purposes of this manual, the fact that a tramway is not laid entirely in public streets or roads does not prevent a vehicle running on that tramway from being characterised as a tram.

## Part of a journey

If, in accordance with a provision of this manual, a ticket can be used, and is being used, for part only of a journey, all references to a journey (other than in that provision) or a trip in relation to that use of the ticket are to be taken to be references to that part of the journey.

#### Effect of valid ticket

For the purposes of this manual:

- (a) if a ticket is valid for a person's journey, the ticket authorises that journey; and
- (b) if a ticket is valid for a person's entry to a compulsory ticket area, the ticket authorises that entry to the compulsory ticket area.

## Purchasing or buying a myki

In this manual, any reference to purchasing or buying a myki is a reference to purchasing or buying the right to use the myki for the purposes specified in the manual. At all times myki Smartcards remain the property of PTV (see Chapters 2 and 17).

## Topping up or loading myki Money or myki Pass

In this manual, in respect of myki Money, the process of paying money to PTV and having the amount paid recorded as a value on the myki is referred to as 'topping up' or 'loading' myki Money.

In respect of myki Passes, the process of paying money to PTV and having the product purchased recorded on the myki is referred to as 'topping up' or 'loading' a myki Pass.

In this manual, the above processes are also referred to as 'top up', 'topped up', 'load' and 'loaded'.

## Public transport day

For the purposes of this manual, in any condition specifying the period of an entitlement to travel in a passenger vehicle or to enter a compulsory ticket area:

- (a) a reference to a day means the period commencing at 3 am and ending at the following 3 am; and
- (b) a reference to a particular day means the period commencing at 3 am on that day and ending at 3 am on the following day.

#### Travelling within a zone or zones

For the purposes of this manual, to 'travel in a zone' or 'travel within a zone':

- (a) in relation to Zone 1 or Zone 2, means to travel in a passenger vehicle along a tramway depicted, or a bus route or part of a bus route specified or from, to or past a railway station specified as being in, respectively, Zone 1 or Zone 2 and includes any entry to a compulsory ticket area in the relevant zone; or
- (b) in relation to an outer urban bus zone or a regional bus zone, means to travel in a bus along a bus route, or part of a bus route, specified or depicted as being in that zone; or
- (c) in relation to a V/Line commuter train zone, means to undertake a journey in a V/Line train from, to or through a train station that is part of such a zone and includes any entry to a compulsory ticket area associated with that journey'; and
- (d) in relation to a V/Line commuter train zone, also includes an entry to a compulsory ticket area in such a zone, other than an entry to a compulsory ticket area referred to in subparagraph (c); and
- (e) in relation to a V/Line commuter train zone, also means to undertake a journey in a V/Line parallel coach service, or a Night Coach network service, from, to or past a railway station that is part of such a zone.

For the purposes of this manual, the number of V/Line commuter train zones in which a customer travels is deemed to be the number derived by subtracting the zone number of the lowest numbered train station that forms part of the relevant journey from the zone number of the highest numbered train station that forms part of the journey and adding one.

## Zone overlaps

For the purposes of this manual, a zone overlap is where the same part of a railway line, tramway or bus route, or a location, is depicted or specified as being in two consecutively numbered zones, or in the case of Lara, three consecutive zones.

For the purposes of a customer's travel, which zone applies depends on whether the customer is travelling to, or from, or entirely within, the zone overlap.

If the customer has travelled to the zone overlap from, or is travelling from the zone overlap to, the lower numbered zone or zones with a lower number than that zone, the lower numbered zone applies.

If the customer has travelled to the zone overlap from, or is travelling from the zone overlap to, the higher numbered zone or zones with a higher number than that zone, the higher numbered zone applies.

If the customer is travelling entirely within a zone overlap the customer must have a ticket that is valid for at least one of the zones.

## References to chapters

For the avoidance of doubt, for the purposes of this manual, a reference in a condition contained in this manual to a chapter with a number is a reference to the chapter of this manual designated by that number regardless of whether the number in the reference or the number in the relevant chapter heading is expressed in words or figures.

## 2019 Public holidays

For the purposes of this manual a reference to public holidays refers to the following days:

Tuesday	1 January	New Year's Day
Monday	28 January	Australia Day (in lieu of Saturday 26)
Monday	11 March	Labour Day
Friday	19 April	Good Friday
Saturday	20 April	the Saturday before Easter Sunday
Sunday	21 April	Easter Sunday
Monday	22 April	Easter Monday
Thursday	25 April	ANZAC Day
Monday	10 June	Queen's Birthday
Friday	27 September	Friday before the AFL Grand Final
Tuesday	5 November	Melbourne Cup Day (metropolitan only)
Wednesday	25 December	Christmas Day
Thursday	26 December	Boxing Day

#### INTERPRETATION

In the conditions contained in this manual, unless the context otherwise requires:

- (a) words importing the singular include the plural and vice versa;
- (b) words importing a gender include any gender;
- (c) an expression importing a natural person includes any company, partnership, trust, joint venture, association, corporation or other body corporate and any governmental agency;
- (d) a reference to a chapter is to a chapter of this manual;
- (e) a reference to any statute, regulation, proclamation, order in council, ordinance, by-law or rule, includes all statutes, regulations, proclamations, orders in council, ordinances, by-laws or rules varying, consolidating, re-enacting, extending or replacing them and a reference to a statute includes all regulations, proclamations, orders in council, ordinances, by-laws or rules issued under that statute;
- (f) a reference to a document or a provision of a document includes an amendment or supplement to, or replacement or novation of, that document or that provision of that document;
- (g) a reference to a person includes that person's executors, administrators, successors, substitutes (including, without limitation, persons taking by novation) and permitted assignees; and
- (h) a reference to an operator includes an operator's officers, employees, contractors, agents or other representatives.

#### **CONTACT INFORMATION**

## **Public Transport Victoria (PTV)**

Customer feedback 1800 800 007

Level crossing failures:

Metro 1800 001 050

V/Line 1800 013 007

TTY (03) 9619 2727

Website ptv.vic.gov.au

Address

Public Transport Victoria

**Customer Relations** 

PO Box 4724

Melbourne, Victoria 3001

## **PTV Hubs**

Southern Cross Station, Spencer Street

750 Collins Street, Docklands (03) 9027 4930

Marketplace, Bendigo

Westfield, Geelong

#### Metro

Customer feedback 1800 800 007

Website metrotrains.com.au

Lost property (Mon – Fri, 8 am – 5 pm) (03) 9610 7512

#### **Yarra Trams**

Customer feedback 1800 800 007

Website yarratrams.com.au

## V/Line

Customer information 1800 800 007

Website vline.com.au

Lost Property (6 am - 10 pm) (03) 9619 2588

## **Public Transport Ombudsman**

Telephone 1800 466 865

TTY contact National Relay Service and quote 1800 466 865

Website ptovic.com.au

## **Public Transport Infringement enquiries**

Department of Transport

Infringement Administration 1300 135 066

Telephone payments 1300 303 505

Lost fines 1300 135 066

#### myki mailbox

myki mailbox

PO Box 4318

Melbourne, Victoria 3001

## **bluestar** \*\* PRINT

The *Victoria Government Gazette* is published by Blue Star Print with the authority of the Government Printer for the State of Victoria

© State of Victoria 2019

This publication is copyright. No part may be reproduced by any process except in accordance with the provisions of the Copyright Act.

Address all enquiries to the Government Printer for the State of Victoria Level 2, 1 Macarthur Street Melbourne 3002 Victoria Australia

now to Order				
	Retail & Mail Sales	Victoria Government Gazette Ground Floor, Building 8, 658 Church Street, Richmond 3121 DX 106 Melbourne		
<b>(</b> )	Telephone	(03) 8523 4601		
FAX	Fax	(03) 9600 0478		
	email	gazette@bluestargroup.com.au		